



## Mississippi Department of Education and

## **Mississippi Community College Board**

### present



Mississippi's Strengthening Career and Technical Education for the 21<sup>st</sup> Century Act (Perkins V)

> Mississippi State Four-Year Plan July 2020 – June 2024

to satisfy the requirements of

The U. S. Department of Education Office of Career, Technical, and Adult Education

## Table of Contents

| I: COVER PAGE   | 3  |
|---|----|
| II: NARRATIVE DESCRIPTIONS                                  | 5  |
| III: ASSURANCES, CERTIFICATIONS, AND OTHER FORMS            | 39 |
| IV: BUDGET  | 41 |
| V: STATE-DETERMINED PERFORMANCE LEVELS (SDPL)               | 44 |
| Appendix A: Listing of Secondary and Postsecondary Programs | 48 |
| Appendix B: Tables of Fiscal Responsibility                 | 54 |
| Appendix C: Local Application Template                      | 63 |
| Appendix D: Regional Needs Assessment Template              | 84 |
| Appendix E: Size, Scope, and Quality Definitions            | 98 |

- A. State Name: <u>Mississippi</u>
- B. Eligible Agency (State Board) Submitting Plan on Behalf of State: <u>Mississippi Board of</u> Education
- C. Person at, or officially designated by, the eligible agency, identified in Item B above, who is responsible for answering questions regarding this plan. This is also the person designated as the "authorized representative" for the agency.
  - 1. Name: Wendy Clemons
  - Official Position Title: <u>Executive Director</u>, Office of Secondary and Career and <u>Technical Education</u>
  - 3. Agency: Mississippi Department of Education
  - 4. Telephone: (601) 359-3461 5. Email: wclemons@mdek12.org
- D. Individual serving as the state director for career and technical education:

 $\Box$  Check here if this individual is the same person identified in Item C above and then proceed to Item E below.

- 1. Name: Aimee Brown, PhD
- 2. Official Position Title: <u>Director, Career and Technical Education</u>
- 3. Agency: Mississippi Department of Education
- 4. Telephone: (601) 359-3974 5. Email: <u>acbrown@mdek12.org</u>
- E. Type of Perkins V State Plan Submission FY 2019 (check one):
- F. Type of Perkins V State Plan Submission Subsequent Years (check one):
  - □ State Plan (FY 2020-23)
  - □ State Plan Revisions, FY 2020
  - □ State Plan Revisions, FY 2021
  - X State Plan Revisions, FY 2022
  - □ State Plan Revisions, FY 2023

#### Date Governor was sent State Plan for signature:

- G. Special Features of State Plan Submission (*check one*):
  - □ WIOA Combined State Plan *Secondary and Postsecondary*
  - □ WIOA Combined State Plan *Postsecondary Only*
- H. Governor's Joint Approval of the Perkins V State Plan (*fill in text box and then check one box below*):
  - ☐ The Governor has provided a letter that he or she is jointly approving the state plan for submission to the department.
  - The Governor has not provided a letter that he or she is jointly approving the state plan for submission to the department.
- I. By signing this document, the eligible entity, through its authorized representative, agrees:
  - 1. To the assurances, certifications, and other forms enclosed in its state plan submission; and
  - 2. That, to the best of my knowledge and belief, all information and data included in this state plan submission are true and correct.

| Authorized Representative Identified in Item C<br>Above (Printed Name) | Telephone:     |
|--|----------------|
| Wendy Clemons  | (601) 359-3461 |
| Signature of Authorized Representative                                 | Date:          |

### **II: NARRATIVE DESCRIPTIONS**

#### PLAN DEVELOPMENT AND CONSULTATION

The Mississippi Department of Education (MDE) facilitated eight public meetings to gather input for Mississippi's plan to meet the requirements of Perkins V. The series of meetings were called the "Mississippi Succeeds Listening Tour." To ensure broad stakeholder input, evening sessions were held in locations throughout the state: Hattiesburg, Biloxi, Tupelo, Hernando, Pearl, Greenwood, McComb, and Columbus. For stakeholders unable to attend one of the tour stops, an online survey was provided for comments, and the MDE created an online presence to house Perkins V information located at <u>mdek12.org/SSE/PerkinsV</u>.

The sessions consisted of an overview of Mississippi's goals, priorities and achievements in public education, and small group discussions on topics related to stakeholder collaboration, career preparedness, and workforce development. Participants included parents, teachers, school district staff and administrators, college and university faculty and staff, members of educational associations and advocacy groups, business leaders, school board members, and public officials. Attendees had the opportunity to voice their ideas about how state and local school districts, business and industry, and community colleges can work to ensure student success, a prepared and skilled workforce, and strong community relationships across all partners.

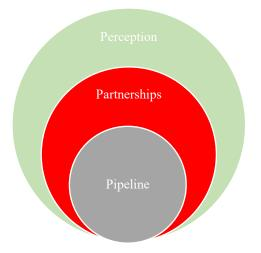
Additionally, beginning December 2018, the MDE, in partnership with the Mississippi Community College Board (MCCB) and with support from the Mississippi State University Research and Curriculum Unit (RCU), hosted a series of advisory group meetings. These meetings pertained to the newly reauthorized Strengthening Career and Technical Education for the 21st Century Act (Perkins V) to advance learner access to and success through high-quality Career Technical Education (CTE) programs and programs of study. This task force met several times to examine the size, scope, and quality, select program indicators, address needs assessment and plan information, and provide input on the direction that the MDE and the MCCB should proceed.

The goals of the task force were to:

- gain an understanding of the current landscape of CTE in our state;
- gain an understanding of the requirements of the Perkins V legislation;
- engage with peers across our state to share practices and brainstorm strategies around data and accountability, programs of study, and advancing equity in CTE;
- coordinate and develop a shared vision;
- ensure alignment of Perkins V with the Workforce Innovation and Opportunity Act (WIOA) and Every Student Succeeds Act (ESSA);
- review outcomes of the Perkins V transition plan;
- share results of stakeholder meetings and surveys to finalize the Perkins V State Plan;
- leave with the knowledge necessary to begin considering data driven strategies; and

• create awareness of the timeline and process for developing a new Perkins V State Plan that advances our statewide vision for CTE.

In addition to the topics above, the task force addressed the continued negative perception that CTE has faced over the years. The goal of the task force was to identify ways to remove negative stigmas and redirect impressions and attitudes toward the vital role CTE plays in today's workforce. Figure 1 highlights this aim, as well as the areas discussed.



**Perception:** Change the current perception related to CTE.

**Partnerships:** Build upon existing collaboration and create new partnerships to ensure educational offerings and curriculum are industry driven.

**Pipeline:** Create a viable pipeline of qualified workers

Figure 1

#### **PROGRAM ADMINISTRATION AND IMPLEMENTATION**

#### State's Vision for Education and Workforce Development

As required by Section 122(d)(1) and Section 122(d)(2) of Perkins V, the State of Mississippi's vision for education and workforce development is to ensure students graduate high school prepared for postsecondary studies and success in the workforce. The Mississippi Board of Education (MBE) established a vision, mission, and goals as a part of the MBE Strategic Plan.

#### **MBE** Vision, Mission, and Goals

**Vision:** To create a world-class educational system that gives students the knowledge and skills to be successful in college and the workforce, and to flourish as parents and citizens

**Mission:** To provide leadership through the development of policy and accountability systems so that all students are prepared to compete in the global community

#### **Goals:**





The vision, mission, and goals of the MBE were developed to impact all students in all grades. This also applies to our CTE students in grades 7-12. Strategic plan goal two (Figure 2) specifically addresses this impact area.

#### MCCB Vision, Mission, and Core Values

**Vision:** The MCCB shall foster an environment of excellence to promote world-class education and job training for a more prosperous Mississippi.

**Mission:** The mission of the MCCB is to advance the community college system through coordination, support, leadership, and advocacy.

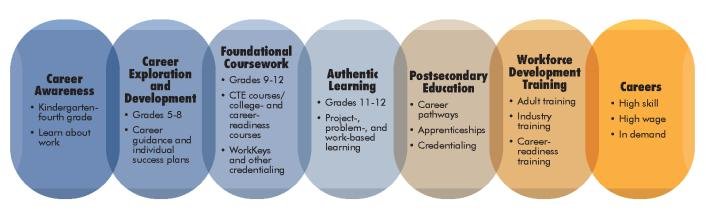
**Postsecondary Career Technical Objective:** To develop and implement a comprehensive strategy that will maximize career-technical education and training to drive student success, credentialing, and economic development.

#### **Core Values**

- **Professionalism** is a pledge of honesty, courtesy, and responsibility in interactions with customers and associates. This reflects an attitude of individual and collective excellence.
- **Integrity** entails an organizational commitment to moral and ethical principles that demand honesty, respect, compassion, and transparency. This is evident when open communication, ethical decision making, and humility are encouraged, expected, and demonstrated consistently.

- **Partnerships** amplify the value of teamwork and collective networking for the mutual benefit of all constituents.
- **Innovation** represents transformative and creative thinking that leads to continuous growth and improvement.
- **Diversity** embraces acceptance, inclusion, and respect. This is about understanding each other and ourselves and moving beyond simple intolerance to embracing and celebrating the richness each individual contributes to the organization's culture.

The following graphic (Figure 3) shows the pipeline that the MDE and the MCCB established to effectively meet **Section 122(d)(3) of Perkins V** to bolster students along a path toward careers.





Efforts established in this plan will encourage and improve collaboration and maximize funding sources from Perkins V, the Workforce Innovation and Opportunity Act (29 U.S.C. 3102), and other federal, state, and local sources.

## Implementing Career and Technical Education Programs and Programs of Study

As required by Section 122(d)(4)(A) of Perkins V, CTE programs of study may be adopted by local educational agencies and postsecondary institutions to be offered as an option to students (and their parents as appropriate) when planning for and completing future coursework for career and technical content areas that do the following:

- Incorporate secondary and postsecondary education elements. Effective linkages between secondary and postsecondary education will be accomplished by:
  - establishing baseline occupational competencies in secondary statewide curriculum frameworks that directly relate to postsecondary occupational program areas to

assist all students in making a smooth transition from one level to another without experiencing delays, duplication of coursework, or loss of credit;

- providing statewide curricula that is streamlined for career pathways under the national career clusters model that includes nationally recognized occupational standards and certification requirements where available (nationally recognized industry certifications could be considered as endpoints);
- enhancing articulation agreements with universities for the seamless transfer of technical credit for postsecondary students into baccalaureate programs;
- establishing committees of secondary and postsecondary educators to develop articulation agreements between secondary and postsecondary career and technical education programs;
- enhancing the postsecondary curriculum process to allow for the alignment of articulated credit for national certifications where applicable;
- having a program of study that leads to industry, community college, and university stackable credentials;
- planning to revise and strengthen articulating secondary and postsecondary curricula to promote a smooth transition for students to become prepared for jobs in highskill, high-wage, or in-demand occupations (these articulations are based on agreements between the local district and community college where applicable);
- providing opportunities for secondary students to engage in career exploration at the local postsecondary facilities that encourage and support college-level academic expectations, articulation, and program recruitment;
- providing flexibility in substituting required courses, options for credit recovery, dual credit options, and reducing the hours required for career program coursework at the secondary level;
- facilitating dual credit opportunities in compliance with memorandums of understanding (MOUs) at the local school districts;
- providing opportunities for dual credit and dual enrollment for postsecondary career pathways (these opportunities are based on agreements between the local district and community college where applicable);
- establishing committees of secondary and postsecondary educators to develop articulation agreements between secondary and postsecondary career and technical education programs;
- linking statewide career clusters and pathways with plans of study linking Grades 7 through 16;
- increasing academic rigor in CTE curricula through the utilization of mathematics, reading, writing, science, and oral communication;
- utilizing the most program-specific technology (equipment and software) in all CTE classes and providing training for teachers; and
- developing and partnering with various state, county, and local organizations to provide successful, ongoing college and career events that include opportunities for students to develop strong relationships with college students, instructor/professors, and individuals from business and industry.
- Financial resources will be used to:
  - fund teams of teachers and industry specialists to develop and update curriculum frameworks, including the identification of baseline competencies in secondary

programs that directly relate to industry and postsecondary programs;

- develop plans to include coherent and rigorous content aligned with challenging academic standards and relevant career and technical content in a coordinated, nonduplicative progression of courses that align secondary and postsecondary education to prepare students adequately to succeed in postsecondary education or career opportunities;
- coordinate efforts between the MDE and the MCCB to have a continuous alignment of curriculum, where applicable, for streamlining a student's career pathway; and
- offer career pathways and programs of study at the secondary level that allow districts to choose from career pathways organized into career clusters based upon the comprehensive regional needs assessment for their workforce development area. At the postsecondary level, students currently choose from 141 programs of study. At both levels, students participate in real-world, relevant, hands-on learning that leads to industry certification when applicable. See Appendix A for a complete listing of secondary and postsecondary programs.
- Postsecondary institutions may use funds to support the following CTE areas:
  - National certifications/assessments
    - o Recruits business and industry to Mississippi
    - Adds structure to programs to validate skilled training
  - Special populations
    - Increases the number of groups included for services
    - Strengthens the services provided to special population students (i.e., outreach to identify students in need, recruitment, tutoring, career planning and preparation, removing barriers for students' enrollment and persistence, necessary skills, LEP staff providing services to a more diverse student body)
  - o Professional development

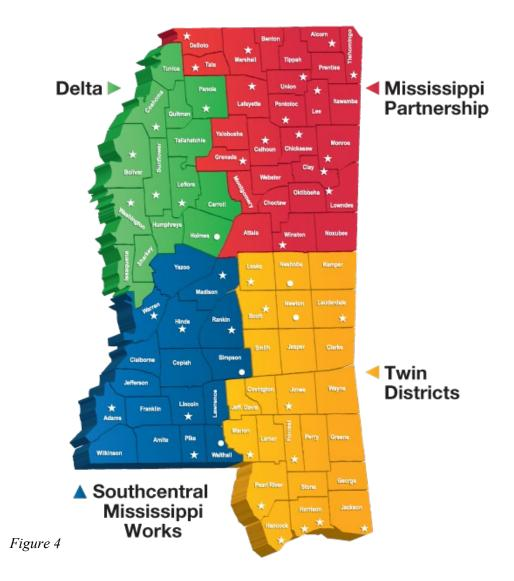
0

- Provides training for new administrators at the postsecondary level
- Provides sustained training that will increase instructor knowledge and allow them to maintain relevant technical skills and expertise
- Provides training for postsecondary CTE employees on best practices
- Work-based learning, internships, and apprenticeships
  - o Creates a simulated work experience environment when necessary
  - Helps support internship/apprenticeship opportunities for students
  - Enhances the technology used to provide virtual training
  - Provides opportunities for partnering with Grades K-12 institutions for simulated work experience
  - Awards paid internship opportunities
  - Supplements industry internship opportunities
  - Promotes business/industry relationships to gain internship and apprenticeship opportunities
- Implementation of new programs
  - o In-demand, high skill, high wage programs that meet industry needs
  - STEM-focused programs

- Program completion
  - CTE counseling
  - Advising toward graduation
  - Dual or concurrent enrollment opportunities
- o Non-traditional students
  - o Recruitment of non-traditional students
  - o Retention and completion efforts for non-traditional students
  - o Incentives/grants/scholarships for completion/attainment of certifications
- Career guidance and counseling improvement
  - Recruitment for CTE programs (program offerings and career awareness)
  - Materials for the promotion of programs
  - Technology/software for counseling and career planning
  - Retention initiatives and services
- Industry partnerships
  - o Strengthen industry sector relationships
  - o Increase opportunities for internships/apprenticeships

The process and criteria to be used for approving locally developed programs of study or career pathways, including how such programs address state workforce development and education needs and the criteria to assess the extent to which the local application under section 132 will -- (i.) promote continuous improvement in academic achievement and technical skill attainment; (ii.) Expand access to career and technical education for special populations; (iii.) Support the inclusion of employability skills in programs of study and career pathways. (Section 122(d)(4)(B) of Perkins V)

Local school districts along with community colleges and business and industry representatives will convene a regional needs assessment in one of the four workforce development districts in Mississippi (Figure 4). Local school districts and community colleges will attend one of these four meetings that aligns with their geographic development district. CTE administrators will conduct the biannual needs assessment to determine program needs for the workforce development districts. The needs assessment will utilize data from workforce projects, student interest surveys, and local business and industry needs, as well as parental and district input.



The districts will evaluate local offerings based on the regional needs assessment meetings. Data and findings will be uploaded into the Local Plan Application (LPA), justifying why programs are selected, retained, or discontinued within the district. Districts may select from available approved MBE curricula to meet the needs identified in the regional needs assessment.

However, should the district demonstrate adequately the need for a new program, a petition to create a pilot program for the undeveloped area shall be submitted to the MDE Office of Career and Technical Education. If the petition is deemed worthwhile in providing for local needs, the district will work with the MDE to begin program development, curriculum creation, equipment lists, and instructional practices necessary to implement the program.

The district is responsible for providing a plan of implementation to the MDE describing the following:

- 1. Name of the course
- 2. How the course will be offered
- 3. When the course will be offered
- 4. Where the course will be offered
- 5. How the course will be sustained long term
- 6. Assessment of local and regional workforce needs
- 7. Letters of support from both local and regional workforces
- 8. The instructor to be used and credentials
- 9. How local funds will support the initial startup of the program (i.e., equipment and teacher budget)
- 10. Any other information the MDE deems necessary before approving the new program

Should districts find that an existing program requires updating or adjusting due to new industry or current industry changes, districts will petition the MDE to make changes to the curriculum. These changes must align with MDE and MBE policy and the established revision process, and the changes must maintain the integrity of the original curriculum's intent. Industry support, student data, and adequate labor market data will determine MDE approval.

Community colleges seeking to add new programs submit a New Program Application to the director of career and technical education at the MCCB. The process to receive application approval is as follows:

- Colleges collect, compile, and document employment needs data, including state and district employment and wage projections (i.e., average annual salary projections and 10-year employment projections).
- Collect, compile, and document Student Interest Data.
- Obtain advisory committee recommendations.
- Obtain a professional association endorsement (if needed).
- Develop an estimated budget for revenue and expenses.
- Develop the curriculum following the 30/45/60-hour course sequencing format (where applicable).
- i) Districts will be encouraged to promote continuous improvement in academic achievement and technical skill attainment. Performance indicators are used to evaluate secondary, postsecondary, and programs in correctional institutions. Career programs must meet or exceed each state performance indicator.
  - The core indicators of performance at the *secondary level* include the following:

- 1. The percentage of CTE concentrators who graduate high school, as measured by the four-year adjusted cohort graduation rate (defined in 20 U.S.C. § 7801(25)).
- 2. CTE concentrator proficiency in the challenging state academic standards adopted by the state under 20 U.S.C. § 6311 of the Elementary and Secondary Education Act of 1965, as measured by the academic assessments (English II, Biology I, and Algebra I) described in such act.
- The percentage of CTE concentrators who, in the second quarter after exiting from secondary education, are in postsecondary education or advanced training, military service, or a service program that receives assistance under Title I of the National and Community Service Act of 1990 (42 U.S.C. § 12501, et. seq.); are volunteers as described in the Peace Corps Act (22 U.S.C. § 2504(a)); or are employed.
- 4. The percentage of CTE concentrators in career and technical education programs and programs of study that lead to nontraditional fields.
- 5. The percentage of CTE concentrators earning a recognized postsecondary credential upon graduation.
- 6. The percentage of CTE concentrators having graduated from high school having participated in work-based learning.

## • The core indicators of performance at the *postsecondary* level include the following:

- The percentage of CTE concentrators who, in the second quarter after program completion, remain enrolled in postsecondary education; are in advanced training, military service, or a service program that receives assistance under title I of the National and Community Service Act of 1990 (42 U.S.C. § 12501, et. seq.); are volunteers as described in section of the Peace Corps Act (22 U.S.C. § 2504(a)); or are placed or retained in employment.
- 2. The percentage of CTE concentrators in career and technical education programs and programs of study that lead to nontraditional fields.
- 3. The percentage of CTE concentrators who receive a recognized postsecondary credential during participation in or within one year of program completion.
- The academic and technical skills of students participating in career and technical programs will be continuously improved by:
  - 1. the development and continued revision of statewide curriculum frameworks that incorporate related academic topics in mathematics, science, communication, language arts, and soft skills;
  - 2. the provision of professional development opportunities to instructors related to the integration of academic and occupational skills;
  - 3. the development and dissemination of recommended sequential courses of study that identify academic and CTE courses and programs that contribute to the development of academic and occupational skills in an occupational area or cluster; and
  - 4. the integration of academic and occupational skills in educational institutions using applied learning strategies, project-based learning, and cooperative

teaching activities between academic and career and technical instructors.

- ii.) Student service coordinators in Mississippi are equipped to help provide accountability, assessment strategies, transition services, coordination with other service providers, monitoring access, progress, and success, as well as outreach and recruitment for the students of Mississippi. Mississippi is committed to providing professional development to student service coordinators.
  - At the *secondary level*, student service coordinators support students who may require extra support to be successful in school and beyond. These students include English learners, migrants, immigrant students, students with disabilities, students who are homeless, and students housed in neglected or delinquent facilities. Support is provided to the districts in the areas of monitoring and compliance. Student service coordinators assist districts to ensure that the populations are proficient and showing growth in all assessed areas, graduating high school, and ready for college and career. More information can be located at mdek12.org/OFP/SP.
  - After self-identifying, students with disabilities attending Mississippi's *postsecondary* institutions receive reasonable accommodations. Institutions verify eligibility for accommodations and work with eligible students to develop and coordinate plans to provide those accommodations. Postsecondary institutions are committed to ensuring equal access to quality education for qualified students with disabilities through the provision of reasonable academic accommodations and auxiliary aids which support postsecondary standards and academic integrity. Postsecondary institutions are committed to creating a positive campus environment where students with disabilities are encouraged to pursue careers based on personal interest and ability. Reasonable accommodations are offered in accordance with Section 504 of the Rehabilitation Act of 1973 and the Americans with Disabilities Act (ADA). Annual training is offered to equip staff in providing the latest strategies and techniques for supporting special populations.
- iii.) In accordance with Section 122(d)(4)(B) of Perkins V, during the secondary and postsecondary curriculum writing and revision process, employability skills, as identified by local business and industry, will be addressed and will continue to be emphasized and placed within each curriculum document. This will also become a part of the professional learning opportunities offered by the state. The MBE Strategic Plan Goal 2 aims to equip graduates to be college and career ready. Additionally, secondary students learn these skills in the College and Career Readiness course required for graduation (mdek12.org/ese/College-and-Career-Readiness). Students will discover their interests, talents, and skills to determine their ideal plan for college and career. They will develop the necessary foundational and technical skills, practice good work habits, and demonstrate communication skills required for successful employment. Students will pursue a certificate of career

readiness, which allows employers to quantify the foundational skills needed to perform job tasks successfully and enables workers to demonstrate they have these skills.

Employers have consistently lamented the poor soft skills with which students/employees enter the job market. The MCCB, as part of the WIOA state plan, sought to address the issue by developing a soft skill course—Smart Start. Students discover their interests, talents, and skills to determine their plan for college and career, and they develop the necessary foundational and technical skills, practice good work habits, and demonstrate the communication required for successful employment. The Smart Start course is offered as a stand-alone course, and student learning outcomes are embedded in a work-based learning course. As a result, students will learn career goals, personal finance, effective communication, problemsolving techniques, and team building approaches. Completion of the course will earn students a Mississippi Smart Start Credential.

In order to make information on approved programs of study and career pathways (including career exploration, work-based learning opportunities, early college high schools, and dual or concurrent enrollment program opportunities) and guidance and advisement resources, available to students (and parents, as appropriate), representatives of secondary and postsecondary education, and special populations, and to the extent practicacable, provide that information and those resources in a language students, parents, and educators can understand MDE and MCCB will:

The MDE, the MCCB, and community colleges establish education service partnerships to provide communication services to CTE teachers, administrators, and counselors via listservs, website, email, social media, and print publications. Utilizing this partnership, the MDE will develop a statewide marketing and communication plan for CTE to include career exploration, work-based learning opportunities, early college high schools, and dual or concurrent enrollment program opportunities. This plan will include communication with previously listed targets as well as parents, industry partners, government agencies, and the general public. The plan will focus on reducing negative perceptions around CTE careers, providing CTE job growth data, and communicating the success stories of former CTE students. The MCCB and community colleges will develop a statewide marketing and communication plan for CTE to include billboards and print publications. Examples of information available can be located at <u>mdek12.org/CTE/OCCSS</u>.

## Facilitate collaboration among eligible recipients in the development and coordination of career and technical education programs and programs of study and career pathways that include multiple entry and exit points; (see also Section B.2.a.i.)

According to Miss. Code Ann. § **37-163-1**, the Education Achievement Council was created to help facilitate collaboration among eligible recipients in the development and coordination of career and technical education programs and programs of study and career pathways.

In addition to utilizing the Education Achievement Council, the MCCB and postsecondary institutions align their career pathway options and programs of study with State Workforce Investment Board (SWIB) and WIOA career cluster recommendations for the State of Mississippi. Combining these efforts, the MCCB and the MDE host collaboration meetings twice a year (fall and spring) to encourage secondary, postsecondary, and industry collaboration. Moving forward into Perkins V, the regional needs assessment meetings aligned with the state workforce regions will further bolster collaboration and cross-sector engagement.

The MDE and its supporting partners will lead curriculum writing team meetings to address changes to existing curricular offerings. The meetings will include industry representatives, secondary CTE educators, secondary administrators (when applicable), postsecondary and Institutions of Higher Learning (IHL) representatives (when applicable), and MDE and partner staff. The meetings will ensure that secondary curricula are aligned to both current industry standards and the proper current technology and equipment. When programs are reviewed, labor market data from the Mississippi Department of Employment Security (MDES) is used to determine the need and viability of program offerings. Secondary program offerings will range from middle school exploratory programs to two-year programs available to Grades 9-12. Credits will range from one to four credits, with the completion of four credits in a single program area being considered a completer. CTE completers will leave secondary education with the skills, knowledge, training, and credentials needed to pursue career opportunities, workforce training, or continued education at a postsecondary institution.

The MDE and its supporting partners will also lead curriculum taskforce meetings to address potential new curricular offerings. The meetings will include industry representatives, secondary CTE educators, secondary administrators (when applicable), postsecondary and IHL representatives (when applicable), and MDE and partner staff. The meetings will ensure that the proposed secondary curricula are aligned to both current industry standards and the proper current technology and equipment, as well as meeting the regional workforce needs. When new program applications are reviewed, labor market data from the MDES is used to determine the need and viability of program offerings. Secondary program offerings will range from middle school exploratory programs to two-year programs available to Grades 9-12. Credits will range from one to four credits, with the completion of four credits in a single program area being considered a completer. CTE completers will leave secondary education with the skills, knowledge, training, and credentials needed to pursue career opportunities, workforce training, or continued education at a postsecondary institution.

At the postsecondary level, the MCCB reviews and revises curricula on a four-year cycle. If industry standards change, community colleges can petition the MCCB to review curricula at an earlier date. Additional courses can also be added during the four-year period. Curriculum changes approved outside of the revision cycle will be

incorporated during the next revision. When new program applications are reviewed, labor market data from the MDES is used to determine the need and viability of program offerings.

Use state, regional, or local labor market data to determine alignment of eligible recipients' programs of study to the needs of the state, regional, or local economy, including indemand industry sectors and occupations identified by the state board, and to align career and technical education with such needs, as appropriate; and coordinate with the state board to support the local development of career pathways and articulate processes by which career pathways will be developed by local workforce development boards, as appropriate;

At the secondary level, the MDE reviews and revises curricula on a four-year cycle or earlier if needed. Curriculum changes approved outside of the revision cycle will be incorporated during the next revision. When new program applications are reviewed, labor market data from the MDES is used to determine the need and viability of program offerings.

Secondary districts must provide a program justification for existing programs in the Local Plan Update to the state director of CTE at the MDE. The process to receive application approval is outlined below:

- Districts collect, compile, and document employment needs data, including state and district employment and wage projections (i.e., average annual salary projections and 10-year employment projections).
- Districts collect, compile, and document student interest data.
- Districts obtain advisory committee recommendations.
- Additionally, districts must identify which local businesses, industries, and economic/workforce development groups they are working with, which postsecondary institutions can students attend once they leave the secondary program and provide detailed information as to where students are employed when they leave the secondary program.

Secondary districts seeking to add new programs must submit a New Program Application in the Local Plan Update to the state director of CTE at the MDE. The process to receive application approval is outlined below:

- Districts collect, compile, and document employment needs data, including state and district employment and wage projections (i.e., average annual salary projections and 10-year employment projections).
- Districts collect, compile, and document student interest data.
- Districts obtain advisory committee recommendations.

At the postsecondary level, the MCCB reviews and revises curricula on a four-year cycle. If industry standards change, community colleges can petition the MCCB to review curricula at an earlier date. Additional courses can also be added during the four-year period. Curriculum changes approved outside of the revision cycle will be incorporated during the next revision. When new program applications are reviewed,

labor market data from the MDES is used to determine the need and viability of program offerings.

Community colleges seeking to add new programs submit a New Program Application to the director of career and technical education at the MCCB. The process to receive application approval is outlined below:

- Colleges collect, compile, and document employment needs data, including state and district employment and wage projections (i.e., average annual salary projections and 10-year employment projections).
- Colleges collect, compile, and document student interest data.
- Colleges obtain Advisory Committee recommendations.
- Colleges obtain professional association endorsement (if needed).
- Colleges develop the curriculum following the 15/30/45/60 course sequencing format (where applicable).

## Ensure equal access to approved career and technical education programs of study and activities assisted under this act for special populations;

#### The MDE/secondary districts:

- Describe in the LPA the strategies the Local Education Agency (LEA) has adopted and implemented to ensure "that no individual shall, on the basis of sex, race, color, national origin, handicap, or age be excluded from admission to, participation in, denied the benefits of, or be subjected to unlawful discrimination in any CTE programs, services, or activities operated by the LEA, or supported directly through contractual or other arrangements by the LEA."
- Modify academic requirements as necessary to ensure that the requirements do not discriminate against students on the basis of their status as members of special populations and other groups. Modifications may include substitution of specific courses required for the completion of graduation or degree requirements and adaptation of the manner in which specific courses are conducted.
- Provide for the least restrictive environment as outlined in Section 504 of the Education Amendments of 1973, ADA, and Individuals with Disabilities Act (IDEA).
- Assure that all facilities, services, programs, and activities provided to special populations students shall be comparable to those that the LEA provides to non-special populations students.
- Assure that special populations students shall not be discriminated against in the selection or administration of tests or evaluations to assess student performance in a course or program.
- Provide equal access to membership in CTE student organizations, work-based learning, work study, apprenticeship training, and employment placement where applicable.
- Describe how an eligible recipient will review CTE programs and identify and adopt strategies to overcome barriers that result in lowering rates of access and success in the programs for special populations.

- Describe how an eligible recipient will provide activities to prepare special populations, including single parents and displaced homemakers, for high skill, high wage, and in demand occupations that will lead to self-sufficiency.
- Describe how individuals who are members of special populations will not be discriminated against on the basis of their status as members of special populations.
- Describe how funds will be used to recruit students into CTE programs that lead to nontraditional fields.
- Use the district summary report of disaggregated performance data by race, ethnicity, gender, migrant students, and special populations to identify disparities or gaps in performance.
- Describe how the recipient will use the disaggregated student performance data to evaluate and continuously improve student and program performance.
- Describe how an eligible recipient will provide programs that are designed to enable the special populations to meet the local adjusted levels of performance.

#### **Postsecondary institutions:**

In order to provide opportunities in postsecondary education or entry into high skill, high wage, or in demand occupations in current and emerging occupations, the State of Mississippi will do the following:

- Provide statewide curriculum frameworks for all CTE programs, which incorporate:
  - opportunities to learn nationally recognized occupational standards and obtain nationally recognized certifications (where available);
  - related secondary academic topics in math, science, language arts, and communication;
  - workplace and soft skills related to all aspects of an industry including resource allocation, information retrieval and analysis; and
  - soft skills, employability skills, application of the systems concept, use of technology, development of critical thinking skills, and development of workplace ethics.
- Provide professional development opportunities to CTE instructors and administrators on adapting the statewide curriculum frameworks to meet the needs of local CTE programs.
- Provide professional development opportunities to CTE instructors and administrators on occupational and related area content, including the use of new and emerging technologies and practices in the occupational area.
- Develop and implement new programs of CTE in areas related to new and emerging occupations.
- Research and identify potential work-based learning opportunities, including the ability to use a simulated work experience environment and virtual training when necessary.
- Use work-based learning opportunities to help support internship/apprenticeship opportunities for students.
- Partner with secondary CTE programs to provide simulated work experience.

- Promote business/industry relationships to increase work-based learning opportunities to include apprenticeships and internships.
- Provide opportunities for additional recruiting of nontraditional students, the marketing of programs, and professional development opportunities through the grant application process with the MCCB.
- Provide guidance to administrators, faculty, staff, and community members on civil rights compliance.
- Provide services ensuring diversity in program offerings and marketing, accessibility to programs, and compliance with ADA and Title IX regulations.

# Support effective and meaningful collaboration between secondary schools, postsecondary institutions, and employers to provide students with experience in, and understanding of, all aspects of an industry, which may include work-based learning such as internships, mentorships, simulated work environments, and other hands-on or inquiry-based learning activities; and

Industries are challenged with finding qualified employees, while students are finding it equally challenging to gain valuable work experience to demonstrate technical skills to employers. Mississippi believes that work-based learning opportunities allow the perfect opportunity to combine education with work experience. Pursuant to ESSA and WIOA requirements, the MDE and the MCCB will encourage participation in work-based programs like apprenticeships, paid work experiences, and internships. This work will require partnerships to:

- elevate the state's vision for authentic work-based learning;
- expand the infrastructure and provide incentives for industry to engage educational institutions;
- provide work-based learning opportunities, including the ability to use a simulated work experience environment and virtual training when necessary;
- promote work-based learning opportunities for students;
- partner with secondary CTE programs to provide simulated work experience for students when age restrictions prohibit participation at industry locations; and
- promote business/industry relationships to increase work-based learning opportunities to include apprenticeships and internships.

Strong collaboration between all agencies and industry partners (local, regional, and state) will be used to ensure opportunities for students to pursue various career pathways and work-based learning opportunities.

## Improve outcomes and reduce performance gaps for CTE concentrators, including those who are members of special populations. (Section 122(d)(4)(C) of Perkins V)

The MDE and MCCB will provide opportunities; eligibility requirements for enrollment; specific program offerings; special services; employment opportunities; and placement opportunities in a prepared packaged format to "all students" upon enrollment in a CTE program. Special populations personnel must (1) certify and document that special populations are provided with equal access to recruitment, enrollment, retention, completion, and placement and (2) maintain documentation of services and activities provided to each special populations participant.

Additionally, the district summary reports require districts and colleges to report information based on student population demographics. If state-adjusted levels of performance are not met, those areas must be addressed through the state-approved gap analysis form. CTE programs that do not achieve the state-adjusted level of performance in year one are placed in local improvement. Inability in subsequent years to improve will result in a status of state improvement. Consistently underperforming programs (three consecutive years) can be recommended for closure.

## Describe how the eligible agency, if it chooses to do so, will include the opportunity for secondary school students to participate in dual or concurrent enrollment programs, early college high school, or competency-based education. (Section 122(d)(4)(D) of Perkins V)

There are 15 community and junior colleges in Mississippi. Articulation agreements are now in place now within each community/junior college district that extend to the school districts that reside within the individual community college area. There are dual credit opportunities in place for students to earn college credit in core courses, such as English composition, math, etc. Dual credit courses taught in a secondary setting must be aligned to postsecondary student learning outcomes to facilitate dual credit opportunities in compliance with memorandums of understanding (MOUs).

Students interested in dual credit opportunities must:

- possess a minimum overall high school GPA of 2.0 on a 4.0 scale;
- o be classified as a sophomore, junior, or senior; and
- $\circ~$  obtain an unconditional recommendation from a school administrator/counselor or CTE instructor.

Describe how the eligible agency will involve parents, academic and career and technical education teachers, administrators, faculty, career guidance and academic counselors, local business (including small businesses), labor organizations, and representatives of Indian Tribes and Tribal organizations, as appropriate, in the planning, development, implementation, and evaluation of its career and technical education programs. (Section 122(d)(12) of Perkins V)

The MDE will engage stakeholders on a yearly basis in an advisory role to ensure CTE is aligned with all facets of planning within our state, to include ESSA and WIOA. This will ensure all systems are moving forward together and seamless for students. This step will also create a better opportunity for communication of CTE to all stakeholders. Selected members of the Perkins V taskforce will assume this responsibility once the state plan has been completed. Local districts are required to assemble advisory committees for programs offered twice a year to garner feedback utilizing local business and industry and community leaders. The MDE monitors these advisory committees through state-level consolidated monitoring visits.

In postsecondary education, each career and technical program has an advisory committee composed of business and industry professionals in their respective communities and districts. The goal of these groups is to provide involvement opportunities for a vast group of stakeholders to assist with:

- providing programmatic review;
- providing input to curriculum and instruction;
- providing guidance for new industry requirements;
- assisting with recruitment and job placement;
- assisting with student organizations; and
- providing help with community/public relations.

In addition to these activities, the MCCB develops innovative curricula aligned to industry certifications/national standards, and professional training facilitating seamless educational delivery by community college instructors, business and industry partners, and college administrators focused on preparing skilled workers in the 21st century economy.

## Include a copy of the local application template that the eligible agency will require eligible recipients to submit pursuant to Section 134(b) of Perkins V.

For a copy of the local application, refer to Appendix C of this document.

## Include a copy of the regional needs assessment template that the eligible agency will require eligible recipients to submit pursuant to Section 134(c) of Perkins V.

For a copy of the regional needs assessment, refer to Appendix D of this document.

## Provide the definition for "size, scope, and quality" that the eligible agency will use to make funds available to eligible recipients pursuant to Section 135(B) of Perkins V.

For a copy of the size, scope, and quality, refer to Appendix E of this document.

## Describe its program strategies for special populations, including a description of how individuals who are members of special populations—

#### i. Will be provided with equal access to activities assisted under this act;

Identified special populations students will receive early intervention strategies to provide members of special populations, parents of special populations students, and other groups with the following information on CTE programs: available opportunities, eligibility requirements for enrollment, specific program offerings, special services, employment opportunities, and placement opportunities.

Additionally, the MDE will provide guidance and monitor local districts to ensure adequate documentation is maintained concerning special populations and other

groups' equal access to recruitment, enrollment, retention, completion, and placement and strategies for documenting services provided to each member of special populations and other groups.

Student service coordinators provide instructional, career, collaborative, and supportive assistance to career and technical education students. While they are required to assist all career and technical students, their primary charge is to identify and assess students to determine their qualifications as special populations and any appropriate additional services needed. Student service coordinators will ensure that special populations students are provided equal access to recruitment, enrollment, retention, completion, placement activities, and preparatory and support services for career and technical education programs and nontraditional education and training programs.

## ii. Will not be discriminated against on the basis of status as a member of a special population;

Career and technical education programs receiving Perkins funding must comply with nondiscrimination policies as outlined by the U.S. Office for Civil Rights (OCR) division of the Department of Education. The OCR ensures that educational entities provide equal opportunities for all students to receive an education in the desired program area. The MDE monitors compliance of federal statutes through the Methods of Administration audit. The following federal compliance requirements govern discrimination policy for CTE programs:

#### U.S. Department of Education regulations implementing:

Title VI of the Civil Rights Act of 1964 (Title VI), 34 CFR Part 100 Title IX of the Education Amendments of 1972 (Title IX), 34 CFR Part 106 Section 504 of the Rehabilitation Act of 1973 (Section 504), 34 CFR Part 104 Vocational Education Programs Guidelines for Eliminating Discrimination and Denial of Services on the Basis of Race, Color, National Origin, Sex, and Handicap (Guidelines), 34 CFR Part 100 Appendix B

U.S. Department of Justice regulations implementing: Title II of the Americans with Disabilities Act of 1990 (ADA), 28 CFR Part 35

 Will be provided with programs designed to enable individuals who are members of special populations to meet or exceed state determined levels of performance described in section 113, and prepare special populations for further learning and for high-skill, high-wage, or in-demand industry sectors or occupations;

Special populations students receive the preparatory, supportive, tutorial, and mentoring services required to ensure their success while enrolled in or preparing to enroll in career and technical education and/or nontraditional education and training

programs. The services prepare special populations students for nontraditional education, training, and employment in high skill, high wage, in demand occupations.

#### iv. Will be provided with appropriate accommodations; and

Student services coordinators provide available opportunities, eligibility requirements for enrollment, specific program offerings, special services, employment opportunities, and placement opportunities in a prepared packaged format to "all students" upon enrollment in a CTE program. Special populations students are provided with supplementary services required by law, such as: (a) accommodations and modifications for students with disabilities, (b) supportive and related services, (c) instructional aids and devices, (d) academic assistance, and (e) equal access to nontraditional education and training programs and related services.

The MDE Office of Special Education (OSE) has Procedures (Volumes I, II, III, IV, and V) for State Board Policy Chapter 74, Rule 74.19, *State Policies Regarding Children with Disabilities under the Individuals with Disabilities Education Act Amendments of 2004 (IDEA 2004).* The procedures do not replace the state policies. They represent a collection of resources that can be used by public agencies to implement the requirements of the state policies and IDEA. This information can be accessed at <u>mdek12.org/OSE/PP.</u>

## v. Will be provided instruction and work-based learning opportunities in integrated settings that support competitive, integrated employment. (Section 122(d)(9) of Perkins V)

Utilizing current curricula such as career pathway experiences and other work-based learning options, local education agencies and industries can offer employment opportunities/work-based learning experiences for all students. These could be integrated within the school day based upon the needs of various students. Local districts can offer job shadowing or incorporate online, simulated, or virtual job experiences.

Describe how the eligible agency will support the recruitment and preparation of teachers, including special education teachers, faculty, school principals, administrators, specialized instructional support personnel, and paraprofessionals to provide career and technical education instruction, leadership, and support, including professional development that provides the knowledge and skills needed to work with and improve instruction for special populations. (Section 122(d)(6) of Perkins V)

#### **Secondary**

#### **New Teacher Induction (NTI)**

The NTI program was planned and developed by personnel from the MDE's Office of Career and Technical Education and the Research and Curriculum Unit (RCU) at Mississippi State University (MSU) with leadership and direction from a steering

committee and national research. NTI is an alternate route licensure program for CTE teachers who have recently left the industry sector to become educators in secondary schools. NTI's goal is to induct these new teachers into the profession and guide their development during a special licensing period. Most teachers in this category are given up to three years to accomplish matriculation to a "standard" license. NTI offers a sequence of professional development activities that begin with employment and progress from "most important to know immediately" to activities that meet long-term needs of teachers. The program consists of sequential steps in the process of developing newly hired CTE teachers into fully licensed teachers.

#### **CTE Administrators Academy**

The MDE offers the CTE Administrator endorsement for those who are newly hired CTE administrators. These administrators, who must already hold a valid administrator license, will be given a nonrenewable, provisional three-year license while they complete the requirements for the CTE Administrator add-on endorsement. During the three-year provisional period, the applicant must successfully complete all requirements of the CTE Administrator Academy. The CTE Administrator Academy covers topics such as certification, instructional management, assessment, student organizations, and other relevant items for the administrator as well as pairing the administrator with a mentor. The academy consists of four face-to-face modules held over two-day periods. These sessions include introductory resources and expectations, leading curriculum, instruction and assessment in CTE, using assessment and data to support college and career readiness, and building a culture of accountability.

#### **COOL** for Teachers and Administrators

The Certification of Online Learning (COOL) was created to assist educators in meeting the requirements for licensure. This web-based course is designed to introduce participants to the methodology of online teaching. Categories and topics include a review of the literature, instructional design techniques, online teaching strategies, classroom management procedures, analysis of technology integration in the classroom, contemplative processing, and legal issues in the digital environment. This course's capstone is a final project. The course participant will create a minimum of 10 hours of instruction. This instruction will utilize the different features used in the MDE's Learning Management System (LMS). Activities the participant creates will be on the curriculum the participant currently teaches or will teach or will be related to the capacity the participant works in a school district. A checklist of minimum expectations to be met is provided.

With the expansion of online learning for students, the use of the Canvas software by students, instructors, and directors and the fact that students going into higher education after completing high school will be utilizing Canvas for class assignments and other purposes, we feel it is essential that a new director have a thorough understanding of online learning in general and Canvas specifically. Both the community college system and the IHL use Canvas. Additionally, students in secondary school level Auto Mechanics, Health Sciences, and Agricultural programs

have access to online software programs provided by CTE to expand their learning opportunities.

#### **Special Populations Training and Online Coursework**

The MDE, through a partnership with the RCU at MSU, offers multiple face-to-face and online courses that address unique issues for educators and administrators who serve special populations. Additionally, these courses serve as resources for all teachers as they seek to improve relationships with students and impact their achievement.

#### **Postsecondary**

Recruitment strategies include utilizing notifications in local and regional newspapers, the college's website, social media networks (i.e., Facebook, Twitter, YouTube, etc.), talk radio advertisements and segments, graduates of the program, and job postings. The MCCB listserv is also used as a recruitment tool for potential instructors. Community colleges also use of their local advisory committees to make recommendations for potential instructors. Communication with the MDE will be achieved through Lotus Notes. Communication with universities and colleges will occur through teacher preparation programs in order to find potential teacher candidates. Leveraging the SWIB network alliance and workforce publications will further aid the promotion of potential instructors.

The MCCB and local community colleges will address retention efforts for CTE teachers, faculty, and career guidance and academic counselors that center around compensation and fringe benefit packages that are competitive with the private and secondary education sectors. National certifications at no cost to instructors will also be provided in order to retain highly qualified staff.

Professional development is provided through on- and off-campus workshops and seminars. CTE faculty and student support services coordinators complete a "Competency Plan" which requires specific, prescribed professional development activities. The MCCB's Teaching and Learning Institute (new teacher training), Administrator's Leadership Academy, postsecondary/secondary CTE collaboration meetings, and summer conference provide professional development for CTE administrators and instructors at no cost.

#### FISCAL RESPONSIBILITY

Describe the criteria and process for how the eligible agency will approve eligible recipients for funds under this act, including how—

a. each eligible recipient will promote academic achievement;

Mississippi educational agencies will promote academic achievement by adhering to MBE policies and the MBE Strategic Plan goals and initiatives by aligning all

curricula and resources to industry and national standards when appropriate. This will include licensure and training for secondary teachers and credentialing and professional development for postsecondary instructors that ensures quality instructional practices are followed.

b. each eligible recipient will promote skill attainment, including skill attainment that leads to a recognized postsecondary credential; and

Mississippi educational agencies will ensure that all curricular offerings and programs are aligned to industry credentialing where appropriate to facilitate a smooth transition to postsecondary education or the workforce. Additionally, funds may be used to supplement the costs of credentialing of students and dual enrollment/dual credit fees.

c. each eligible recipient will ensure the local needs assessment under Section 134 takes into consideration local economic and education needs, including, where appropriate, in-demand industry sectors and occupations. (Section 122(d)(5) of Perkins V)

For a copy of the regional needs assessment, refer to Appendix D of this document.

## Describe how funds received by the eligible agency through the allotment made under section 111 of the act will be distributed—

a. among career and technical education at the secondary level, or career and technical education at the postsecondary and adult level, or both, including how such distribution will most effectively provide students with the skills needed to succeed in the workplace; and

The following is the distribution formula for Mississippi. Under Perkins V, the MDE is to distribute funds received through the allotment made under 20 U.S.C. § 2322 Section 112 of the act among career and technical education at the secondary level, or career and technical education at the postsecondary and adult level, as follows:

#### Secondary Distribution Formula

Thirty percent of the allocation will be based on the number of individuals aged 5 through 17, inclusive, who reside in the school district served by the LEAs for the preceding fiscal year compared to the total number of individuals aged 5 through 17 who reside in the school districts served by all LEAs in the state for the preceding fiscal year. The formula below shows how the 30% allocation is calculated:

#### # OF INDIVIDUALS AGED 5 THROUGH 17 INCLUSIVE WHO RESIDE IN THE SCHOOL DISTRICT (LEA DISTRICT) # OF INDIVIDUALS AGED 5 THROUGH 17 INCLUSIVE WHO RESIDE IN THE SCHOOL DISTRICTS SERVED BY ALL LEAS IN THE STATE

Seventy percent of the allocation is based on the number of individuals aged 5 through 17, inclusive, who reside in the school district served by the LEA from families below the poverty level for the preceding year, (as determined on the basis of the most recent satisfactory data used under section 1124(c)(1)(A) of the Elementary and Secondary Education Act of 1965, compared to the total number of individuals aged 5 through 17 who reside in the school districts served by all LEAs in the state for the preceding fiscal year. The formula below shows how the 70% allocation is calculated:

#### # OF INDIVIDUALS AGED 5 THROUGH 17 INCLUSIVE WHO RESIDE IN THE SCHOOL DISTRICT FROM FAMILIES BELOW THE POVERTY LEVEL (LEA DISTRICT)

# OF INDIVIDUALS AGED 5 THROUGH 17 FROM FAMILIES BELOW THE POVERTY LEVEL WHO RESIDE IN THE SCHOOL DISTRICTS SERVED BY ALL LEAS IN THE STATE

#### **Postsecondary Distribution Formula**

The postsecondary formula is the sum of the number of individuals who are Federal Pell Grant recipients and recipients of assistance from the Bureau of Indian Affairs enrolled in programs meeting the requirements of Section 135 offered by such institution or consortium in the preceding fiscal year compared to the sum of the number of such recipients enrolled in such programs within the state for such year.

# OF PELL GRANT AND BIA PROGRAM RECIPIENTS ENROLLED IN CAREER AND TECHNICAL EDUCATION PROGRAMS AT THE INSTITUTION # OF PELL GRANT AND BIA PROGRAM RECIPIENTS ENROLLED IN CAREER AND TECHNICAL EDUCATION PROGRAMS IN THE STATE

The MDE believes that the funding distribution formulas outlined in this section provide appropriate funding levels among our career and technical education programs. This funding mechanism will: 1) provide our career and technical education programs with resources to assist students with academics and with preparation for high skill, high wage, or in demand occupations in current or emerging professions; and 2) increase employment opportunities for populations who are chronically unemployed or underemployed.

b. among any consortia that may be formed among secondary schools and eligible institutions, and how funds will be distributed among the members of the consortia, including the rationale for such distribution and how it will most effectively provide students with the skills needed to succeed in the workplace. (Section 122(d)(8) of Perkins V)

Any LEA receiving an allocation that is not sufficient to conduct a program that meets the requirements of Section 135 is encouraged to:

- form a consortium or enter into a cooperative agreement with other LEAs offering programs that meet the requirements of Section 135;
- transfer such allocation to the lead LEA; and
- operate programs that are of sufficient size, scope, and quality to be effective.

Funds allocated to a consortium formed to meet the requirements of Sections 131 and 132 shall be used only for purposes and programs that are mutually beneficial to all members of the consortium and can be used only for programs authorized under Title I of Perkins V. Such funds cannot be reallocated to individual members of the consortium for purposes or programs benefiting only one member of the consortium.

Provide the specific dollar allocations made available by the eligible agency for career and technical education programs and programs of study under Section 131(a)-(e) of the act and describe how these allocations are distributed to local educational agencies, area career and technical education schools, and educational service agencies within the state. (Section 131(g) of Perkins V)

See Appendix B

Provide the specific dollar allocations made available by the eligible agency for career and technical education programs and programs of study under Section 132(a) of the act and describe how these allocations are distributed to eligible institutions and consortia of eligible institutions within the state.

See Appendix B

Describe how the eligible agency will adjust the data used to make the allocations to reflect any changes in school district boundaries that may have occurred since the population and/or enrollment data was collected, and include local education agencies without geographical boundaries, such as charter schools and secondary schools funded by the Bureau of Indian Education. (Section 131(a)(3) of Perkins V)

Mississippi will use the current formula to reallocate funds based on changes from the merger. There have been no changes of this sort in 15 years.

If the eligible agency will submit an application for a waiver to the secondary allocation formula described in section 131(a)—

- a. include a proposal for such an alternative formula; and
- b. describe how the waiver demonstrates that a proposed alternative formula more effectively targets funds on the basis of poverty (as defined by the Office of Management and Budget and revised annually in accordance with Section 673(2) of the Community Services Block Grant Act (42 U.S.C. 9902(2)) to local educational agencies with the state. (Section 131(b) of Perkins V)

This section is not applicable because Mississippi has no proposed alternative allocation formulas.

Also indicate if this is a waiver request for which you received approval under the prior Carl D. Perkins Career and Technical Education Act of 2006 (Perkins IV).

This section is not applicable because Mississippi has no proposed alternative allocation formulas.

If the eligible agency will submit an application for a waiver to the postsecondary allocation formula described in Section 132(a)—

- a. include a proposal for such an alternative formula; and
- b. describe how the formula does not result in a distribution of funds to the eligible institutions or consortia with the state that have the highest numbers of economically disadvantaged individuals and that an alternative formula will result in such a distribution. (Section 132(b) of Perkins V)

This section is not applicable because Mississippi has no proposed alternative allocation formulas.

Also indicate if this is a waiver request for which you received approval under the prior Carl D. Perkins Career and Technical Education Act of 2006 (Perkins IV).

This section is not applicable because Mississippi has no proposed alternative allocation formulas.

Provide the state's fiscal effort per student or aggregate expenditures for the state, that will establish the baseline for the Secretary's annual determination on whether the state has maintained its fiscal effort and indicate whether the baseline is a continuing level or new level. If the baseline is new, please provide the fiscal effort per student, or aggregate expenditures for the state for the preceding fiscal year. (Section 211(b)(1)(D) of Perkins V)

See Appendix B

#### **ACCOUNTABILITY FOR RESULTS**

Identify and include at least one (1) of the following indicators of career and technical education program quality—

- a. the percentage of CTE concentrators graduating from high school having attained a recognized postsecondary credential;
- b. the percentage of CTE concentrators graduating high school having attained postsecondary credits in relevant career and technical education programs and programs of study earned through a dual or concurrent enrollment program or another credit transfer agreement; and/or
- c. the percentage of CTE concentrators graduating from high school having participated in work-based learning. (Section 113(b)(2)(A)(iv)(I) of Perkins V)

Include any other measure of student success in career and technical education that is statewide, valid, and reliable, and comparable across the state. (Section 113(b)(2)(A)(iv)(II) of Perkins IV)

Provide the eligible agency's measurement definition with a numerator and denominator for each of the quality indicator(s) the eligible agency selects to use.

| MISSISSIPPI  | MISSISSIPPI SECONDARY CORE INDICATOR DEFINITIONS              |   |  |  |
|--|---|---|--|--|
| Statute Language   | Indicator   | Numerator   | Denominator  |  |
| The percentage of CTE<br>concentrators who<br>graduate high school, as<br>measured by the four-year<br>adjusted cohort<br>graduation rate (defined in<br>section 8101 of the<br>Elementary and<br>Secondary Education Act<br>of 1965).<br>CTE concentrator   | 1S1<br>Four-Year<br>Graduation Rate<br>2S1                    | Number of CTE<br>concentrators who<br>graduate from high<br>school, as measured by<br>the four-year adjusted<br>cohort rate (defined in<br>section 8101 of the<br>Elementary and<br>Secondary Education<br>Act of 1965).<br>Number of CTE | Number of CTE<br>concentrators<br>enrolled in Grade<br>12.   |  |
| c TE concentrator<br>proficiency in the<br>challenging state<br>academic standards<br>adopted by the state under<br>section1111(b)(1) of the<br>Elementary and<br>Secondary Education Act<br>of 1965, as measured by<br>the academic assessments<br>in reading/language arts<br>as described in section<br>1111(b)(2) of such act. | 251<br>Academic<br>Proficiency in<br>Reading/Language<br>Arts | concentrators proficient<br>or above on the<br>Mississippi Academic<br>Assessment Program<br>(MAAP) Exam for<br>English II.   | Number of CTE<br>concentrators<br>who took the<br>Mississippi<br>Academic<br>Assessment<br>Program (MAAP)<br>Exam for English<br>II. |  |
| CTE concentrator<br>proficiency in the<br>challenging state<br>academic standards<br>adopted by the state under<br>section1111(b)(1) of the<br>Elementary and<br>Secondary Education Act<br>of 1965, as measured by<br>the academic assessments<br>in mathematics as<br>described in section<br>1111(b)(2) of such act.            | 2S2<br>Academic<br>Proficiency in<br>Mathematics              | Number of CTE<br>concentrators proficient<br>or above on the<br>Mississippi Academic<br>Assessment Program<br>(MAAP) Exam for<br>Algebra I.   | Number of CTE<br>concentrators<br>who took the<br>Mississippi<br>Academic<br>Assessment<br>Program (MAAP)<br>Exam for Algebra<br>I.  |  |

#### **Secondary**

| CTE concentrator<br>proficiency in the<br>challenging state<br>academic standards<br>adopted by the state under<br>section1111(b)(1) of the<br>Elementary and<br>Secondary Education Act<br>of 1965, as measured by<br>the academic assessments<br>in science as described in<br>section 1111(b)(2) of such<br>act.   | 2S3<br>Academic<br>Proficiency in<br>Science                                      | Number of CTE<br>concentrators proficient<br>or above on the<br>Mississippi Academic<br>Assessment Program<br>(MAAP) Exam for<br>Biology I.   | Number of CTE<br>concentrators<br>who took the<br>Mississippi<br>Academic<br>Assessment<br>Program (MAAP)<br>Exam for Biology<br>I. |
|---|---|---|---|
| The percentage of CTE<br>concentrators who, in the<br>second quarter after<br>exiting from secondary<br>education, are in<br>postsecondary education<br>or advanced training,<br>military service or a<br>service program that<br>receives assistance under<br>Title I of the National and<br>Community Service Act<br>of 1990 (42 U.S.C. 12511<br>et seq.); are volunteers as<br>described in section 5(a)<br>of the Peace Corps Act<br>(22 U.S.C. 2504(a)); or<br>are employed. | <b>3S1</b><br>Postsecondary<br>Placement  | Number of CTE<br>concentrators who, in<br>the second quarter after<br>exiting from secondary<br>education, are:<br>•enrolled at a<br>postsecondary<br>institution;<br>•enrolled in advanced<br>training;<br>•in military service;<br>•in national or<br>community service or<br>the peace corps; or<br>•employed. | Number of CTE<br>concentrators<br>who left<br>secondary<br>education.   |
| The percentage of CTE<br>concentrators in career<br>and technical education<br>programs and programs of<br>study that lead to<br>nontraditional fields.   | <b>4S1</b><br>Nontraditional<br>Program<br>Enrollment                             | Number of CTE<br>concentrators, from<br>underrepresented gender<br>groups, who enrolled in<br>a CTE program leading<br>to a nontraditional<br>career field.   | Number of CTE<br>concentrators in a<br>program leading<br>to a<br>nontraditional<br>career field.                                   |
| The percentage of CTE<br>concentrators graduating<br>from high school having<br>attained a recognized<br>postsecondary credential.  | 5S1<br>Program Quality –<br>Attained<br>Recognized<br>Postsecondary<br>Credential | Number of CTE<br>concentrators<br>graduating from high<br>school who have<br>successfully earned a<br>recognized<br>postsecondary<br>credential.  | Number of CTE<br>concentrators<br>graduating from<br>high school.   |

| The percentage of CTE    | 583               | Number of CTE         | Number of CTE   |
|--------------------------|-------------------|-----------------------|-----------------|
| concentrators graduating |                   | concentrators         | concentrators   |
| from high school having  | Program Quality – | graduating from high  | graduating from |
| participated in work-    | Participated in   | school having         | high school.    |
| based learning.          | Work-Based        | participated in work- |                 |
|                          | Learning.         | based learning.       |                 |

### **Postsecondary**

| MISSISSIPPI POSTSECONDARY CORE INDICATOR DEFINITIONS   |   |  |   |
|--|---|--|---|
| Statute Language   | Indicator   | Numerator  | Denominator   |
| The percentage of CTE<br>concentrators who, during<br>the second quarter after<br>program completion,<br>remain enrolled in<br>postsecondary education;<br>are in advanced training,<br>military service, or a<br>service program that<br>receives assistance under<br>title I of the National and<br>Community Service Act<br>of 1990 (42 U.S.C. 12511<br>et seq.); are volunteers as<br>described in section 5(a)<br>of the Peace Corps Act<br>(22 U.S.C.<br>2504(a)); or are placed or<br>retained in employment. | 1P1<br>Postsecondary<br>Placement                                 | CTE concentrators who,<br>during the second<br>quarter after exit, remain<br>enrolled in<br>postsecondary<br>education; are in<br>advanced training,<br>military service, or a<br>service program; or a<br>service program; or are<br>placed or retained in<br>employment. | Completed<br>program of study<br>(reached an exit<br>point).  |
| The percentage of CTE<br>concentrators who receive<br>a recognized<br>postsecondary credential<br>during participation in or<br>within one year of<br>program completion.  | 2P1<br>Earned<br>Recognized<br>Postsecondary<br>Credential<br>3P1 | Concentrators who<br>received a<br>postsecondary credential<br>during the recent<br>program year or within<br>one year of completing<br>an exit point.   | Concentrators<br>enrolled in the<br>most recent<br>academic year or<br>concentrators<br>who completed an<br>exit point in the<br>previous<br>academic year. |
| The percentage of CTE<br>concentrators in career<br>and technical education<br>programs and programs of<br>study that lead to<br>nontraditional f  | <b>3P1</b><br>Non-traditional<br>Program<br>Concentration         | Concentrators who are a<br>nontraditional gender in<br>a Perkins-approved<br>program.  | Concentrators<br>enrolled in<br>Perkins-approved<br>programs.   |

| 3.ields.                 |                       |                           |
|--------------------------|-----------------------|---------------------------|
|                          |                       |                           |
| Postsocondam Concentrate | u Definitione Actuale | <br>12 and dite anithin a |

Postsecondary Concentrator Definition: A student who has earned at least 12 credits within a career and technical education program or completed such a program if it encompasses less than 12 credit hours.

Provide on the form in Section V.B, for each year covered by the state plan beginning in FY 2020, state determined levels of performance for each of the secondary and postsecondary core indicators, with the levels of performance being the same for all CTE concentrators in the state. (Section 113(b)(3)(A)(i)(I) of Perkins V)

See State Determined Performance Levels (SDPL) Form (Section V)

## Provide a written response to the comments provided during the public comment period described in section 113(b)(3)(B) of the act. (Section 113(b)(3)(B)(iii) of Perkins V)

Upon initial approval by the MBE, a series of regional stakeholder meetings will be conducted to gather feedback, and the plan will be available for review online. Comments gathered through these feedback loops will be addressed in the plan revision prior to submission to the governor's office and subsequent final submission to the MBE.

Describe the procedure the eligible agency adopted for determining state determined levels of performance described in section 113 of the act, which at a minimum shall include—

- *a.* a description of the process for public comment under Section 113(b)(3)(B) of Perkins V as part of the development of the state determined levels of performance, and;
- b. an explanation for the state determined levels of performance;

#### Secondary

The MDE engaged stakeholders throughout the state utilizing public townhalls and the Perkins V taskforce meetings to select the state-determined levels of performance. Feedback from these meetings, ESSA definitions, and student performance data was analyzed to identify trends for work-based learning, recognized postsecondary credentials, and dual credit options. After considering the data, the decision to align the state-determined levels of performance with the percentage of CTE concentrators graduating from high school having attained a recognized postsecondary credential.

#### **Postsecondary**

The MCCB engaged stakeholders throughout the state utilizing public townhalls, Perkins V taskforce meetings, and Career-Technical Officers Association (CTOA) feedback utilized needs assessment data, instructor needs, and business and industry needs to select the state-determined levels of performance. Feedback from these meetings, WIOA definitions, and student performance data was analyzed to identify trends.

c. a description of how the state determined levels of performance set by the eligible agency align with the levels, goals and objectives other federal and state laws, (Section 122(d)(10) of Perkins V); and

#### Secondary

Following feedback meetings and analysis of data trends, the MDE selected levels, goals, and objectives that align with the current ESSA state plan and workforce sector data to identify the state-determined levels of performance.)

#### **Postsecondary**

Following feedback meetings and analysis of data trends, the MCCB selected levels, goals, and objectives that align with the current WIOA state plan and sector data to identify high skill, high wage, and in demand jobs.

d. as part of the procedures for determining state determined levels of performance, describe the process that will be used to establish a baseline for those levels.

#### Secondary

Baseline levels for English Language Arts (ELA) and math were determined using baselines set in the current ESSA state plan. Science baseline levels were determined by utilizing the most recent student performance data (2018-2019) on the Biology I state test. Graduation baseline levels were aligned with the current ESSA state plan. Nontraditional student baseline levels and placement are aligned with 2018-2019 state levels of performance. Program quality indicator 5S1 was selected. Feedback from constituents and industry partners determined that credentials and certifications would be the best for students wanting to enter the workforce or postsecondary institutions.

#### **Postsecondary**

State-determined levels of performance were established by aligning with negotiated rates for performance goals in the current state WIOA plan.

Describe how the eligible agency will address disparities or gaps in performance as described in Section 113(b)(3)(C)(ii)(II) of Perkins V in each of the plan years, and if no meaningful progress has been achieved prior to the third program year, a description of the additional actions the eligible agency will take to eliminate these disparities or gaps. (Section 122(d)(11) of Perkins V)

*Secondary* Annually, LEAs will complete the district summary reports outlining program performance on the key Perkins V indicators. The LEAs will analyze the data from this report to identify gaps in coverage, performance, equipment, student enrollment, nontraditional participation, and other key data points. The LEAs will submit the report findings, including a plan to close identified gaps and performance issues. The plan is reviewed by the MDE, and progress will be monitored to ensure compliance. LEAs will enter program improvement should they fail to meet plan goals and fall behind performance levels. The levels of program improvement are *Local, State*, and *Closure. Local* program improvement is entered following the first year below the desired levels. The local district creates a plan for improvement. If the district does not meet desired levels for a second year, the program enters *State* improvement, with the MDE determining program improvement goals. Should a LEA fail to meet *Local* and *State* levels in the third year, the MDE may enter the program into *Closure*.

#### **Postsecondary**

For postsecondary institutions, the district summary reports now require community colleges to report information based on student population demographics. If state-adjusted levels of performance are not met, those areas must be addressed through the state-approved gap analysis form. Colleges that fail to achieve the state-adjusted level of performance in year one are placed in local improvement. Failure in subsequent years results in a status of state improvement. Consistently underperforming colleges (three consecutive years) can be recommended for closure.

# III: ASSURANCES, CERTIFICATIONS, AND OTHER FORMS

# **STATUTORY ASSURANCES**

#### The eligible agency assures that:

1. It made the state plan publicly available for public comment<sup>1</sup> for a period of no fewer than 30 days, by electronic means and in an easily accessible format, prior to submission to the secretary for approval and such public comments were taken into account in the development of this state plan. (Section 122(a)(4) of Perkins V)

#### Acknowledged

2. It will use the funds to promote preparation for high skill, high wage, or in demand industry sectors or occupations and nontraditional fields, as identified by the state. (Section 122(d)(13)(C) of Perkins V)

#### Acknowledged

3. It will provide local educational agencies, area career and technical education schools, and eligible institutions in the state with technical assistance, including technical assistance on how to close gaps in student participation and performance in career and technical education programs. (Section 122(d)(13)(E) of Perkins V)

#### Acknowledged

4. It will comply with the requirements of this act and the provisions of the state plan, including the provision of a financial audit of funds received under this act, which may be included as part of an audit of other federal or state programs. (Section 122(d)(13)(A) of Perkins V)

#### Acknowledged

5. None of the funds expended under this act will be used to acquire equipment (including computer software) in any instance in which such acquisition results in a direct financial benefit to any organization representing the interests of the acquiring entity or the employees of the acquiring entity, or any affiliate of such an organization. (Section 122(d)(13)(B) of Perkins V)

<sup>&</sup>lt;sup>1</sup> An eligible agency that submits a 1-Year Transition Plan in FY 2019 is not required to hold a public comment period on the 1-Year Transition Plan. Such agency must assure that it meets this public comment requirement prior to submitting its Perkins V State Plan in FY 2020.

#### Acknowledged

6. It will use the funds provided under this act to implement career and technical education programs and programs of study for individuals in state correctional institutions, including juvenile justice facilities. (Section 122 (d)(13)(D) of Perkins V)

#### Acknowledged

#### A. EDGAR Certifications

By submitting a Perkins V State Plan, consistent with 34 CFR 76.104, the eligible agency certifies that:

- 1. it is eligible to submit the Perkins State Plan;
- 2. it has authority under state law to perform the functions of the state under the Perkins program(s);
- 3. it legally may carry out each provision of the plan;
- 4. all provisions of the plan are consistent with state law;
- 5. a state officer, specified by title in Item C on the cover page, has authority under state law to receive, hold, and disburse federal funds made available under the plan;
- 6. the state officer who submits the plan, specified by title in Item C on the cover page, has authority to submit the plan;
- 7. the entity has adopted or otherwise formally approved the plan; and
- 8. the plan is the basis for state operation and administration of the Perkins program.

#### B. <u>Other Forms</u>

The eligible agency certifies and assures compliance with the following enclosed forms:

- 1. Assurances for Non-Construction Programs (SF 424B) Form (OMB Control No. 0348-0040) www2.ed.gov/fund/grant/apply/appforms/sf424b.pdf
- 2. Disclosure of Lobbying Activities (SF LLL) (OMB Control No. 4040-0013): apply07.grants.gov/apply/forms/sample/SFLLL\_1\_2-V1.2.pdf
- 3. Certification Regarding Lobbying (ED 80-0013 Form): www2.ed.gov/fund/grant/apply/appforms/ed80-013.pdf
- 4. General Education Provisions Act (GEPA) 427 Form (OMB Control No. 1894-0005): www2.ed.gov/fund/grant/apply/appforms/gepa427.pdf

# **IV: BUDGET**

#### A. <u>Instructions</u>

- 1. On the form in Item IV.B below, provide a budget for the upcoming fiscal year. As you prepare your budget, refer to the statutory descriptions and assurances in Section II.C and Section III.A, respectively, of this guide.
- 2. In completing the budget form, provide--
  - Line 1: The total amount of funds allocated to the eligible agency under Section 112(a) of Perkins V. *This amount should correspond to the amount of funds noted in the department's program memorandum with estimated state allocations for the fiscal year.*
  - Line 2: The amount of funds made available to carry out the administration of the state plan under Section 112(a)(3). *The percent should equal not more than 5% of the funds allocated to the eligible agency as noted on Line 1, or \$250,000, whichever is greater.*
  - Line 3: The amount of funds made available to carry out state leadership activities under Section 112(a)(2) of Perkins V. *The percent should equal not more than 10% of the funds allocated to the eligible agency as noted on Line 1.*
  - Line 4: The percent and amount of funds made available to serve individuals in state institutions, such as: (a) correctional institutions; (b) juvenile justice facilities; and (c) educational institutions that serve individuals with disabilities pursuant to Section 112(a)(2)(A) of Perkins V. *The percent of funds should equal not more than 2% of the funds allocated to the eligible agency as noted on Line 1.*
  - Line 5: The amount of funds to be made available for services that prepare individuals for non-traditional fields pursuant to Section 112(a)(2)(B) of Perkins V. *The amount of funds should be not less than \$60,000 and not more than \$150,000.*
  - Line 6: The amount of funds to be made available for the recruitment of special populations to enroll in career and technical education programs pursuant to Section 112 (a)(2)(C) of Perkins V. *The percent of funds should equal 0.1% of the funds allocated to the eligible agency, or* \$50,000, whichever is lesser.
  - Line 7: The percent and amount of funds to be made available to eligible recipients [local education agencies (secondary recipients) and institutions of higher education (postsecondary recipients)] pursuant to

Section 112(a)(1) of Perkins V. *The percent of funds should be not less than 85% of the funds allocated to the eligible agency as noted on Line 1.* 

- Line 8: The percent and amount, if any, of funds to be reserved and made available to eligible recipients under Section 112(c) of Perkins V. *The percent of funds should be not more than 15% of the 85% of funds noted on Line 7.*
- Line 9: The percent and amount, if any, of funds to be reserved and made available to secondary recipients under Section 112(c) of Perkins V.
- Line 10: The percentage and amount, if any, of funds to be reserved and made available to postsecondary recipients under Section 112(c) of Perkins V.
- Line 11: The percent and amount of funds to be made available to eligible recipients under Section 112(a)(1) of Perkins V. *The percent and amount of funds should represent the funds remaining after subtracting any reserve as noted on Line 8.*
- Line 12: The percent and amount of funds to be distributed to secondary recipients under the allocation formula described in Section 131 of Perkins V.
- Line 13: The percent and amount of funds to be distributed to postsecondary recipients under the allocation formula described in Section 132 of Perkins V.
- Line 14: The amount of funds to be made available for the state administration match requirement under Section 112(b) of Perkins. *The amount of funds shall be provided from non-federal sources and on a dollar-fordollar basis.*

#### B. Budget Form

State Name: Mississippi

**Fiscal Year (FY):** 2021

**Note:** Percentages in Rows 2 – 6 are of the total allocation. Percentages in Rows 8 and 11 are a portion of the local formula distribution. Percentages in Rows 9-10 and 12-13 are a portion of the reserve and allocation amounts.

| Line<br>Number | Budget Item   | Percent of<br>Funds | Amount of<br>Funds |
|----------------|---|---------------------|--------------------|
| 1              | <b>Total Perkins V Allocation</b>   | Not applicable      | \$14,111,399.00    |
| 2              | State Administration  | 5.0%                | \$705,569.95       |
| 3              | State Leadership  | 10.0%               | \$1,411,139.90     |
| 4              | • Individuals in State Institutions   | 1.0%                | \$141,113.99       |
| 4a             | - Correctional Institutions   | Not required        | \$141,113.99       |
| 4b             | – Juvenile Justice Facilities   | Not required        | \$0.00             |
| 4c             | <ul> <li>Institutions that Serve<br/>Individuals with Disabilities</li> </ul> | Not required        | \$0.00             |
| 5              | <ul> <li>Nontraditional Training and<br/>Employment</li> </ul>                | Not applicable      | \$60,000.00        |
| 6              | • Special Populations Recruitment   | 0.1%                | \$14,111.40        |
| 7              | Local Formula Distribution<br>(Row 8 + Row 11)                                | 85.0%               | \$11,994,689.15    |
| 8              | • Reserve (Row 9 + Row 10)  | 10.6%               | \$1,270,025.91     |
| 9              | <ul> <li>Secondary Recipients</li> </ul>                                      | 100.0%              | \$1,270,025.91     |
| 10             | <ul> <li>Postsecondary Recipients</li> </ul>                                  | 0.0%                | \$0.00             |
| 11             | • Allocation to Eligible Recipients<br>(Row 12 + Row 13)                      | 89.4%               | \$10,724,663.24    |
| 12             | <ul> <li>Secondary Recipients</li> </ul>                                      | 59.2%               | \$6,357,185.25     |
| 13             | <ul> <li>Postsecondary Recipients</li> </ul>                                  | 40.8%               | \$4,367,477.99     |
| 14             | State Match (from non-federal funds)  | Not applicable      | \$705,569.95       |

# V: STATE-DETERMINED PERFORMANCE LEVELS (SDPL)

| Secondary Level Indicator Descriptions  | Indicator<br>Codes | Indicator<br>Names                                     |
|---|--------------------|--|
| The percentage of CTE concentrators who graduate high school, as measured by the four-year adjusted cohort graduation rate (defined in section 8101 of the Elementary and Secondary Education Act of 1965).   | 1S1                | Four-Year<br>Graduation Rate                           |
| (At the state's discretion) The percentage of CTE concentrators who graduate high school, as measured by the extended-year adjusted cohort graduation rate defined in such section 8101.  | 1S2                | Extended<br>Graduation Rate                            |
| CTE concentrator proficiency in the challenging state<br>academic standards adopted by the state under section<br>1111(b)(1) of the Elementary and Secondary Education<br>Act of 1965, as measured by the academic assessments in<br>reading/language arts as described in section 1111(b)(2)<br>of such act.   | 2S1                | Academic<br>Proficiency in<br>Reading/Language<br>Arts |
| CTE concentrator proficiency in the challenging state<br>academic standards adopted by the state under<br>section $1111(b)(1)$ of the Elementary and Secondary<br>Education Act of 1965, as measured by the academic<br>assessments in mathematics as described in section<br>1111(b)(2) of such act.   | 2S2                | Academic<br>Proficiency in<br>Mathematics              |
| CTE concentrator proficiency in the challenging state<br>academic standards adopted by the state under<br>section1111(b)(1) of the Elementary and Secondary<br>Education Act of 1965, as measured by the academic<br>assessments in science as described in section 1111(b)(2)<br>of such act.  | 2S3                | Academic<br>Proficiency in<br>Science                  |
| The percentage of CTE concentrators who, in the second quarter after exiting from secondary education, are in postsecondary education or advanced training, military service, or a service program that receives assistance under title I of the National and Community Service Act of 1990 (42 U.S.C. 12511 et seq.); are volunteers as described in section 5(a) of the Peace Corps Act (22 U.S.C. 2504(a)); or are employed. | 3S1                | Postsecondary<br>Placement                             |
| The percentage of CTE concentrators in career and technical education programs and programs of study that lead to nontraditional fields.  | 4S1                | Nontraditional<br>Program<br>Enrollment                |

#### Section 113(b) Core Indicators of Performance Definitions

The eligible agency must include at least one program quality indicator—5S1, 5S2, or 5S3 and may include any other quality measure that is statewide, valid, reliable, and comparable across the state, 5S4.

| across the state, 584.  |     |  |
|---|-----|--|
| The percentage of CTE concentrators graduating from<br>high school having attained a recognized postsecondary<br>credential. *  | 5S1 | Program Quality –<br>Attained<br>Recognized<br>Postsecondary<br>Credential |
| The percentage of CTE concentrators graduating from<br>high school having attained postsecondary credits in a<br>relevant career and technical education program or<br>program of study earned through a dual or concurrent<br>enrollment or another credit transfer agreement. | 582 | Program Quality –<br>Attained<br>Postsecondary<br>Credits                  |
| The percentage of CTE concentrators graduating from<br>high school having participated in work-based learning.  | 583 | Program Quality –<br>Participated in<br>Work-Based<br>Learning             |
| The percentage of CTE concentrators achieving any other<br>measure of student success in career and technical<br>education that is statewide, valid, and reliable, and<br>comparable across the state. Please identify.   | 5S4 | Program Quality –<br>Other   |

#### \* Secondary definition of recognized postsecondary credential includes the following:

Certification: Certifications indicate mastery of or competency in specific knowledge, skills, or processes that can be measured against a set of accepted standards. These are not tied to a specific educational program but are typically awarded through assessment and validation of skills in cooperation with a business, trade association, or other industry group. After attaining a certification, individuals often must meet ongoing requirements to maintain the currency of the certification.

| Postsecondary Level Indicator Descriptions  | Indicator<br>Codes | Indicator<br>Names                                  |
|---|--------------------|---|
| The percentage of CTE concentrators who, during the second<br>quarter after program completion, remain enrolled in<br>postsecondary education; are in advanced training, military<br>service, or a service program that receives assistance under title<br>I of the National and Community Service Act of 1990 (42<br>U.S.C. 12511 et seq.); are volunteers as described in section<br>5(a) of the Peace Corps Act (22 U.S.C. 2504(a)); or are placed<br>or retained in employment. | 1P1                | Postsecondary<br>Retention and<br>Placement         |
| The percentage of CTE concentrators who receive a recognized postsecondary credential during participation in or within one year of program completion. *#  | 2P1                | Earned<br>Recognized<br>Postsecondary<br>Credential |
| The percentage of CTE concentrators in career and technical education programs and programs of study that lead to nontraditional fields.  | 3P1                | Nontraditional<br>Program<br>Enrollment             |

\* This means that a student gets counted under this indicator whether the student obtains the credential during participation or within one year of completion. The department interprets "within one year of completion" to have the plain meaning of those words: that the student would be counted if the student obtains the credential in the one year following that student's completion of the program.

#### <sup>#</sup> Postsecondary definition of recognized postsecondary credential includes the following:

Certificate: Certificates are awarded upon the successful completion of a course of study, usually one year or less but at times longer.

Degree: An academic degree is an award or title conferred upon an individual for the completion of a program or courses of study over multiple years at postsecondary education institutions.

| State Maine. Mississippi  |          |                    |         |         |         |  |  |  |
|---|----------|--------------------|---------|---------|---------|--|--|--|
| Indicators  | Baseline | Performance Levels |         |         |         |  |  |  |
| maleators   | Level    | FY 2020            | FY 2021 | FY 2022 | FY 2023 |  |  |  |
| Secondary Indicators  |          |                    |         |         |         |  |  |  |
| 1S1: Four-Year Graduation<br>Rate   | 90.0%    | 90.2%              | 90.4%   | 90.6%   | 90.8%   |  |  |  |
| 1S2: Extended Graduation<br>Rate  | N/A      | N/A                | N/A     | N/A     | N/A     |  |  |  |
| 2S1: Academic Proficiency in Reading/Language Arts                        | 49.2%    | 53.4%              | 57.5%   | 61.7%   | 65.8%   |  |  |  |
| 2S2: Academic Proficiency in Mathematics                                  | 48.4%    | 52.7%              | 57.0%   | 61.4%   | 65.7%   |  |  |  |
| 2S3: Academic Proficiency in Science                                      | 48.4%    | 52.7%              | 57.0%   | 61.4%   | 65.7%   |  |  |  |
| 3S1: Postsecondary Placement  | 90.0%    | 90.2%              | 90.4%   | 90.6%   | 90.8%   |  |  |  |
| 4S1: Nontraditional Program<br>Enrollment                                 | 10.0%    | 11.0%              | 12.0%   | 13.0%   | 14.0%   |  |  |  |
| 5S1: Program Quality –<br>Attained Recognized<br>Postsecondary Credential | 20.0%    | 20.5%              | 21.0%   | 21.5%   | 22.0%   |  |  |  |
| 5S3: Program Quality –<br>Participated in Work-Based<br>Learning          | NA       | NA                 | NA      | 12%     | 15%     |  |  |  |

#### State Determined Performance Levels (SDPL) Form State Name: Mississippi

| Indicators   | Baseline                 |         |         |         |         |  |  |  |
|--|--------------------------|---------|---------|---------|---------|--|--|--|
|  | Level                    | FY 2020 | FY 2021 | FY 2022 | FY 2023 |  |  |  |
| Postsecondary Indicators                           | Postsecondary Indicators |         |         |         |         |  |  |  |
| 1P1: Postsecondary Retention<br>and Placement      | 75.0%                    | 75.0%   | 75.5%   | 76.0%   | 76.5%   |  |  |  |
| 2P1: Earned Recognized<br>Postsecondary Credential | 70.0%                    | 70.0%   | 70.5%   | 71.0%   | 71.5%   |  |  |  |
| 3P1: Nontraditional Program<br>Enrollment          | 7.0%                     | 7.0%    | 7.5%    | 8.0%    | 8.5%    |  |  |  |

# Appendix A: Listing of Secondary and Postsecondary Programs

The following are the career clusters and programs currently offered at the secondary level:

#### Agriculture, Food, and Natural Resources

- Agriculture and Environmental Science and Technology (AEST)
- Agriculture and Natural Resources (ANR)
- Agriculture Power and Machinery
- Aquaculture
- Food Products (Meats)
- Forestry
- Horticulture

#### **Architecture and Construction**

- Architecture and Drafting
- Carpentry
- Electrical
- HVAC

#### Arts, Audio-Video Technology, and Communications

- Digital Media Technology
- Simulation and Animation Design
- Television Broadcasting and Production

#### **Business Management and Administration**

• Management

#### **Education and Training**

• Teacher Academy

#### Finance

• Finance and Accounting

#### **Health Science**

- Health Care and Clinical Services
- Sports Medicine

#### **Hospitality and Tourism**

- Culinary Arts
- Lodging, Hospitality, and Tourism

#### **Human Services**

- Cosmetology
- Early Childhood Education

#### **Information Technology**

• Information Technology

#### Law, Public Safety, Corrections, and Security

• Law and Public Safety

#### Manufacturing

- Furniture Design and Manufacturing
- Industrial Maintenance
- Metal Fabrication
- Precision Machining
- Welding

#### Marketing

• Marketing

#### Science, Technology, Engineering, and Mathematics

- Engineering
- Polymer Science

#### Transportation, Distribution, and Logistics

- Automotive Service Technician
- Collision Repair Technician
- Diesel Service Technician
- Heavy Equipment Operation
- Transportation Logistics

The following are middle school level CTE programs offered at the secondary level:

- Information and Communication Technology I (which will transition to Cyber Foundations I in 2019)
- Information and Communication Technology II (which will transition to Cyber Foundations II in 2019)
- STEM Applications
- Technology Foundations

The following are CTE enhancement courses (non-occupational) offered at the secondary level:

- Agricultural Leadership and Personal Development
- Career Pathway Experience
- Contemporary Health
- Entrepreneurship
- Family and Consumer Science
- Introduction to Agriscience
- International Business

• Keystone

The following are pilot courses in development as either CTE pathways or enhancement courses (non-occupational) at the secondary level:

- Fire Science and Emergency Medical Services
- Health Informatics
- Advanced Manufacturing
- Unmanned Aerial Systems (UAS)
- Mechatronics
- Instrumentation

*The following are the career clusters and programs currently offered at the postsecondary level:* 

| Mississippi Community College Board         |   |  |  |  |  |
|---|---|--|--|--|--|
| Cluster/Sector                              | Curriculum Title  |  |  |  |  |
| Agriculture, Food, and Natural<br>Resources | <ul> <li>Agribusiness Management Technology</li> <li>Agribusiness/Agricultural Business<br/>Operations</li> <li>Agricultural Technician Technology</li> <li>Animal Science Technology—Beef Option</li> <li>Animal Science Technology—Poultry Optio</li> <li>Field Crops</li> <li>Forestry Technology</li> <li>Horticulture Technology</li> <li>Landscaping and Groundskeeping</li> <li>Precision Agriculture Technology</li> <li>Small Engine and Equipment Repair</li> <li>Technology Turf and Turfgrass Management</li> </ul>   |  |  |  |  |
| Architecture and Construction               | <ul> <li>Technology Turf and Turfgrass Management</li> <li>Brick, Block, and Stone Masonry</li> <li>Carpentry Technology</li> <li>Commercial/Residential Construction<br/>Technology</li> <li>Commercial/Residential Maintenance</li> <li>Construction Engineering Technology</li> <li>Construction Equipment Operations</li> <li>Heating, Ventilation, Air Conditioning, and<br/>Refrigeration Technology</li> <li>Maritime Pipefitting Technology</li> <li>Pipefitter/Steamfitter</li> <li>Plumbing Technology</li> <li>Utility Line Worker</li> <li>Utility Lineman</li> <li>Well Construction Technology</li> </ul> |  |  |  |  |
| Arts, AV Technology, and<br>Communications  | <ul> <li>Film and Video Technology</li> <li>Interior Design</li> <li>Media Technology</li> <li>Simulation and Animation Design</li> </ul>   |  |  |  |  |
| Business Management and<br>Administration   | <ul> <li>Accounting Technology</li> <li>Administrative Office Technology</li> <li>Business and Office Related Technology</li> <li>Business Management Technology</li> <li>Computer Technology</li> <li>Entrepreneurship Program</li> </ul>  |  |  |  |  |

|                                  | Information Systems Technology  |
|----------------------------------|---|
|                                  | <ul> <li>Medical Administrative Services</li> </ul>   |
|                                  |   |
| Finance                          | Medical Office Technology     Depling and Eingage Technology  |
| Health Science                   | Banking and Finance Technology  |
| Health Science                   | Cardiovascular Technology   |
|                                  | Dental Assisting Technology   |
|                                  | • Dental Hygiene Technology   |
|                                  | Diagnostic Medical Sonography   |
|                                  | Health Care Assistant   |
|                                  | Health Information/Medical Records     Tracking to a service and the service of the service |
|                                  | Technology/Technician   |
|                                  | Interpreter Training Technology   |
|                                  | Massage Therapy   |
|                                  | Medical Assisting Technology  |
|                                  | Medical Laboratory Technology   |
|                                  | Nuclear Medicine Technology   |
|                                  | Occupational Therapy Assistant  |
|                                  | Ophthalmic Technology   |
|                                  | Pharmacy Technology   |
|                                  | Physical Therapist Assistant  |
| Hospitality and Tourism          | Baking and Pastry Arts  |
|                                  | Culinary Arts Technology  |
|                                  | <ul> <li>Food Production and Management</li> </ul>  |
|                                  | Technology  |
|                                  | Hospitality and Tourism Management  |
|                                  | Technology  |
|                                  | Hotel and Restaurant Management   |
|                                  | Meat Merchandising Technology   |
|                                  | Travel and Tourism  |
| Human Services                   | Barber/Stylist  |
|                                  | Cosmetology Science Cluster   |
|                                  | <ul> <li>Cosmetology/Cosmetologist</li> </ul>   |
|                                  | Early Childhood Education Technology  |
|                                  | Funeral Service Technology  |
| Information Technology           | Computer Servicing Technology   |
|                                  | Information Systems Technology  |
| Law, Public Safety, and Security | Conservation Law Enforcement Technology   |
|                                  | Crime Scene Technician  |
|                                  | Criminal Justice  |
|                                  | Emergency Management Communications   |
|                                  | Technology  |
|                                  | Emergency Medical Technician and  |
|                                  | Paramedic   |
|                                  | Fire Protection Technology  |

|                                   | Occupational Safety and Health Technology          |
|-----------------------------------|--|
|                                   | Paralegal Technology                               |
|                                   | • Paramedic  |
|                                   | Realtime Reporting Technology                      |
| Manufacturing                     | Automation and Control Technology                  |
|                                   | Biomedical Equipment Repair Technology             |
|                                   | Clothing and Textile Services                      |
|                                   | Electrical Technology                              |
|                                   | • Electronics and Related Engineering              |
|                                   | Technology   |
|                                   | Industrial Engineering Management                  |
|                                   | • Industrial Maintenance, Instrumentation and      |
|                                   | Control Technology                                 |
|                                   | Precision Manufacturing and Machining              |
|                                   | Technology   |
|                                   | Process Operations                                 |
|                                   | Tool and Die Technology                            |
|                                   | Welding and Cutting Technology                     |
| Marketing, Sales, and Services    | E-Commerce/Electronic Commerce                     |
|                                   | Marketing Management                               |
|                                   | Real Estate Technology                             |
| Science, Technology, Engineering, | Architectural Engineering Technology               |
| and Mathematics                   | Civil Engineering Technology                       |
|                                   | • Drafting and Design                              |
|                                   | • Drafting and Design Technology                   |
|                                   | Industrial Maintenance                             |
|                                   | Mechatronics                                       |
| Transportation, Distribution, and | Aeronautics/Aviation/Aerospace Science and         |
| Logistics                         | Technology   |
|                                   | Air Traffic Controller                             |
|                                   | Automotive Machinist                               |
|                                   | Automotive Technology                              |
|                                   | Aviation Maintenance Technology                    |
|                                   | Aviation Technology                                |
|                                   | • Aviation/Airway Management and Operations        |
|                                   | Collision Repair Technology                        |
|                                   | Commercial Truck Driving                           |
|                                   | <ul> <li>Diesel Mechanics Technology—</li> </ul>   |
|                                   | Transportation                                     |
|                                   | Heavy Equipment Technology                         |
|                                   | <ul> <li>Homeland Security</li> </ul>              |
|                                   | Logistics Technology                               |
|                                   | <ul> <li>Parts Marketing and Management</li> </ul> |
|                                   |  |

# Appendix B: Tables of Fiscal Responsibility

| FY 2019         | Tot                                    | al Carl Pe                                | rkins Amount                       |             | \$ 11,994,689.15      |  |
|-----------------|--|---|------------------------------------|-------------|-----------------------|--|
| (MS FY<br>2020) | Tot                                    | Total Secondary Allocation\$ 6,357,185.25 |                                    |             |                       |  |
| 2020)           | Total Pos                              | tsecondary                                | Allocation Amount                  |             | \$ 4,367,477.99       |  |
| District        | District                               | Waiver                                    | District Name                      | Individuals | Individuals Age       | (((cen/centotal)*.3                      |
| Number          | Number<br>with<br>Consortium<br>Number |   |                                    | Age 5-17    | 5-17<br>Disadvantaged | ) +<br>((dis/distotal)*.7))<br>*sectotal |
| 0130            | 0130                                   |   | NATCHEZ-ADAMS<br>SCHOOL DIST       | 4560        | 1747                  | \$71,961.46                              |
| 0200            | 0200                                   |   | ALCORN SCHOOL<br>DIST              | 4067        | 838                   | \$41,317.55                              |
| 0220            | 0220-0200                              |   | CORINTH<br>SCHOOL DIST             | 2368        | 726                   | \$31,615.94                              |
| 0300            | 0300                                   |   | AMITE CO<br>SCHOOL DIST            | 1928        | 554                   | \$24,563.39                              |
| 0400            | 0400                                   |   | ATTALA CO<br>SCHOOL DIST           | 1327        | 342                   | \$15,658.48                              |
| 0420            | 0420-0400                              |   | KOSCIUSKO<br>SCHOOL<br>DISTRICT    | 2179        | 761                   | \$32,043.53                              |
| 0500            | 0500                                   |   | BENTON CO<br>SCHOOL DIST           | 1309        | 439                   | \$18,673.11                              |
| 0614            | 0614                                   |   | CLEVELAND<br>SCHOOL DIST           | 3022        | 1062                  | \$44,649.55                              |
| 0617            | 0617                                   |   | NORTH BOLIVAR<br>CONS SCH          | 1096        | 490                   | \$19,521.89                              |
| 0618            | 0618                                   |   | WEST BOLIVAR<br>CONS SCH           | 1519        | 719                   | \$28,322.69                              |
| 0700            | 0700                                   |   | CALHOUN CO<br>SCHOOL DIST          | 2575        | 756                   | \$33,317.20                              |
| 0800            | 0800                                   |   | CARROLL<br>COUNTY SCHOOL<br>DIST   | 1504        | 348                   | \$16,489.23                              |
| 0920            | 0920                                   |   | HOUSTON<br>SCHOOL DIST             | 1775        | 467                   | \$21,247.72                              |
| 0900            | 0900-0920                              |   | CHICKASAW CO<br>SCHOOL DIST        | 454         | 146                   | \$6,277.69                               |
| 0921            | 0921                                   | Х   | OKOLONA<br>SEPARATE<br>SCHOOL DIST | 907         | 258                   | \$11,472.27                              |
| 1000            | 1000                                   |   | CHOCTAW CO<br>SCHOOL DIST          | 1347        | 415                   | \$18,048.57                              |
| 1100            | 1100                                   |   | CLAIBORNE CO<br>SCHOOL DIST        | 1362        | 749                   | \$28,707.28                              |
| 1211            | 1211                                   | Х   | ENTERPRISE<br>SCHOOL DIST          | 692         | 121                   | \$6,344.84                               |

| District | District                     | Waiver | District Name                                   | Individuals | Individuals Age       | (((cen/centotal)*.3                      |
|----------|------------------------------|--------|---|-------------|-----------------------|--|
| Number   | Number<br>with<br>Consortium |        |   | Age 5-17    | 5-17<br>Disadvantaged | ) +<br>((dis/distotal)*.7))<br>*sectotal |
|          | Number                       |        |   |             |                       |  |
| 1212     | 1212                         |        | QUITMAN<br>SCHOOL DIST                          | 2003        | 718                   | \$30,041.66                              |
| 1321     | 1321                         |        | WEST POINT                                      | 3403        | 1271                  | \$52,663.42                              |
|          |                              |        | CONSOLIDATED                                    |             |                       |  |
| 1402     | 1402                         |        | SCHOOL DIST<br>COAHOMA CO                       | 284         | 284                   | \$10,044.25                              |
| 1402     | 1402                         |        | AHS   | 204         | 204                   | \$10,044.25                              |
| 1400     | 1400-1402                    |        | COAHOMA<br>COUNTY SCHOOL                        | 1277        | 613                   | \$24,081.84                              |
| 1420     | 1420                         |        | DISTRICT<br>CLARKSDALE                          | 3133        | 1619                  | \$62,735.73                              |
| 1420     | 1420                         |        | MUNICIPAL<br>SCHOOL DIST                        | 5155        | 1017                  | ψ02,735.75                               |
| 1500     | 1500                         |        | COPIAH CO<br>SCHOOL DIST                        | 3024        | 1049                  | \$44,244.03                              |
| 1520     | 1520                         |        | HAZLEHURST<br>CITY SCHOOL                       | 1887        | 619                   | \$26,478.83                              |
| 1600     | 1600                         |        | DISTRICT<br>COVINGTON CO<br>SCHOOLS             | 3455        | 1175                  | \$49,803.53                              |
| 1700     | 1700                         |        | DESOTO CO<br>SCHOOL DIST                        | 35314       | 4405                  | \$267,596.06                             |
| 1800     | 1800                         |        | FORREST<br>COUNTY SCHOOL                        | 3618        | 1043                  | \$46,202.15                              |
| 1802     | 1802                         | X      | DISTRICT<br>FORREST<br>COUNTY AG HIGH<br>SCHOOL | 572         | 393                   | \$14,546.74                              |
| 1820     | 1820                         |        | HATTIESBURG<br>PUBLIC SCHOOL<br>DIST            | 5130        | 1795                  | \$75,547.26                              |
| 1821     | 1821                         |        | PETAL SCHOOL<br>DIST                            | 3975        | 627                   | \$34,285.55                              |
| 1900     | 1900                         |        | FRANKLIN CO<br>SCHOOL DIST                      | 1407        | 363                   | \$16,614.61                              |
| 2000     | 2000                         |        | GEORGE CO<br>SCHOOL DIST                        | 4611        | 1022                  | \$49,127.29                              |
| 2100     | 2100                         |        | GREENE COUNTY<br>SCHOOL<br>DISTRICT             | 2024        | 456                   | \$21,799.16                              |
| 2220     | 2220                         |        | GRENADA<br>SCHOOL DIST                          | 3669        | 1070                  | \$47,243.87                              |
| 2300     | 2300                         |        | HANCOCK CO<br>SCHOOL DIST                       | 5009        | 1019                  | \$50,471.68                              |
| 2320     | 2320-2300                    |        | BAY ST LOUIS<br>WAVELAND<br>SCHOOL DIST         | 2407        | 659                   | \$29,629.77                              |
| 2423     | 2423-2300                    |        | PASS CHRISTIAN<br>PUBLIC SCHOOL<br>DIST         | 2017        | 576                   | \$25,583.82                              |

| District<br>Number | District<br>Number<br>with | Waiver | District Name                           | Individuals<br>Age 5-17 | Individuals Age<br>5-17<br>Disadvantaged | (((cen/centotal)*.3<br>) +<br>((dis/distotal)*.7)) |
|--------------------|----------------------------|--------|---|-------------------------|--|--|
|                    | Consortium<br>Number       |        |   |                         |  | *sectotal  |
| 2400               | 2400                       |        | HARRISON CO<br>SCHOOL DIST              | 17704                   | 4975                                     | \$221,994.54                                       |
| 2420               | 2420                       |        | BILOXI PUBLIC<br>SCHOOL DIST            | 6183                    | 1810                                     | \$79,832.42  |
| 2421               | 2421                       |        | GULFPORT<br>SCHOOL DIST                 | 6632                    | 2496                                     | \$103,236.96                                       |
| 2422               | 2422                       |        | LONG BEACH<br>SCHOOL DIST               | 3325                    | 667                                      | \$33,204.36  |
| 2503               | 2503                       |        | HINDS<br>COMMUNITY<br>COLLEGE           |                         |  | \$0.00   |
| 2500               | 2500-2503                  |        | HINDS CO<br>SCHOOL DIST                 | 7896                    | 1128                                     | \$64,375.28  |
| 6100               | 6100-2503                  |        | RANKIN CO<br>SCHOOL DIST                | 21589                   | 2147                                     | \$146,258.75                                       |
| 6120               | 6120-2503                  |        | PEARL PUBLIC<br>SCHOOL DIST             | 4900                    | 945                                      | \$47,727.92  |
| 7500               | 7500-2503                  |        | VICKSBURG<br>WARREN SCHOOL<br>DIST      | 8200                    | 2332                                     | \$103,701.75                                       |
| 2520               | 2520                       |        | JACKSON PUBLIC<br>SCHOOL DIST           | 30459                   | 9623                                     | \$415,705.35                                       |
| 2521               | 2521                       |        | CLINTON PUBLIC<br>SCHOOL DIST           | 4892                    | 698                                      | \$39,856.76  |
| 2600               | 2600                       |        | HOLMES CO<br>SCHOOL DIST                | 0                       | 0  | \$0.00   |
| 2620               | 2620-2600                  |        | DURANT PUBLIC<br>SCHOOL DIST            | 0                       | 0  | \$0.00   |
| 2611               | 2611                       |        | HOLMES<br>CONSOLIDATED<br>SCHOOL DIST   | 3389                    | 1771                                     | \$68,487.71  |
| 2700               | 2700                       |        | HUMPHREYS CO<br>SCHOOL DIST             | 1702                    | 892                                      | \$34,477.36  |
| 2900               | 2900                       |        | ITAWAMBA CO<br>SCHOOL DIST              | 3873                    | 722                                      | \$36,932.83  |
| 3000               | 3000                       |        | JACKSON CO<br>SCHOOL DIST               | 9380                    | 1592                                     | \$84,475.15  |
| 3020               | 3020                       |        | MOSS POINT<br>SEPARATE<br>SCHOOL DIST   | 3211                    | 900                                      | \$40,189.72  |
| 3021               | 3021                       |        | OCEAN SPRINGS<br>SCHOOL DIST            | 5326                    | 959                                      | \$49,713.34  |
| 3022               | 3022                       |        | PASCAGOULA<br>GAUTIER SCHOOL<br>DIST    | 7357                    | 2027                                     | \$90,968.74  |
| 3111               | 3111                       |        | EAST JASPER<br>CONSOLIDATED<br>SCH DIST | 1048                    | 431                                      | \$17,475.02  |

| District | District             | Waiver | District Name  | Individuals | Individuals Age       | (((cen/centotal)*.3                        |
|----------|----------------------|--------|--|-------------|-----------------------|--|
| Number   | Number<br>with       |        |  | Age 5-17    | 5-17<br>Disadvantaged | ) +<br>((dis/distotal)*. <mark>7</mark> )) |
|          | Consortium<br>Number |        |  |             | Disauvantageu         | *sectotal                                  |
| 3112     | 3112                 |        | WEST JASPER<br>CONSOLIDATED<br>SCHOOLS                     | 1667        | 499                   | \$21,873.06                                |
| 3200     | 3200                 |        | JEFFERSON CO<br>SCHOOL DIST                                | 1164        | 554                   | \$21,799.85                                |
| 3300     | 3300                 |        | JEFFERSON DAVIS<br>CO SCHOOL DIST                          | 1661        | 674                   | \$27,407.58                                |
| 3400     | 3400                 |        | JONES CO<br>SCHOOL DIST                                    | 8927        | 2156                  | \$100,743.48                               |
| 3420     | 3420                 |        | LAUREL SCHOOL<br>DISTRICT                                  | 3546        | 1271                  | \$53,180.68                                |
| 3500     | 3500                 |        | KEMPER CO<br>SCHOOL DIST                                   | 1452        | 554                   | \$22,841.60                                |
| 3600     | 3600                 |        | LAFAYETTE CO<br>SCHOOL DIST                                | 2956        | 501                   | \$26,599.13                                |
| 3620     | 3620-3600            |        | OXFORD SCHOOL<br>DISTRICT                                  | 4141        | 806                   | \$40,569.23                                |
| 3700     | 3700                 |        | LAMAR COUNTY<br>SCHOOL<br>DISTRICT                         | 11256       | 2050                  | \$105,802.46                               |
| 3800     | 3800                 |        | LAUDERDALE CO<br>SCHOOL DIST                               | 6124        | 1210                  | \$60,569.09                                |
| 3820     | 3820                 |        | MERIDIAN<br>PUBLIC SCHOOL<br>DIST                          | 6996        | 2451                  | \$103,124.87                               |
| 3900     | 3900                 |        | LAWRENCE CO<br>SCHOOL DIST                                 | 2304        | 643                   | \$28,749.20                                |
| 4000     | 4000                 |        | LEAKE CO<br>SCHOOL DIST                                    | 4448        | 1214                  | \$54,633.66                                |
| 4100     | 4100                 |        | LEE COUNTY<br>SCHOOL<br>DISTRICT                           | 7324        | 1131                  | \$62,401.49                                |
| 4120     | 4120                 |        | TUPELO PUBLIC<br>SCHOOL DIST                               | 7534        | 1693                  | \$81,004.53                                |
| 4200     | 4200                 |        | LEFLORE CO<br>SCHOOL DIST                                  |             |                       | \$0.00                                     |
| 4211     | 4211                 |        | GREENWOOD<br>LEFLORE<br>CONSOLIDATED<br>SCHOOL<br>DISTRICT | 5800        | 3309                  | \$126,040.09                               |
| 4300     | 4300                 |        | LINCOLN CO<br>SCHOOL DIST                                  | 2929        | 601                   | \$29,676.46                                |
| 4320     | 4320                 |        | BROOKHAVEN<br>SCHOOL DIST                                  | 3139        | 850                   | \$38,341.79                                |
| 4400     | 4400                 |        | LOWNDES CO<br>SCHOOL DIST                                  | 4965        | 1286                  | \$58,789.74                                |
| 4420     | 4420                 |        | COLUMBUS<br>MUNICIPAL<br>SCHOOL DIST                       | 5274        | 2036                  | \$83,719.86                                |

| District<br>Number | District<br>Number<br>with | Waiver | District Name                             | Individuals<br>Age 5-17 | Individuals Age<br>5-17<br>Disadvantaged | (((cen/centotal)*.3<br>) +<br>((dis/distotal)*.7)) |
|--------------------|----------------------------|--------|---|-------------------------|--|--|
|                    | Consortium<br>Number       |        |   |                         | Distartinugeu                            | *sectotal  |
| 4500               | 4500                       |        | MADISON CO<br>SCHOOL DIST                 | 15443                   | 1414                                     | \$100,754.77                                       |
| 4520               | 4520                       |        | CANTON PUBLIC<br>SCHOOL DIST              | 4237                    | 1327                                     | \$57,458.16  |
| 4600               | 4600                       |        | MARION CO<br>SCHOOL DIST                  | 2769                    | 793                                      | \$35,193.68  |
| 4620               | 4620-4600                  |        | COLUMBIA<br>SCHOOL<br>DISTRICT            | 1650                    | 542                                      | \$23,176.81  |
| 4700               | 4700                       |        | MARSHALL CO<br>SCHOOL DIST                | 3807                    | 1189                                     | \$51,521.28  |
| 4720               | 4720                       |        | HOLLY SPRINGS<br>SCHOOL DIST              | 1741                    | 594                                      | \$25,156.97  |
| 4800               | 4800                       |        | MONROE CO<br>SCHOOL DIST                  | 2296                    | 370                                      | \$20,052.55  |
| 4111               | 4111-4800                  |        | NETTLETON<br>SCHOOL DIST                  | 1218                    | 278                                      | \$13,232.22  |
| 4820               | 4820-4800                  |        | ABERDEEN<br>SCHOOL DIST                   | 1587                    | 447                                      | \$19,932.69  |
| 4821               | 4821                       |        | AMORY SCHOOL<br>DIST                      | 1625                    | 424                                      | \$19,339.90  |
| 4911               | 4911                       |        | WINONA-<br>MONTGOMERY<br>CONS DISTRICT    | 1694                    | 530                                      | \$22,954.97  |
| 4920               | 4920                       |        | WINONA<br>SEPARATE<br>SCHOOL DIST         |                         | 0  | \$0.00   |
| 4900               | 4900-4920                  |        | MONTGOMERY<br>CO SCHOOL DIST              | 0                       | 0  | \$0.00   |
| 5100               | 5100                       |        | NEWTON COUNTY<br>SCHOOL<br>DISTRICT       | 2433                    | 552                                      | \$26,326.58  |
| 5103               | 5103                       |        | EAST CENTRAL<br>COMMUNITY<br>COLLEGE      |                         |  | \$0.00   |
| 5000               | 5000-5103                  |        | NESHOBA<br>COUNTY SCHOOL<br>DISTRICT      | 4663                    | 1340                                     | \$59,411.84  |
| 5020               | 5020-5103                  |        | PHILADELPHIA<br>PUBLIC SCHOOL<br>DIST     | 1287                    | 389                                      | \$17,006.04  |
| 5130               | 5130                       |        | NEWTON<br>MUNICIPAL<br>SCHOOL<br>DISTRICT | 1105                    | 364                                      | \$15,553.96  |
| 5131               | 5131                       | Х      | UNION PUBLIC<br>SCHOOL DIST               | 728                     | 204                                      | \$9,110.30   |
| 5200               | 5200                       |        | NOXUBEE<br>COUNTY SCHOOL<br>DISTRICT      | 1876                    | 839                                      | \$33,424.01  |

| District | District       | Waiver | District Name                 | Individuals | Individuals Age       | (((cen/centotal)*.3         |
|----------|----------------|--------|-------------------------------|-------------|-----------------------|-----------------------------|
| Number   | Number<br>with |        |                               | Age 5-17    | 5-17<br>Disadvantaged | ) +<br>((dis/distotal)*.7)) |
|          | Consortium     |        |                               |             | Disavantagea          | *sectotal                   |
|          | Number         |        |                               |             |                       |                             |
| 5321     | 5321           |        | STARKVILLE-<br>OKTIBBEHA CONS | 6207        | 1631                  | \$74,236.01                 |
|          |                |        | SD                            |             |                       |                             |
| 5411     | 5411           |        | NORTH PANOLA                  | 1999        | 718                   | \$30,027.19                 |
| 5410     | 5410           |        | SCHOOLS                       | 4170        | 1226                  | ¢57.212.00                  |
| 5412     | 5412           |        | SOUTH PANOLA<br>SCHOOL        | 4178        | 1326                  | \$57,213.00                 |
|          |                |        | DISTRICT                      |             |                       |                             |
| 5500     | 5500           |        | PEARL RIVER CO                | 3150        | 503                   | \$27,364.37                 |
| 5520     | 5520           |        | SCHOOL DIST<br>PICAYUNE       | 3843        | 1109                  | \$49,111.51                 |
| 5520     | 5520           |        | SCHOOL DIST                   | 5645        | 1109                  | \$49,111.31                 |
| 5530     | 5530           |        | POPLARVILLE                   | 2220        | 439                   | \$21,968.38                 |
|          |                |        | SEPARATE                      |             |                       |                             |
| 5600     | 5600           |        | SCHOOL DIST<br>PERRY CO       | 1377        | 407                   | \$17,903.08                 |
| 5000     | 5000           |        | SCHOOL DIST                   | 1577        | 407                   | \$17,905.00                 |
| 5620     | 5620-5600      |        | RICHTON                       | 665         | 207                   | \$8,977.66                  |
| 5711     | 5711           |        | SCHOOL DIST                   | 2283        | 701                   | \$20,514,72                 |
| 5/11     | 5/11           |        | NORTH PIKE<br>SCHOOL DIST     | 2283        | /01                   | \$30,514.73                 |
| 5712     | 5712           |        | SOUTH PIKE                    | 2223        | 740                   | \$31,535.94                 |
|          |                |        | SCHOOL DIST                   |             | 1000                  | <b>\$53,000,00</b>          |
| 5720     | 5720           |        | MCCOMB<br>SCHOOL              | 3212        | 1332                  | \$53,909.28                 |
|          |                |        | DISTRICT                      |             |                       |                             |
| 5800     | 5800           |        | PONTOTOC CO                   | 3716        | 800                   | \$38,841.42                 |
| 5820     | 5820-5800      |        | SCHOOL DIST<br>PONTOTOC CITY  | 2447        | 443                   | \$22,916.49                 |
| 5820     | 5820-5800      |        | SCHOOLS                       | 2447        | 445                   | \$22,910.49                 |
| 5900     | 5900           |        | PRENTISS CO                   | 2717        | 596                   | \$28,750.86                 |
|          |                |        | SCHOOL DIST                   | 000         |                       | ¢10, 600 <b>7</b> 0         |
| 5921     | 5921-5900      |        | BOONEVILLE<br>SCHOOL DIST     | 888         | 233                   | \$10,609.79                 |
| 5920     | 5920           | X      | BALDWYN                       | 982         | 266                   | \$11,997.56                 |
|          |                |        | SCHOOL                        |             |                       |                             |
| 6000     | 6000           |        | DISTRICT<br>QUITMAN CO        | 1264        | 712                   | \$27,178.05                 |
| 0000     | 0000           |        | SCHOOL DIST                   | 1204        | /12                   | \$27,178.03                 |
| 6200     | 6200           |        | SCOTT CO                      | 3758        | 1054                  | \$47,057.81                 |
| (        |                |        | SCHOOL DIST                   | 1 ( 2 2     |                       | <b>*22</b> 0.50 52          |
| 6220     | 6220-6200      |        | FOREST<br>MUNICIPAL           | 1622        | 510                   | \$22,059.53                 |
|          |                |        | SCHOOL DIST                   |             |                       |                             |
| 6312     | 6312           |        | SOUTH DELTA                   | 944         | 445                   | \$17,543.33                 |
|          |                |        | SCHOOL<br>DISTRICT            |             |                       |                             |
| 6400     | 6400           |        | SIMPSON CO                    | 4973        | 1400                  | \$62,438.16                 |
|          |                |        | SCHOOL DIST                   | .,,,,       | 1.00                  | ֥=,                         |

| District<br>Number | District<br>Number<br>with<br>Consortium<br>Number | Waiver | District Name                                      | Individuals<br>Age 5-17 | Individuals Age<br>5-17<br>Disadvantaged | (((cen/centotal)*.3<br>)+<br>((dis/distotal)*.7))<br>*sectotal |
|--------------------|--|--------|--|-------------------------|--|--|
| 6500               | 6500   |        | SMITH CO<br>SCHOOL DIST                            | 2835                    | 647                                      | \$30,796.93  |
| 6600               | 6600   |        | STONE CO<br>SCHOOL DIST                            | 2954                    | 677                                      | \$32,179.88  |
| 6711               | 6711   |        | SUNFLOWERCOU<br>NTY<br>CONSOLIDATED<br>SCHOOL DIST | 4430                    | 2161                                     | \$84,635.67  |
| 6811               | 6811   |        | EAST<br>TALLAHATCHIE<br>CONSOL SCH DIST            | 1262                    | 529                                      | \$21,360.59  |
| 6812               | 6812   | X      | WEST<br>TALLAHATCHIE<br>SCHOOL<br>DISTRICT         | 762                     | 316                                      | \$12,789.27  |
| 6900               | 6900   |        | TATE CO SCHOOL<br>DIST                             | 3307                    | 755                                      | \$35,933.24  |
| 6920               | 6920-6900  |        | SENATOBIA<br>MUNICIPAL<br>SCHOOL DIST              | 1671                    | 355                                      | \$17,315.55  |
| 7012               | 7012   |        | SOUTH TIPPAH<br>SCHOOL DIST                        | 2695                    | 604                                      | \$28,925.28  |
| 7011               | 7011-7012  |        | NORTH TIPPAH<br>SCHOOL DIST                        | 1313                    | 292                                      | \$14,020.35  |
| 7100               | 7100   |        | TISHOMINGO CO<br>SP MUN SCH DIST                   | 3176                    | 647                                      | \$32,030.40  |
| 7200               | 7200   |        | TUNICA COUNTY<br>SCHOOL<br>DISTRICT                | 2029                    | 961                                      | \$37,850.93  |
| 7320               | 7320   |        | NEW ALBANY<br>PUBLIC SCHOOLS                       | 2075                    | 414                                      | \$20,650.14  |
| 7300               | 7300-7320  |        | UNION CO<br>SCHOOL DIST                            | 3179                    | 564                                      | \$29,406.01  |
| 7400               | 7400   |        | WALTHALL CO<br>SCHOOL DIST                         | 2491                    | 891                                      | \$37,299.58  |
| 7612               | 7612   |        | LELAND SCHOOL<br>DIST                              | 896                     | 364                                      | \$14,797.97  |
| 7611               | 7611-7612  |        | HOLLANDALE<br>SCHOOL DIST                          | 595                     | 287                                      | \$11,264.45  |
| 7620               | 7620   |        | GREENVILLE<br>PUBLIC SCHOOLS                       | 5542                    | 2759                                     | \$107,644.42   |
| 7613               | 7613-7620  |        | WESTERN LINE<br>SCHOOL<br>DISTRICT                 | 1574                    | 686                                      | \$27,473.89  |
| 7700               | 7700   |        | WAYNE CO<br>SCHOOL DIST                            | 3650                    | 1236                                     | \$52,445.63  |
| 7800               | 7800   |        | WEBSTER CO<br>SCHOOL DIST                          | 1725                    | 588                                      | \$24,908.60  |

| District | District             | Waiver | District Name                          | Individuals       | Individuals Age       | (((cen/centotal)*.3               |
|----------|----------------------|--------|--|-------------------|-----------------------|-----------------------------------|
| Number   | Number<br>with       |        |  | Age 5-17          | 5-17<br>Disadvantaged | ) +<br>((dis/distotal)*.7))       |
|          | Consortium<br>Number |        |  |                   | Disauvantageu         | *sectotal                         |
| 7900     | 7900                 |        | WILKINSON CO<br>SCHOOL DIST            | 1380              | 553                   | \$22,549.42                       |
| 8020     | 8020                 |        | LOUISVILLE<br>MUNICIPAL<br>SCHOOL DIST | 3250              | 984                   | \$42,997.78                       |
| 8111     | 8111                 | Х      | COFFEEVILLE<br>SCHOOL DIST             | 844               | 231                   | \$10,387.14                       |
| 8113     | 8113                 |        | WATER VALLEY<br>SCHOOL<br>DISTRICT     | 1188              | 392                   | \$16,743.18                       |
| 8220     | 8220                 |        | YAZOO CITY<br>MUNICIPAL<br>SCHOOL DIST | 2379              | 1022                  | \$41,053.69                       |
| 8200     | 8200-8220            |        | YAZOO CO<br>SCHOOL DIST                | 2334              | 758                   | \$32,508.95                       |
|          |                      |        |  | 527246            | 140159                | \$6,357,185.25                    |
|          |                      |        |  | BIA/Pell<br>Grant |                       | (grant/granttotal)<br>* posttotal |
| 1403     | 1403                 |        | COAHOMA<br>COMMUNITY<br>COLLEGE        | 558               |                       | \$214,756.14                      |
| 1503     | 1503                 |        | COPIAH LINCOLN<br>COMMUNITY<br>COLLEGE | 470               |                       | \$180,887.79                      |
| 5103     | 5103                 |        | EAST CENTRAL<br>COMMUNITY<br>COLLEGE   | 540               |                       | \$207,828.53                      |
| 3503     | 3503                 |        | EAST MS<br>COMMUNITY<br>COLLEGE        | 577               |                       | \$222,068.63                      |
| 2503     | 2503                 |        | HINDS<br>COMMUNITY<br>COLLEGE          | 2721              |                       | \$1,047,224.85                    |
| 2603     | 2603                 |        | HOLMES<br>COMMUNITY<br>COLLEGE         | 755               |                       | \$290,575.07                      |
| 2903     | 2903                 |        | ITAWAMBA<br>COMMUNITY<br>COLLEGE       | 601               |                       | \$231,305.45                      |
| 3403     | 3403                 |        | JONES COUNTY<br>JR COLLEGE             | 496               |                       | \$190,894.35                      |
| 3803     | 3803                 |        | MERIDIAN<br>COMMUNITY<br>COLLEGE       | 488               |                       | \$187,815.41                      |
| 6703     | 6703                 |        | MISS DELTA<br>COMMUNITY<br>COLLEGE     | 413               |                       | \$158,950.34                      |

| 6603 | 6603 | MS GULF COAST | 1045  | \$402,186.68   |
|------|------|---------------|-------|----------------|
|      |      | COMMUNITY     |       | . ,            |
|      |      | COLLEGE       |       |                |
| 5903 | 5903 | NORTHEAST MS  | 498   | \$191,664.09   |
|      |      | COMMUNITY     |       |                |
|      |      | COLLEGE       |       |                |
| 6903 | 6903 | NORTHWEST MS  | 881   | \$339,068.39   |
|      |      | COMMUNITY     |       |                |
|      |      | COLLEGE       |       |                |
| 5503 | 5503 | PEARL RIVER   | 813   | \$312,897.39   |
|      |      | COMMUNITY     |       |                |
|      |      | COLLEGE       |       |                |
| 5703 | 5703 | SOUTHWEST MS  | 492   | \$189,354.88   |
|      |      | COMMUNITY     |       |                |
|      |      | COLLEGE       |       |                |
|      |      |               | 11348 | \$4,367.477.99 |

# Appendix C: Local Application Template



# Local Plan Application Template

Carl D. Perkins V – Strengthening Career and Technical Education for the 21<sup>st</sup> Century Act

# Due Date: March 1, 2020

## **Regional Team Coordinators**:

|                    | Name | Institution/School | Phone | Email |
|--------------------|------|--------------------|-------|-------|
| Secondary-MDE      |      |                    |       |       |
| Representative     |      |                    |       |       |
| Postsecondary-MCCB |      |                    |       |       |
| Representative     |      |                    |       |       |

| Date | Regi |
|------|------|
|      |      |

Regional Team

Secondary and postsecondary institutions shall not contract out the process of conducting the needs assessment.

## Purpose

The purpose of this document is to provide a template to prepare the content of the LPA by:

- explaining the purpose of the regional needs assessment;
- outlining the required components of the assessment; and
- providing tools for identifying regional needs.

By conducting the LPA, the regional team will:

- use evidence-based strategies to recognize needs of the regional industry;
- identify strengths and weaknesses of secondary and postsecondary CTE programs in the region;
- perform a root-cause analysis of gaps; and
- make progress toward student success and employment.

## What is a comprehensive regional needs assessment?

A **needs assessment** is a systematic set of procedures used to determine needs and examine their nature and causes. A needs assessment is conducted to determine the needs of people (i.e., recipients of the services provided by an organization). In education, the recipients are students, parents, and future employers. A comprehensive regional needs assessment consists of the following steps:

- 1. Identify participants on the regional needs assessment team (stakeholders).
- 2. Identify data sources to be analyzed. A list of required and allowable data sources is provided by the state.
- 3. Engage stakeholders in a review of focused data and analyze the data.
- 4. Identify areas of growth and strengths (i.e., what is working).
- 5. Identify areas of opportunity (i.e., what is not working).

# Why complete a comprehensive regional needs assessment?

The reauthorization of the Perkins Act through Perkins V requires that eligible recipients complete a regional needs assessment that must be included in the Perkins application. There are six components of the comprehensive regional needs assessment:

- 1. Evaluation of regional labor market data
- 2. Evaluation of student performance
- 3. Description of the CTE programs offered (i.e., size, scope, quality, and aligned to in-demand industry sectors)
- 4. Evaluation of the progress toward implementing CTE programs and programs of study
- 5. Description of recruitment, retention, and training for CTE educators
- 6. Description of progress toward implementing equal access to CTE for all students, including special populations

# How often is a comprehensive regional needs assessment needed?

The needs assessment must be completed <u>every two years</u>, with a review of progress in the interim. The assessment must be **completed prior** to the completion of the grant application and submitted with the application. The regional needs assessment should be part of an <u>on-going</u> performance management cycle.

# Who should participate in the Local Plan Application process?

Local recipients are required to engage a diverse body of participants who will plan and implement the regional needs assessment. The LPA team is comprised of local stakeholders who will develop, review, and analyze assessment results to support cross-sector coordination. Perkins V requires, at a minimum, the following participants to engage in the initial needs assessment, local application development, and on-going consultation [Sec.134 (d) and (e)]:

- 1. CTE program representatives at the secondary and postsecondary levels
  - Teachers
  - Faculty
  - Administrators
  - Career guidance counselors and advocates
  - Advisement professionals
  - Specialized instructional support specialists and paraprofessionals
- **Process:**

Once the regional needs assessment has been completed:

- 1. Establish an LPA team
- 2. The LPA teams should include individuals from the list above (1-7 under who should participate?).
- 3. Gather, review, and analyze data (which has been created from the regional needs assessment work/template).
- 4. Convene the LPA team to write the application.
- 5. Complete the LPA template.
  - i. All steps and all parts are required.
  - ii. Incomplete assessments will not be approved.
  - iii. Add rows to tables as needed.
  - iv. Include the data analysis documents (required).

#### **Template:**

The needs assessment template outlines all the required steps:

STEP 1: Analysis of Labor Market Information

- Part 1: Utilize the Labor Market Analysis Tool (Excel).
- **Part 2**: Use additional approved sources of data and compare the data to Part 1 findings.
- **Part 3**: Bring the regional team together to discuss the findings from Parts 1 and 2.

- 2. State or local workforce development board representatives
- 3. Representatives from a range of local businesses and industries
- 4. Parents and students
- 5. Representatives of special populations
- 6. Representatives from agencies serving at-risk, homeless and outof-school youth
- 7. Local business and industry representatives

**Part 4**: Based on the input from local stakeholders, use this template to provide answers to the regional needs assessment questions.

STEP 2: Analysis of Student Performance

STEP 3: Analysis of Programs (This is part of the LOCAL PLAN

**APPLICATION**, to be completed by the local district/community college.)

Part 1: Size, scope, and quality

Part 2: Progress toward implementing programs of study

- **Part 3**: Recruitment, retention, and training of CTE educators
- **Part 4**: Progress toward improving access and equity

### **Career and Technical Education (CTE) Local Plan Application Tool**

Use of Perkins V funding is based on the results of the comprehensive regional needs assessment. Activities and expenditures should not be included in a grant application if the eligible recipient cannot demonstrate a need based on the assessment.

The needs assessment must be completed <u>every two years</u> with a review of progress in the interim. The assessment must be completed <u>prior</u> to completion of the grant application. Local plan applications (LPAs) will not be accepted without the corresponding regional needs assessment.

| Regional Team<br>Name:                                       |      | Date:                    |                |
|--|------|--------------------------|----------------|
| Local Plan Application Coordinato                            | r:   | Contact In               | iformation:    |
| Secondary:   |      |                          |                |
| Postsecondary:   |      |                          |                |
| Local Team Members   |      | · ·                      |                |
| Representative   | Name | Institution and Position | Responsibility |
| Teacher(s) - Secondary                                       |      |                          |                |
| Faculty - Postsecondary                                      |      |                          |                |
| Secondary Administration                                     |      |                          |                |
| Postsecondary Administration                                 |      |                          |                |
| Specialized Instructional<br>Support and Paraprofessional(s) |      |                          |                |
| Representative(s) of Special<br>Populations                  |      |                          |                |
| Career Guidance and<br>Academic Counselor(s)                 |      |                          |                |

|                                 |  | NOVEMBER 2021 |
|---------------------------------|--|---------------|
|                                 |  |               |
| Student(s)                      |  |               |
| Community                       |  |               |
| Business and Industry           |  |               |
| Workforce Development           |  |               |
| Parent(s)                       |  |               |
| Other                           |  |               |
| (Data Support, Admin Assistant, |  |               |
| HR, Business Office, etc.)      |  |               |

# **STEP 3: Analysis of Programs**

Part 1: Size, Scope, and Quality

#### Perkins V Section 134(c)(2)(B)(i)

The local needs assessment shall include...

- (B) A description of how career and technical education programs offered by the eligible recipient are:
  - (i) sufficient in size, scope, and quality to meet the needs of all students served by the eligible recipient; and...

| What Information Should Locals Collect: Size, Scope, and Quality         |  |  |  |
|--|--|--|--|
| What does the law mean?  |  |  |  |
| The provision maintains the size, scope, and quality requirements in     |  |  |  |
| Perkins IV, but instead requires that this description be addressed      |  |  |  |
| through the needs assessment (which is part of the local application in  |  |  |  |
| Perkins V) instead of in the local plan in Perkins IV. The state has the |  |  |  |
| responsibility to establish the definition of these three requirements.  |  |  |  |
|  |  |  |  |

## **State Definitions:**

#### Size:

#### **Secondary**

Program size reflects an appropriate number of students in order to be effective and meet local business and industry demand as determined by the regional needs assessment. The program size will account for physical parameters and limitations of the program. Additionally, districts must adhere to the following characteristics/requirements:

- At least one career cluster and state-recognized pathway is offered in each program/content area that is currently provided in the area district.
- Students in the district have access to a minimum of five state-approved pathways.
- A minimum program size of 10 students or continuous progress towards increased program size.

#### **Postsecondary**

• A minimum program size of 10 students or continuous progress towards increased program size apart from programs with national, state, or programmatic accreditation requirements (i.e., health occupations, cosmetology, barbering, etc.).

#### Scope:

#### **Secondary**

CTE state-approved programs of study/pathways relate to high skill, high wage, or in demand careers aligned with the economic and workforce development needs in the state or region in the following ways:

- Linking programs across learning levels through articulation agreements, dual credit opportunities, aligned curriculum, etc.
- Aligning programs with business and industry needs and local economic indicators.

- Providing multiple entry and exit points to programs of study.
- Aligning programs with a nationally, regionally, or state-recognized credential/certification.
- Emphasizing development of essential work-based learning through applied academics.
- Providing workplace learning opportunities to all students, including special populations.
- Secondary/postsecondary collaboration meetings must meet a minimum of once a year and maintain meeting documentation (This could be satisfied by the local needs assessment meetings, or you could require one additional beyond that).
- Links or pathways must exist between the secondary and postsecondary CTE programs of study.
- A graduation plan/pathway plan (Individual Success Plan—ISP) is in place for each student in the career pathway that identifies recommended academic and technical courses, which connect to postsecondary education.

#### Postsecondary

- Aligning programs with business and industry needs and local economic indicators.
- Providing multiple entry and exit points to programs of study.
- Aligning programs with a nationally, regionally, or state-recognized credential/certification.
- Providing workplace learning opportunities to all students, including special populations.
- Secondary/postsecondary collaboration meetings must meet a minimum of once a year and maintain meeting documentation (This could be satisfied by the local needs assessment meetings, or you could require one additional beyond that.).

#### **Quality:**

#### <u>Secondary</u>

Program quality is the measure of how successfully each program addresses academic performance, workplace standards, competencies, and skills necessary for success within its program of study.

The MDE has established the following secondary quality measures for CTE programs:

- Eligible recipients reach local targets based on state and federal Core Indicators of Performance.
- Local recipients use local labor market data to identify CTE pathways' alignment to projected employment demand.
- Professional development is provided to faculty and staff to enhance student learning and ensure the implementation of high quality CTE pathways.
- CTE pathways are reviewed based on advisory council input and local business and industry projections.
- CTE pathways include at least one articulation agreement and industry credentialing, where appropriate.
- All students are provided with equitable access to CTE programs of study via the implementation of Individual Success Plans (ISPs).
- Equipment and technology encourage student attainment of relevant, rigorous technical skills.
- Implement a continuous program improvement process approved by the state.
- Demonstrate excellent student safety in CTE labs (100% safety test on record).
- Documented use/completion of student competency profiles for each student in each program area.
- Each program/content area must have an advisory committee that meets a minimum of once a year.
- Provide evidence of appropriate teacher licensing, professional development, and dual credit agreements.

• School has adopted MBE-approved curricula and is meeting state standards in course instruction.

#### **Postsecondary**

The MCCB has established the following postsecondary quality measures for CTE programs:

- A program must meet two out of the following three criteria:
  - 1. High skilled programs
  - 2. Competitive, high wage programs
  - 3. Programs that train individuals for in demand occupations

Complete the table on the following pages. Add rows as needed.

### How do schools or colleges in the region determine that programs...

| Question   | Answer | Areas for Improvement |
|--|--------|-----------------------|
| Are of sufficient size                                     |        |                       |
| Relate to real-world<br>work environment<br>(Scope)        |        |                       |
| Help students<br>advance to future<br>education<br>(Scope) |        |                       |
| Are of high quality  |        |                       |
| Should be offered in the region                            |        |                       |

Community colleges seeking to add new programs submit a New Program Application to the director of career and technical education at the MCCB. The process to receive application approval is outlined below:

- Colleges collect, compile, and document employment needs data, including state and district employment and wage projections (i.e., average annual salary projections and 10-year employment projections).
- Colleges collect, compile, and document student interest data.
- Colleges obtain advisory committee recommendations.
- Colleges obtain professional association endorsement (if needed).
- Colleges develop the curriculum following the 15/30/45/60 course sequencing format (where applicable).

## **STEP 3: Analysis of Programs**

Part 2: Progress Toward Implementing Programs of Study

#### Perkins V Section 134(c)(2)(C)

The local needs assessment shall include...

(C) An evaluation of progress toward the implementation of career and technical education programs and programs of study.

| What Information Should Locals Collect: Progress towards Implementing CTE Programs/Programs of Study                            |   |  |
|---|---|--|
| What does the law say?What does the law mean?   |   |  |
| The needs assessment will include an evaluation of  | This evaluation should be both a backward and forward-looking review of the |  |
| progress towards the implementation of CTE programs and programs and programs of study offered. In addition to meeting the size |   |  |
| programs of study. and quality, this requirement addresses current and future plans to sup                                      |   |  |
| implementation of programs and programs of study.   |   |  |

## **Federal Definition:**

#### Perkins V Sec. 2(41)

#### **Program of Study:**

The term "program of study" means a coordinated, nonduplicative sequence of academic and technical content at the secondary and postsecondary level that—

- (A) incorporates challenging state academic standards, including those adopted by a state under section 1111(b)(1) of the Elementary and Secondary Education Act of 1965;
- (B) addresses both academic and technical knowledge and skills, including employability skills;
- (C) is aligned with the needs of industries in the economy of the state, region, Tribal community, or local area;
- (D) progresses in specificity (beginning with all aspects of an industry or career cluster and leading to more occupation-specific instruction);
- (E) has multiple entry and exit points that incorporate credentialing; and
- (F) culminates in the attainment of a recognized postsecondary credential.

Complete the program approval processes defined by the MDE for Secondary programs or the MCCB for Postsecondary programs. See Appendix A.

## **STEP 3: Analysis of Programs** Part 3: Recruitment, Retention, and Training of CTE Educators

#### Perkins V Section 134(c)(2)(D)

The local needs assessment shall include...

(D) A description of how the eligible recipient will improve recruitment, retention, and training of career and technical education teachers, faculty, specialized instructional support personnel, paraprofessionals, and career guidance and academic counselors, including individuals in groups underrepresented in such professions.

| What Information Should Locals Collect: Recruitment, Retention, and Training of Faculty and Staff |   |  |  |
|---|---|--|--|
| What does the law say?  | What does the law mean?                                     |  |  |
| The needs assessment will include a description of how the eligible recipient                     | Eligible recipients must evaluate their current and future  |  |  |
| will improve recruitment, retention, and training of CTE teachers, faculty,                       | recruitment, retention, and professional development needs. |  |  |
| specialized instructional support personnel, paraprofessionals, and career                        | This may require analysis of teacher or other professional  |  |  |
| guidance and academic counselors, including individuals in groups                                 | shortage.   |  |  |
| underrepresented in such professions.   |   |  |  |

## Secondary

#### NTI

The New Teacher Induction (NTI) program was planned and developed by personnel from the MDE's Office of Career and Technical Education and the RCU at MSU with leadership and direction from a steering committee and national research. NTI is an alternate route licensure program for career and technical teachers who have recently left the industry sector to become educators in secondary schools. NTI's goal is to induct these new teachers into the profession and guide their development during a special licensing period. Most teachers in this category are given up to three years to accomplish matriculation to a "standard" license. NTI offers a sequence of professional development activities that begin with employment and progress from "most important to know immediately" to activities that meet long-term needs of teachers. The program consists of sequential steps in the process of developing the newly hired CTE teachers into fully licensed teachers.

## Postsecondary

#### 1.Recruitment

Recruitment strategies include local and regional newspapers, the college's website, social media networks, graduates of the program, and job postings. Utilize the MCCB listservs as a recruitment tool for potential instructors and advisory committees to make recommendations for potential instructors. Communicate with MDE through Lotus Notes. Communicate with Universities and colleges through teacher preparation programs in order to find potential teacher candidates. Engage constituents through MCCB social media (i.e., Facebook, Twitter, YouTube, etc.), talk radio advertisements and segments, the SWIB network alliance, and workforce publications.

#### 2. Retention

Retention efforts of CTE teachers, faculty, and career guidance and academic counselors center around a compensation and fringe benefit package that is competitive with the private and secondary education sectors.

National certifications at no cost to instructors will also be provided in order to retain highly qualified staff.

#### 3. Train CTE Educators

Professional development is provided through on- and off-campus workshops and seminars. CTE faculty and student support services coordinators complete a "competency plan" which requires specific, prescribed professional development activities.

The MCCB's Teaching and Learning Institute (new teacher training), Administrator's Leadership Academy, postsecondary/secondary CTE collaboration meetings, and summer conference provide professional development for CTE administrators and instructors at no cost.

Complete the table on the next page. Add rows as needed.

## How do schools or colleges in the region recruit, retain and train CTE educators?

| Process | Strengths | Needs/Gaps |
|---------|-----------|------------|
|         |           |            |
|         |           |            |
|         |           |            |
|         |           |            |
|         |           |            |
|         |           |            |
|         |           |            |
|         |           |            |
|         |           |            |
|         |           |            |
|         |           |            |
|         |           |            |
|         |           |            |
|         |           |            |
|         |           |            |
|         |           |            |
|         |           |            |
|         |           |            |

## **STEP 3: Analysis of Programs**

## Part 4: Progress Toward Improving Access and Equity

#### Perkins Section 134(c)(2)(E)

The local needs assessment shall include...

(E) A description of progress toward implementation of equal access to high quality career and technical education courses and programs of study for all students, including:

(i) strategies to overcome barriers that result in lower rates of access to, or performance gaps in, the courses and programs for special populations;

(ii) providing programs that are designed to enable special populations to meet the local levels of performance; and

(iii) providing activities to prepare special populations for high skill, high wage, or in demand industry sectors or occupations in competitive, integrated settings that will lead to self-sufficiency.

| What Information Should Locals Collect: Progress Towards Improving Access and Equity                       |                                     |  |  |
|--|-------------------------------------|--|--|
| What does the law say?   | What does the law mean?             |  |  |
| The needs assessment shall include a description of:   | This requirement is focused on      |  |  |
| • progress toward implementation of equal access to high quality CTE courses and programs of study for     | supports for special populations.   |  |  |
| all students, including strategies to overcome barriers that result in lower rates of access to, or        | States assist locals in directing   |  |  |
| performance gaps in, the courses and programs for special populations;                                     | resources or supports to close      |  |  |
| • how they are providing programs that are designed to enable special populations to meet the local levels | performance gaps and remove         |  |  |
| of performance; and  | barriers and to provide supports    |  |  |
| • how they are providing activities to prepare special populations for high skill, high wage, or in demand | necessary to address different      |  |  |
| industry sectors or occupations in competitive, integrated settings that will lead to self-sufficiency.    | barriers and different populations. |  |  |

#### Perkins V Sec. 2(48)

SPECIAL POPULATIONS. — The term "special populations" means:

- (A) individuals with disabilities;
- (B) individuals from economically disadvantaged families, including low-income youth and adults;
- (C) individuals preparing for nontraditional fields;
- (D) single parents, including single pregnant women;
- (E) out-of-workforce individuals;
- (F) English learners;
- (G) homeless individuals described in section 725 of the McKinney-Vento Homeless Assistance Act (42 U.S.C. 11434a);
- (H) youth who are in, or have aged out of, the foster care system; and
- (I) youth with a parent who:
  - (i) is a member of the armed forces (as such term is defined in section 101(a)(4) of title 10, United States Code); and
  - (ii) is on active duty (as such term is defined in section 101(d)(1) of such title.

Complete the table on the following page. Add rows as needed.

## How do schools or colleges ensure access and equity for all students, especially special populations?

| Strengths | Gaps | Strategies for Improvement |
|-----------|------|----------------------------|
|           |      |                            |
|           |      |                            |
|           |      |                            |
|           |      |                            |
|           |      |                            |
|           |      |                            |
|           |      |                            |
|           |      |                            |
|           |      |                            |
|           |      |                            |
|           |      |                            |
|           |      |                            |
|           |      |                            |
|           |      |                            |
|           |      |                            |
|           |      |                            |
|           |      |                            |

# FEDERAL PROGRAM ACTIVITIES FOR FY (Estimated Funds) Performance Period:

| LPU Status:        |                |                |
|--------------------|----------------|----------------|
| District Number:   |                |                |
| In Consortium? Yes | No             |                |
| District Number:   | District Type: | District Name: |
| Contact Person:    | Contact Phone: | Contact Email: |

Question #1: Describe how career and technical education programs will be carried out with Carl Perkins funding. Describe how career and technical education activities will be carried out with respect to meeting state and local adjusted levels of performance.

Question #2: Describe how the eligible recipient will offer the appropriate courses in no less than one of the career and technical programs of study.

Question #3: Describe how the eligible recipient will improve the academic and technical skills of students participating in career and technical education programs by strengthening the academic and career and technical education components of such programs.

Question #4: Describe how an eligible recipient will provide students with a strong experience in, and understanding of, all aspects of an industry.

Question #5: Describe how an eligible recipient will ensure students who participate in career and technical education programs are taught the same coherent and rigorous content, aligned with challenging academic standards as taught to other students.

Question #6: Describe how an eligible recipient will encourage career and technical education students at the secondary level to enroll in rigorous and challenging courses in core academic subjects (as defined in section 9101 of the Elementary Secondary Education Act of 1965).

Question #7: Describe how a comprehensive professional development plan (including initial teacher preparation) for career and technical education, academic, guidance, and administrative personnel will be provided to promote the integration of coherent and rigorous content. The development plan must include academic standards that are relevant to career and technical education (including curriculum development).

Question #8: Describe how parents, students, academic and career and technical education representatives of business fields (including small business), industries, labor organizations, representatives of special populations, and other interested individuals are involved in the development, implementation, and evaluation of career and technical education programs.

Question #9: Describe how those individuals and entities are effectively informed and assisted in understanding the requirements of Carl Perkins funding, including career and technical programs of study.

Question #10: Describe the process that will be used to evaluate and continuously improve the performance of the eligible recipient.

Question #11: Describe how an eligible recipient will review career and technical education programs and identify and adopt strategies to overcome barriers that result in lowering rates of access and success in the programs for special populations.

Question #12: Describe how an eligible recipient will provide programs that are designed to enable the special populations to meet the local adjusted levels of performance.

Question #13: Describe how an eligible recipient will provide activities to prepare special populations, including single parents and displaced homemakers, for high skill, high wage, and in demand occupations that will lead to self-sufficiency.

Question #14: Describe how individuals who are members of special populations will not be discriminated against based on their status as members of special populations.

Question #15: Describe how funds will be used to promote preparation for nontraditional fields.

Question #16: Describe how career guidance and academic counseling will be provided to career and technical education students, including linkages to future education and training opportunities.

Question #17: Describe efforts to improve the recruitment and retention of career and technical education teachers, faculty, and career guidance and academic counselors, including individuals in groups that are underrepresented in the teaching profession.

Question #18: Describe how the eligible recipient will assist educators in the transition to teaching from business and industry.

Question #19: Use the district summary report of disaggregated performance data by race, ethnicity, gender, migrant students, and special populations to identify disparities or gaps in the performance of different categories of students.

Question #20: Describe how the recipient will use the disaggregated student performance data to evaluate and continuously improve student and program performance.

### PROGRAM JUSTIFICATION SUMMARY FOR FY\_\_\_\_\_ (Estimated Funds)

Performance Period: \_\_\_\_\_

| LPU Status:       |                       |                |  |
|-------------------|-----------------------|----------------|--|
| District Number:  |                       |                |  |
| In Consortium? Ye | In Consortium? Yes No |                |  |
| District Number:  | District Type:        | District Name: |  |
| Contact Person:   | Contact Phone:        | Contact Email: |  |
|                   |                       |                |  |

Please provide justification for the programs listed below:

| Program | Which local businesses,        | Which postsecondary institutions    | Provide detailed information as to |
|---------|--------------------------------|-------------------------------------|------------------------------------|
|         | industries, and                | can students attend once they leave | where students are employed when   |
|         | economic/workforce development | the program?                        | they leave the program.            |
|         | groups do you work with?       |                                     |                                    |
|         |                                |                                     |                                    |

## Gap Analysis for District Summary Report FY\_\_\_\_\_

Please complete the Gap Analysis form below for your District Summary Report, sign in blue ink, and upload into SharePoint this form along with your signed District Summary Report by \_\_\_\_\_\_.

**District Number:** 

**District Name:** 

#### **STEP 1: Performance Results**

A. Please list the Performance Indicators (e.g., 1S1, 1S2, etc.) that <u>did not</u> meet the target performance: \_\_\_\_\_\_

B. Please list all student categories where performance gaps exist (student categories include special populations, certain demographics,

etc.):

|    | STEP 2: Specific Strategies to Improve Performance | STEP 3: Implement Solutions   |
|----|--|---|
|    |  | Month/Year for complete implementation, and to be completed by whom |
| 1. |  |   |
| 2. |  |   |
| 3. |  |   |
| 4. |  |   |
| 5. |  |   |
| 6. |  |   |
| 7. |  |   |

\_Signature of CTE Director and Date



#### **Regional Needs Assessment Template**

# Carl D. Perkins V – Strengthening Career and Technical Education for the 21st Century Act

## Due Date: February 1, 2020

**Regional Team Coordinators:** 

|                    | Name | Institution/School | Phone | Email |
|--------------------|------|--------------------|-------|-------|
| Secondary-MDE      |      |                    |       |       |
| Representative     |      |                    |       |       |
| Postsecondary-MCCB |      |                    |       |       |
| Representative     |      |                    |       |       |

Date\_\_\_\_\_Regional Team\_\_\_\_\_

\*\*Secondary and postsecondary institutions shall not contract out the process of conducting the needs assessment.

## Purpose

The purpose of this document is to provide a template to prepare the content of the regional needs assessment by:

- explaining the purpose of the regional needs assessment;
- outlining the required components of the assessment; and
- providing tools for identifying regional needs.

By conducting a regional needs assessment, the regional team will:

- use evidence-based strategies to recognize needs of regional industry;
- identify strengths and weaknesses of secondary and postsecondary CTE programs in the region;
- perform a root-cause analysis of gaps; and
- make progress toward student success and employment.

### What is a comprehensive regional needs assessment?

A **needs assessment** is a systematic set of procedures used to determine needs and examine their nature and causes. A needs assessment is conducted to determine the needs of people (i.e., recipients of the services provided by an organization). In education, the recipients are students, parents, and future employers. A comprehensive regional needs assessment consists of the following steps:

- 1. Identify participants on the regional needs assessment team (stakeholders).
- 2. Identify data sources to be analyzed. A list of required and allowable data sources is provided by the state.
- 3. Engage stakeholders in a review of focused data and analyze the data.
- 4. Identify areas of growth and strengths (i.e., what is working).
- 5. Identify areas of opportunity (i.e., what is not working).

### Why complete a comprehensive regional needs assessment?

The reauthorization of the Perkins Act through Perkins V requires that eligible recipients complete a regional needs assessment that must be included in the Perkins application. There are six components of the comprehensive regional needs assessment:

- 1. Evaluation of regional labor market data
- 2. Evaluation of student performance
- 3. Description of the CTE programs offered (i.e., size, scope, quality, and aligned to in-demand industry sectors)
- 4. Evaluation of the progress toward implementing CTE programs and programs of study
- 5. Description of recruitment, retention, and training for CTE educators
- 6. Description of progress toward implementing equal access to CTE for all students, including special populations

## How often is a comprehensive regional needs assessment needed?

#### NOVEMBER 2021

The needs assessment must be completed <u>every two years</u>, with a review of progress in the interim. The assessment must be **completed prior** to the completion of the grant application and submitted with the application. The regional needs assessment should be part of an <u>on-going</u> performance management cycle.

### Who should participate in the comprehensive regional needs assessment process?

Local recipients are required to engage a diverse body of participants who will plan and implement the regional needs assessment. The regional needs assessment team is comprised of local stakeholders who will develop, review, and analyze assessment results to support cross-sector coordination. Perkins V requires, at a minimum, the following participants to engage in the initial needs assessment, local application development, and on-going consultation [Sec.134 (d) and (e)]:

1. Secondary and Postsecondary Administrators

3. Local business and industry representatives

2. Local WIOA directors

#### **Process:**

- 1. Establish a regional needs assessment team.
  - Regional needs assessment teams should include the following: secondary and postsecondary administrators, local WIOA directors, and local business and industry representatives.
- 2. Two co-coordinators for the regional team—one from secondary education and one from a postsecondary institution (or appropriate staff should personnel change)
- 3. Gather, review, and analyze data (State staff will provide required data sources and a list of optional resources.).
- 4. Convene the regional team to write the needs assessment (Each team must meet at least once throughout this process.).
- 5. Complete the needs assessment template.
  - i. All steps and all parts are required.
  - ii. Incomplete assessments will not be approved.
  - iii. Add rows to the tables as needed.
  - iv. Include the data analysis documents (required).

## **Template:**

The needs assessment template outlines all of the required steps:

#### STEP 1: Analysis of Labor Market Information

- Part 1: Utilize the Labor Market Analysis Tool (Excel).
- **Part 2**: Use additional approved sources of data and compare the data to Part 1 findings.
- **Part 3**: Bring the regional team together to discuss the findings from Parts 1 and 2.
- **Part 4**: Based on the input from local stakeholders, use this template to provide answers to the regional needs assessment questions.

STEP 2: Analysis of Student Performance

<u>STEP 3</u>: Analysis of Programs (This is part of the LOCAL PLAN APPLICATION, to be completed by the local district/community college.)

Part 1: Size, scope, and quality

- Part 2: Progress toward implementing programs of study
- **Part 3**: Recruitment, retention, and training of CTE educators
- Part 4: Progress toward improving access and equity

#### Career and Technical Education (CTE) Program Comprehensive Regional Needs Assessment Tool

Use of Perkins V funding is based on the results of the comprehensive regional needs assessment. Activities and expenditures should not be included in a grant application if the eligible recipient cannot demonstrate a need based on the assessment.

The needs assessment must be completed every two years with a review of progress in the interim. The assessment must be completed prior to completion of the grant application. Local plan applications (LPAs) will not be accepted without the corresponding regional needs assessment.

| Regional Team<br>Name: |                       |                             | _ Date: |
|------------------------|-----------------------|-----------------------------|---------|
| Needs Assessment l     | Lead Co-Coordinators: | <b>Contact Information:</b> |         |
| Secondary: Dr. Ain     | nee Brown             |                             |         |
| Postsecondary: Dr.     | Valeria Williams      |                             |         |
| Regional Team Me       | mbers:                |                             |         |

#### **STEP 1: Analysis of Labor Market Information**

#### Perkins V Section 134(c)(2)(B)(ii)

The local needs assessment shall include...

(B) A description of how career and technical education programs offered by the eligible recipient are:

(ii) (I) aligned to state, regional, Tribal, or local in demand industry sectors or occupations identified by the state workforce development board described in section 101 of the Workforce Innovation and Opportunity Act (29 U.S.C.3111) (referred to in this section as the "state board") or local workforce development board, including career pathways, where appropriate; or (II) designed to meet local education or economic needs not identified by state boards or local workforce development boards.

| What Information Should Locals Collect: Labor Market Alignment                              |                                     |  |  |  |
|---|-------------------------------------|--|--|--|
| What does the law say?  | What does the law mean?             |  |  |  |
| The needs assessment will include a description of how CTE programs offered by the          | The law requires an analysis of how |  |  |  |
| eligible recipient align to state, regional, Tribal, or local in demand industry sectors or | CTE programs are meeting            |  |  |  |
| occupations identified by the state workforce development board or local workforce          | workforce needs and provides        |  |  |  |
| development board, including career pathways, where appropriate. The needs assessment       | eligible recipients with multiple   |  |  |  |
| may also identify programs designed to meet local education or economic needs not           | ways to demonstrate labor market    |  |  |  |
| identified by state boards or local workforce development boards.                           | demand from a combination of state  |  |  |  |
|   | and local sources.                  |  |  |  |

**Part 1:** Utilize the Labor Market Analysis Tool (Excel) provided by the state to assess the labor market in the region. The Excel spreadsheet contains data for:

- secondary pathways;
- postsecondary programs; and
- additional optional data resources.
- 1. Mississippi Department of Employment Security (MDES) data and program data provided by the state longitudinal data system must be used in the assessment.
- 2. Regional teams can use additional sources if they wish to supplement the labor data or provide additional evidence of regional needs.

Part 2: Use additional approved sources of data.

Part 3: Bring the regional team together to discuss the findings from Parts 1 and 2.

Part 4: Based on the input from local stakeholders, use this template to provide answers to the regional needs assessment questions.

\*\*Based on the information determined in the above-mentioned process, describe the strengths and needs for the region in the following pages. Add rows as needed.

|                   |             | 41         | - 11     | 41. 41 1.1    |               |
|-------------------|-------------|------------|----------|---------------|---------------|
| What programs and | nathways in | the region | align wi | ith the labor | market needs? |
|                   |             | ••••• •••  |          |               |               |

| Strengths  |                | Gaps       |                |  |
|------------|----------------|------------|----------------|--|
| Secondary: | Postsecondary: | Secondary: | Postsecondary: |  |
|            |                |            |                |  |
|            |                |            |                |  |
|            |                |            |                |  |
|            |                |            |                |  |
|            |                |            |                |  |
|            |                |            |                |  |

| Program    |                | Evidence from Mississippi Labor Market<br>Data |                | Evidence from Regional Sources |                |
|------------|----------------|--|----------------|--------------------------------|----------------|
| Secondary: | Postsecondary: | Secondary:                                     | Postsecondary: | Secondary:                     | Postsecondary: |
|            |                |  |                |                                |                |
|            |                |  |                |                                |                |
|            |                |  |                |                                |                |
|            |                |  |                |                                |                |
|            |                |  |                |                                |                |
|            |                |  |                |                                |                |
|            |                |  |                |                                |                |
|            |                |  |                |                                |                |
|            |                |  |                |                                |                |
|            |                |  |                |                                |                |
|            |                |  |                |                                |                |

## According to the data analysis, what programs/pathways (if any) are not offered but are needed in the region?

| Program/Pathway |                | Reason for offering these<br>Programs/Pathways |                | Mississippi Labor Market Data<br>or Local Labor Data Source |                |
|-----------------|----------------|--|----------------|---|----------------|
| Secondary:      | Postsecondary: | Secondary:                                     | Postsecondary: | Secondary:  | Postsecondary: |
|                 |                |  |                |   |                |
|                 |                |  |                |   |                |
|                 |                |  |                |   |                |
|                 |                |  |                |   |                |
|                 |                |  |                |   |                |
|                 |                |  |                |   |                |
|                 |                |  |                |   |                |
|                 |                |  |                |   |                |
|                 |                |  |                |   |                |
|                 |                |  |                |   |                |
|                 |                |  |                |   |                |

## What programs/pathways are offered in the region, but are not supported with the local labor data?

#### **STEP 2: Analysis of Student Performance**

#### Perkins V Section 134(c)(2)(A)

The local needs assessment shall include...

(A) An evaluation of the performance of the students served by the eligible recipient with respect to state-determined and local levels of performance established pursuant to section 113, including an evaluation of performance for special populations \*\* and each subgroup described in section 1111(h)(1)(C)(ii) of the Elementary and Secondary Education Act of 1965.

| What Information Should Locals Collect: Student Performance Data |  |  |  |  |
|--|--|--|--|--|
| What does the law say?   | What does the law mean?  |  |  |  |
| The needs assessment will include an evaluation of the           | The needs assessment must contain an evaluation of CTE               |  |  |  |
| performance of the students served by the local eligible         | concentrators' performance on the core performance indicators.       |  |  |  |
| recipient with respect to state-determined and local             | While eligible recipients already are required to do this as part of |  |  |  |
| performance levels, including an evaluation of performance       | their local plans under Perkins IV, the evaluation now includes      |  |  |  |
| for special populations. **                                      | special populations. **  |  |  |  |

\*\* Because the disaggregated data on special populations subgroups is not available at this time, the needs assessment's student performance analysis will be based on the overall performance of secondary students and program-level performance of postsecondary students. Each subsequent assessment (every two years) will include an evaluation of performance for each subgroup and each special population for both secondary and postsecondary institutions.

Each secondary and postsecondary institution will receive its student performance data based on the data submitted to the state. The regional needs assessment team must meet and evaluate the student performance strengths, gaps, and goals for improvement based on the data **for the entire region**.

#### **Postsecondary Performance**

#### **1P1 – Postsecondary Retention and Placement**

The percentage of CTE concentrators who, during the second quarter after program completion, remain enrolled in postsecondary education; are in advanced training, military service, or a service program that receives assistance under title I of the National and Community Service Act of 1990 (42 U.S.C. 12511 et seq.); are volunteers as described in section 5(a) of the Peace Corps Act (22 U.S.C. 2504(a)); or are placed or retained in employment.

#### 2P1 – Earned Recognized Postsecondary Credential

The percentage of CTE concentrators who receive a recognized postsecondary credential during participation in or within one year of program completion.

#### **3P1** – Nontraditional Participation

The percentage of CTE concentrators in career and technical education programs and programs of study that lead to nontraditional fields.

#### **Secondary Performance**

#### **1S1 – Four-year Graduation Cohort Rate**

The percentage of CTE concentrators who graduate high school, as measured by the four-year adjusted cohort graduation rate (defined in section 8101 of the Elementary and Secondary Education Act of 1965).

#### 2S1 – Academic Proficiency in Reading/Language Arts

CTE concentrator proficiency in the challenging state academic standards adopted by the state under section 1111(b)(1) of the Elementary and Secondary Education Act of 1965, as measured by the academic assessments in reading/language arts as described in section 1111(b)(2) of such act.

#### 282 - Academic Proficiency in Mathematics

CTE concentrator proficiency in the challenging state academic standards adopted by the state under section 1111(b)(1) of the Elementary and Secondary Education Act of 1965, as measured by the academic assessments in mathematics as described in section 1111(b)(2) of such act.

#### 283 - Academic Proficiency in Science

CTE concentrator proficiency in the challenging state academic standards adopted by the state under section 1111(b)(1) of the Elementary and Secondary Education Act of 1965, as measured by the academic assessments in science as described in section 1111(b)(2) of such act.

#### **3S1 – Post-Program Placement**

The percentage of CTE concentrators who, in the second quarter after exiting from secondary education, are in postsecondary education or advanced training, military service, or a service program that receives assistance under title I of the National and Community Service Act of 1990 (42 U.S.C. 12511 et seq.); are volunteers as described in section 5(a) of the Peace Corps Act (22 U.S.C. 2504(a)); or are employed.

#### 4S2 - Program Quality - Attained Postsecondary Credits

The percentage of CTE concentrators graduating from high school having attained an industry-recognized postsecondary credential or certification in the relevant career and technical education program or program of study.

#### 5S1 - Nontraditional Program Concentration

The percentage of CTE concentrators in career and technical education programs and programs of study that lead to nontraditional fields.

### Complete the tables on the following pages. Add rows as needed.

|            |                |            | ns Being Sustained in the<br>jion? | Local Example |                |
|------------|----------------|------------|------------------------------------|---------------|----------------|
| Secondary: | Postsecondary: | Secondary: | Postsecondary:                     | Secondary:    | Postsecondary: |
|            |                |            |                                    |               |                |
|            |                |            |                                    |               |                |
|            |                |            |                                    |               |                |
|            |                |            |                                    |               |                |
|            |                |            |                                    |               |                |
|            |                |            |                                    |               |                |
|            |                |            |                                    |               |                |
|            |                |            |                                    |               |                |

Based on the secondary and postsecondary performance data, what are the region's strengths in student performance?

#### **Optional Questions for Discussion:**

- How are students performing in your CTE programs?
- What is the variation in performance among students in different programs?
- How are your schools and colleges performing compared to the state overall performance?

## Based on available data, what are the student performance gaps in the region?

| Gap        |                | Root Cause |                |  |
|------------|----------------|------------|----------------|--|
| Secondary: | Postsecondary: | Secondary: | Postsecondary: |  |
|            |                |            |                |  |
|            |                |            |                |  |
|            |                |            |                |  |
|            |                |            |                |  |
|            |                |            |                |  |
|            |                |            |                |  |
|            |                |            |                |  |
|            |                |            |                |  |
|            |                |            |                |  |
|            |                |            |                |  |
|            |                |            |                |  |

#### **Optional Questions for Discussion:**

- How are students performing in your CTE programs?
- What is the variation in performance among students in different programs?
- How are your schools and colleges performing compared to the state overall performance?

# Appendix E: Size, Scope, and Quality Definitions

Recipients will be eligible for funding based on the definitions provided below:

#### Size:

#### **Secondary**

Program size reflects an appropriate number of students in order to be effective and meet local business and industry demand as determined by the regional needs assessment. The program size will account for physical parameters and limitations of the program. Additionally, districts must adhere to the following characteristics/requirements:

- At least one state-recognized pathway (4 credits) is offered in each program that is currently provided in the local district.
- Students in the district have access to a minimum of five state-approved pathways.
- A minimum program size of 10 students or continuous progress towards increased program size.
- •

#### **Postsecondary**

• A minimum program size of 10 students or continuous progress towards increased program size apart from programs with national, state, or programmatic accreditation requirements (i.e., health occupations, cosmetology, barbering, etc.).

#### Scope:

#### **Secondary**

CTE state-approved programs of study/pathways relate to high skill, high wage, or in demand careers aligned with the economic and workforce development needs in the state or region in the following ways:

- 1. Linking programs across learning levels through articulation agreements, dual credit opportunities, aligned curriculum, etc.
- 2. Aligning programs with business and industry needs and local economic indicators.
- 3. Providing multiple entry and exit points to programs of study.
- 4. Aligning programs with a nationally, regionally, or state-recognized credential/certification.
- 5. Emphasizing development of essential work-based learning through project-based experiences.
- 6. Providing workplace learning opportunities to all students, including special populations.
- 7. Secondary/postsecondary collaboration meetings must meet a minimum of once a year and maintain meeting documentation.
- 8. Opportunities for student transition must exist between the secondary and postsecondary CTE programs of study.
- 9. A graduation plan/pathway plan (Individual Success Plan—ISP) is in place for each student in the career pathway that identifies recommended academic and technical courses, which connect to postsecondary education.

#### **Postsecondary**

- Aligning programs with business and industry needs and local economic indicators.
- Providing multiple entry and exit points to programs of study.
- Aligning programs with a nationally, regionally, or state-recognized credential/certification.
- Providing workplace learning opportunities to all students, including special populations.
- Secondary/postsecondary collaboration meetings (i.e., regional needs assessment meetings) must meet a minimum of once a year and maintain meeting documentation.

#### Quality:

#### **Secondary**

Program quality is the measure of how successfully each program addresses academic performance, workplace standards, competencies, and skills necessary for success within that program of study.

The MDE has established the following secondary quality measures for CTE programs:

- 1. Eligible recipients reach local targets based on state and federal Core Indicators of Performance.
- 2. Local recipients use local labor market data to identify CTE pathways' alignment to projected employment demand in high wage, high skill, and in demand occupations.
- 3. Professional development is provided to faculty and staff to enhance student learning and ensure the implementation of high quality CTE pathways.
- 4. CTE pathways are reviewed based on advisory council input and local business and industry projections for high wage, high skill, and in demand occupations.
- 5. CTE pathways include at least one articulation agreement and industry credentialing, where appropriate.
- 6. All students are provided with equitable access to CTE programs of study via the implementation of Individual Success Plans (ISPs).
- 7. Equipment and technology encourage student attainment of relevant, rigorous technical skills.
- 8. Implement a continuous program improvement process approved by the state.
- 9. Demonstrate excellent student safety in CTE labs (100% safety test on record).
- 10. Documented use/completion of student competency profiles for each student in each program area.
- 11. Each program/content area must have an advisory committee that meets a minimum of once a year.
- 12. Provide evidence of appropriate teacher licensing, professional development, and dual credit agreements.
- 13. School has adopted the MBE-approved curricula and is meeting state standards in course instruction.

#### **Postsecondary**

The MCCB has established the following postsecondary quality measures for CTE programs. A program must meet two (2) out of the following three (3) criteria:

1. High skilled programs

- Competitive, high wage programs
   Programs that train individuals for in demand occupations.