SFSP Offer Versus Serve (OVS) Expires September 30, 2021

Mary Burks

School Support Division, Director

March 23, 2021





VISION

To create a world-class educational system that gives students the knowledge and skills to be successful in college and the workforce, and to flourish as parents and citizens

MISSION

To provide leadership through the development of policy and accountability systems so that all students are prepared to compete in the global community



ALL Students Proficient and Showing Growth in All Assessed Areas

EVERY School Has Effective Teachers and Leaders

4

EVERY Student Graduates from High School and is Ready for College and Career **EVERY** Community Effectively Uses a World-Class Data System to Improve Student Outcomes

5 00

☆ 0△3 **EVERY** Child Has Access to a High-Quality Early Childhood Program

EVERY School and District is Rated "C" or Higher





Implementing OVS under this Waiver

OVS is not typically allowed in the SFSP. However, due to USDA waiver #79, you can implement OVS with the SFSP meal pattern in certain situations.

- OVS is designed for congregate feeding
- If doing non-congregate, submit a plan to the SA, detailing your procedures.
- Remember OVS is not intended to be a way to circumvent meal pattern requirements or eliminate specific components





OVS is not intended to be a way to circumvent meal pattern requirements or eliminate specific components!!!!




Talking Specifically About Milk Here!!!!





News Flash!



You CANNOT pre-package all other components and allow the child to refuse just the milk and call that OVS!





When you SHOULD NOT implement OVS...

OVS is unlikely to work in the following situations:

- Grab & Go Scenarios in which food is pre-packaged and picked up outside the cafeteria
- Curbside Pickup
 - Bus delivery
 - Meals delivered to the Classroom

If you have a plan to implement OVS in these scenarios, PLEASE contact your Program Specialist to discuss your plan.



Implementing OVS

OVS is most likely to be successful in the following situations:

- Food is picked up in the cafeteria students have the ability to pick which components go on their tray or in their bag
- Some type of meal ordering system in which students are given specific instructions on how to order a reimbursable meal

Caution: Simply allowing students to refuse milk is NOT OVS



Summer Breakfast OVS



SFSP – Breakfast OVS

Ę



Four (4) food items must be offered on the menu:

- One (1) serving of fruit/vegetable
- One (1) serving bread/bread alternate,
- One (1) serving of fluid milk, and
- One (1) additional serving of fruit/vegetable, bread/bread alternate or a serving of a meat/meat alternate

Offered: French toast, links, apple, potatoes & Milk



- ALL food items offered must be different from each other
- The fourth food item offered can be a serving of fruit/vegetable, bread/bread alternate, or meat/meat alternate
- A larger food item that is worth two servings by weight counts, such as a 2 oz muffin, as one food item, not two
- Child must take at least 3 of the 4 food items offered



Must offer four different items

1	3

Items that must be offered	Minimum Amount	Required to offer
Fruit or vegetables	½ cup	
Bread or bread alternate	1 serving	
Milk/	1 cup	
One additional serving of either: fruit/veg/bread/meat/meat alternative		

Fruit or vegetable juice must be full-strength.



Sample Breakfast Menu

- Menu offering 4 food items:
- Muffin
- Cereal
- Banana
- Milk



Sample Breakfast Menu

- Menu offering 4 food items:
- Muffin
- Cereal
- Banana
- Milk




Sample Breakfast Menu

- Menu offering 4 food items:
- Muffin
- Cereal
- Banana
- Milk



OVS-SFSP Breakfast Menu offered



- Does this MENU meet SFSP OVS requirement?
- Banana
- 2 Servings of Toast
- Milk

Menu Acceptable - NO



OVS-SFSP Breakfast Menu offered



Does this menu meet SFSP **OVS** requirement?

Banana

Toast

Yogurt

Milk

Menu Acceptable - Yes



Student Selected – SFSP Breakfast OVS



This is what the student selected from the menu. Is this meal reimbursable?

Reimbursable Meal - No




Student Selected – SFSP Breakfast OVS



Reimbursable Meal? No



Student Selected – SFSP Breakfast OVS







Reimbursable Meal? Yes



SFSP Lunch OVS

(Allowable for SFSP during the 20/21 program year)



Lunch OVS SFSP



Four (4) food components must be offered through at least five (5) different food items:

- One (1) serving of meat/meat alternate
- Two (2) serving of fruit and/or vegetables (two different food items)
- One (1) serving of bread/bread alternate
- One (1) serving of fluid milk
- All Food items offered must be different from each other
- A child must take at least 3 food components (but may choose to take all five items)



SFSP-Lunch OVS

Tips to remember when during Summer OVS

- All the food items offered must be different from each other
- For example, apple slices and apple sauce are two types of apples that are not identical, they are the same food item
- A child must take three different food components
- A fruit or vegetable counts toward a component if the child selects one of the fruit/veg component





Lunch Menu OVS – 6 items offered

Menu items	Portion size
Yogurt	8oz
Roast Chicken	2oz
Rice	½ cup
Broccoli	½ cup
Apple Slices	1/4 cup
Milk	1 cup



Selection combinations

- Roast Chicken, Rice, and Broccoli; or
- Yogurt, Apple Slices, and milk; or
- Roast Chicken, Broccoli, and Milk; or
- Yogurt, Rice, and Broccoli.



26



Summer Lunch Requirements



1 cup

Ē

Turkey & Cheese Wrap Meat/Meat Alternate = 2 oz Grain – 1 serving

½ cup Broccoli1/4 cup Fruit cocktail

Equal to ³/₄ cup



SFSP – Lunch OVS

Total Components: 3

Fruit/Veg Grain Meat/MA

Total Items: 4 Meat/MA Fruit Veg Grain



Reimbursable Meal? Yes



OVS-SFSP Lunch Menu Offered

Does this menu meet SFSP OVS requirement?

Total Components: 4

Meat Fruit/Veg Milk Grain

Total Items: 5

Meat

Fruit

Veg

Milk

Grain



Menu Acceptable? Yes



OVS-SFSP Lunch Meal Menu Offer

Total Components: 2 Meat: Fruit/Veg

Total Items: 3 Meat Fruit Veg



Reimbursable Meal? No



30

Three second to answer if it a reimbursable meal or not?



If this a reimbursable meal?

Total component: 3

Hamburger – 2 oz Grain – 2oz eq Fruit –Mandurian = $\frac{1}{2}$ cup Veg – Broccoli= $\frac{1}{2}$ cup







If this a reimbursable meal?

Total component: 1.5

Vegetable beef -1 oz Fruit -Pear = $\frac{1}{2}$ cup Veg & Tossed Salad = 1 cup







33

Student Selection – SFSP Lunch OVS

If this a reimbursable meal?

Total component: 3 Chicken Stir Fry = 2 oz Grain – 1 oz eq Melon- $\frac{1}{2}$ cup Salad – $\frac{1}{2}$ cup







Student Selection – SFSP Lunch OVS

If this a reimbursable meal?

Total component: 2

Fajita Chicken Loaded-Baked -2oz Potato – $\frac{3}{4}$ cup Salad -1/2 cup Melon – $\frac{1}{2}$ cup



No



35

If this a reimbursable Meal?

Total component: 4

Ę

Burger patty -2oz Mandarin orange 1/2 cup Broccoli -1/2 cup Milk – 1 cup







If this a reimbursable Meal?

Total component: 2 Broccoli Salad $-\frac{1}{2}$ Fruit cocktail $\frac{1}{2}$ cup Milk -1 cup



No



If this a reimbursable Meal?

Total Components: 3

Hamburger patty - 2 oz eq Bun - 2 oz eq Milk = 1 cup







If this a reimbursable Meal?

Total Components: 2

BBQ chicken = 2 oz eq Broccoli = $\frac{1}{2}$ cup Pears = $\frac{1}{2}$ cup



No



If this a reimbursable Meal?

Total Components: 3

Grain = 1 oz eq Grilled Fajita Chicken = 2 oz eq Mixed salad = $\frac{1}{2}$ cup



Yes



If this a reimbursable Meal?

Total Components: 2

Chicken salad = 2 oz eq Tomato = $\frac{1}{2}$ cup



No




If this a reimbursable Meal?

Total Components: 4

Ę

Ranch Parmesan Chicken Pasta Salad = 2 oz. eq M/MA Grain 1 oz. eq Veg = $\frac{1}{4}$ cup Milk = 1 cup



Yes



Questions





This institution is an equal opportunity provider.

Full Non-Discrimination Statement link:

https://mdek12.org/sites/default/files/documents/ocn/usda -nondiscrimination-statement-2016.pdf



Mary Burks

School Support Division, Director mburks@mdek12.org





MISSISSIPPI DEPARTMENT OF EDUCATION

