


Woodland Animal Puzzles RESOURCE


Standard Connection: ELA.L.PK4.1d M.CC.PK4.5a S.LS.PK4.3 PD.FM.PK4.1 PD.FM.PK4.2 TH.CN11a.1.PK



































Grasshoppei



