An Overview of 2018 Mississippi Collegeand Career-Readiness Standards for Science

Summer Sessions 2017

Dr. Jackie Sampsell, Science Specialist

Tanjanikia McKinney, Science Professional Development

Coordinator





State Board of Education Vision and Mission

Vision

To create a world-class educational system that gives students the knowledge and skills to be successful in college and the workforce, and to flourish as parents and citizens

Mission

To provide leadership through the development of policy and accountability systems so that all students are prepared to compete in the global community



State Board of Education Goals 5-Year Strategic Plan for 2016-2021

- All Students Proficient and Showing Growth in All Assessed Areas
- Every Student Graduates High School and is Ready for College and Career
- 3. Every Child Has Access to a High-Quality Early Childhood Program
- 4. Every School Has Effective Teachers and Leaders
- Every Community Effectively Using a World-Class Data System to Improve Student Outcomes
- 6. Every School and District is Rated "C" or Higher



Session Objectives:

The objectives of this session are to:

- learn answers to frequently asked questions (FAQs);
- examine the new science standards introduction;
- compare the old standards to the new standards;
- explore the major dimensions of the science standards;
- investigate a grade-band sample activity to use as a model to plan other lessons;
- use crosswalks to compare previously used teaching strategies to the new standards.




MS CCRS for Science – Research Review

Developed by a team of MS educators (K-College)

Used Resources from the following:

- State models: South Carolina (2014), Alabama (2015), Massachusetts (2016), and Virginia (2010)
- National Research Council's A Framework for K-12 Science Education: Practices, Crosscutting Concepts, and Core Ideas (2012) (informed Next Generation Science Standards-NGSS)




- National Assessment of Educational Progress (NAEP)
- The Trends in International Mathematics and Science Study (TIMSS)
- ACT College- and Career-Readiness (CCR) Benchmarks



MS CCRS for Science – Research Review

A Framework for K-12 Science Education Practices, Crosscutting Concepts, and Core Ideas



A New Vision for Teaching and Learning

- Science for ALL Students
- Coherent Learning

Three Dimensions

- Scientific and Engineering Practices (SEPs)
- Crosscutting Concepts (CCCs)
- Core Ideas (DCIs)



Important Facts:

- The MS CCRS for Science are goals that reflect what a student should know and be able to do.
- This document does not dictate a manner or methods of teaching.
- The standards in this document are not sequenced for instruction and do not prescribe classroom activities, materials, or instruction strategies.
- The standards will be piloted during school year 2017-2018 with full implementation during school year 2018-2019.



MS CCRS for Science - FAQs

How will new standards impact Grades 5, 8, Biology tests?

- The test questions for 2017-2018 will be based on the 2010 MS Science Framework.
- The tests in 2017-2018 will have field-test items from the 2018 MS CCRS for Science.
- The new assessments should be in place beginning in SY 2018-2019. This test will be based on the 2018 MS CCRS for Science. There will be a new blueprint and new items developed.
- The Office of Student Assessment will provide more details as they become available.



MS CCRS for Science - FAQs

What about new science textbooks?

- Year of adoption for science is 2017-2018
- Meetings will begin on the state level in the early fall.
- Local Textbook Coordinators for each district will work with a local selection committee to look at the science textbooks that passes the state committee evaluation. Work with your district textbook coordinator for more information.



Organization of 9-12 Courses

2010 MS Science Framework	2018 MS CCRS for Science
21 Science Courses	13 Science Courses

Courses Retired:

Organic Chemistry, Introduction to Biology, Biology II, Microbiology*, Biomedical Research*, Geology, Astronomy*, Aerospace Studies, Spatial Information Science*, Field Experiences

New Courses:

Foundations of Biology (replaces Introduction to Biology)
Foundations of Science Literacy (inquiry course containing objectives from *ACT College and Career Readiness*Standards)

^{*} Course with asterisk can be offer after 2017-2018 through application process



Resources for Teachers

The resources below will be available for teachers in the following location:

MDE Science Homepage: http://www.mdek12.org/ESE/science

- Crosswalks for grade bands (almost ready to post)
- Materials from the summer 2017 workshops
- Resource Guides will need YOUR help to compile great resources per grade!
- Parent Guides (being discussed)
- Webinars (being discussed for monthly after school sessions)
 - organized by grade band groups)



Science Home Page

http://www.mdek12.org/ESE/science

IN THIS SECTION

Secondary Education

- Staff
- Calendar
 Announcements

Content Areas:

Counseling & Support Services
Advanced Placement
Business & Technology
Career Technology
Career Technology
Career Technology
Career Technology
Compliance and Reporting
Compulsory School Attendance
Contlemacrary Health (9-12)
English Language Arts
Graduation & Course e- Catalog
Mathematics
Physical Education
Science
Social Studies
Standards for Professional Learning
Visus & Performing Arts

Other Links

World Languages

Approved Courses Manual C & I Sharepoint MS Virtual Public School RESA's



Science

The Department of Science, as part of the Office of Elementary Education and Reading, and the Office of Secondary Education, is responsible for providing support to teachers and schools throughout the state in the implementation of the 2010 Science Framework and the transition to the 2018 Mississippi College- and Career-Readiness Standards (MSCCRS) for Science. The staff in the Department of Science develops resources for teachers, delivers statewide and school-based professional development, and supports schools in the alignment of curriculum, instruction, and assessment.

For more information concerning the 2010 Science Framework, the new 2018 MSCCRS for Science, or any other services provided by the Department of Science, please contact Dr. Jackie Sampsell, K-12 Science Specialist, at journesell@mdek12.org or (601) 359-3461.

Professional Development Services

District and school administrators may request on-site professional development by accessing our Regional Service Delivery. Model using the link below:

http://www.northmsec.com/mde-regional-service-delivery-model-information/

Professional Development Staff

Tanjanikia McKinney, Science Professional Development Coordinator, tanjanikia mckinney@mdek12.org

Math and Science Partnerships (MSP)

For more information about the MSP, please contact BeNita Harris, State MSP Director, bonitaharris@mdek12.org or (601) 359

Math and Science Partnerships Program Overview

2010 Mississippi Science Framework

2010 Mississippi Science Framework

Mississippi College- and Career-Readiness Standards for Science (2018)

MS CCRS for Science - Final Approved

Mississippi Science Assessment Programs (MST2 and SATP2 Biology) Resources

Grade 5 and 8 Assessments Biology I SATP Resources

MS Science Educators Listser



MDE Home Page

Home About MDE News

MS Schools

Reports

Public Notices

Careers

Contact Us

Select MDE Office

State Superintendent of Education

•

Mississippi Department of Education Blogs







For information and updates from Dr. Carey Wright, State

Dr. Carev M. Wright

MDE Hot Topics

- Charter Schools
- Early Learning Collaborative Act
- Every Student Succeeds Act (ESSA)
- Graduation Options
- Literacy-Based Promotion
- Mississippi College and Career ready Standards
- Mississippi State Board of Education Strategic Plan
- Reading and State Standards Educator Resources
- State Board of Education Policy Manual

MDE News

MDE Announces Lottery for Special Needs Scholarship Program Applications Jul 07, 2017

Majority of Early Learning Collaborative Students Exit Pre-K Ready for Kindergarten Jul 06, 2017

MDE Sets Community Meeting on the Mississippi Succeeds Student Achievement Plan Jun 26, 2017

MDE Quick Links

- Mississippi State Board of Education Members
- Professional Development Calendar
- Request Professional Development
- EdUpdate
- Family Guides to Student Success
- Mississippi School Superintendents
- Mississippi Board of Education Agenda
- Mississippi Exemplar Units and Lessons
- Mississippi Virtual Public School
- Mississippi E-Learning for Educators
- APA Notification Listsery Signup
- GoSignMeUp Registration
- State, District, and School Report Cards

Scavenger Hunt Explore New Science Standards





Scavenger Hunt Activity

Part One Directions:

- Working in groups at your table, use pages 10-16 of the new science standards (Introduction) to answer the questions in a Kahoot Quiz.
- Go to Kahoot.it. Enter the Game PIN.
- Answer each question, one at a time, as a group. You have 30 – 60 seconds per question.
- Be prepared to share and discuss findings after each question.

Compare Old to New!





Scavenger Hunt Activity

Part Two Directions:

- Working with your group, use the Grade 5 2010 Science Framework pages and the Grade 5 2018 MS CCRS for Science pages.
- Take 5-7 minutes to quickly compare the two documents and make a list of organizational differences on the back or bottom of the pages.
- Be prepared to share and discuss findings.



Out with the Old 2010 MS Science Framework

2010 MS Science Framework Layout (GRADE FIVE)

PHYSICAL SCIENCE

Competency

Content Strand

- 2. Understand relationships of the properties of objects and materials, position and motion of objects, and transfer of energy to explain the physical world.
 - Determine how the properties of an object affect how it acts and interacts.
 (DOK 2)
 - Differentiate between elements, compounds, and mixtures and between chemical and physical changes (e.g., gas evolves, color, and/or temperature changes). (DOK 2)
 - Investigate the motion of an object in terms of its position, direction of motion, and speed. (DOK 2)
 - The relative positions and movements of objects using points of reference (distance vs. time of moving objects)
 - Force required to move an object using appropriate devices (e.g., spring scale)
 - Variables that affect speed (e.g., ramp height/length/surface, mass of object)
 - Effects of an unbalanced force on an object's motion in terms of speed and direction
 - d. Categorize examples of potential energy as gravitational (e.g., boulder on a hill, child on a slide), elastic (e.g., compressed spring, slingshot, rubber band), or chemical (e.g., unlit match, food). (DOK 2)
 - e. Differentiate between the properties of light as reflection, refraction, and absorption. (DOK 1)
 - Image reflected by a plane mirror and a curved-surfaced mirror
 - · Light passing through air or water
 - Optical tools such as prisms, lenses, mirrors, and eyeglasses
 - Describe physical properties of matter (e.g., mass, density, boiling point, freezing point) including mixtures and solutions. (DOK 1)
 - · Filtration, sifting, magnetism, evaporation, and flotation Mass,
 - · density, boiling point, and freezing point of matter
 - Effects of temperature changes on the solubility of substances
 - g. Categorize materials as conductors or insulators and discuss their <u>real life</u> applications (e.g., building construction, clothing, animal covering). (DOK2)

- No grade level/course reference, except the first page of the competencies.
- Document was hard to use & lacked flow.
- Objectives appear as a list and are often not grouped in similar content.
- Bulleted topics under objectives were confusing for teachers.

Objectives



In with the New 2018 MS CCRS for Science

MS CCRS for Science Layout

Disciplinary Core Idea Grade Level: Content Strand GRADE FIVE: Physical Science < P.5.5 Organization of Matter and Chemical Interactions Conceptual Understanding: Matter can be segregated into tiny particles that are too small to see, but can be detected by other methods. These tiny particles are referred to as atoms, which can be combined to form molecules. Substances of the same type exhibit specific properties that can be bbserved and measured. Standard Students will demonstrate an understanding of the physical properties of matter. Obtain and evaluate scientific information to describe basic physical properties of atoms and P.5.5A.2 Collect, analyze, and interpret data from measurements of the physical properties of solids, liquids, and gases (e.g., volume, shape, movement, and spacing of particles). P.5.5A.3 Analyze matter through observations and measurements to classify materials (e.g., powders, metals, minerals, or liquids) based on their properties (e.g., color, hardness, reflectivity, electrical conductivity, thermal conductivity, response to magnetic forces, solubility, or density). P.5.5A.4 Make and test predictions about how the density of an object affects whether the object sinks or floats when placed in a liquid. P.5.5A.5 Design a vessel that can safely transport a dense substance (e.g., syrup, coins, marbles) through water at various distances and under variable conditions. Use an engineering design Performance process to define the problem, design, construct, evaluate, and improve the vessel.* Objectives P = Physical **Engineering Design**

5 = DCI for Grade K-8 (Physical Science: Organizations of Matter

A = first of three standards (A, B, C) under this DCI for Grade 5

and Chemical Interactions)

1 = Performance Objective #1

- Science content is better organized.
- Conceptual understanding is featured before each standard
- Performance objectives are written in complete sentences using SEPs as inquiry verbs.
- Performance objectives contain clear expectations of science concepts & skills required for mastery.
- Engineering Design objectives are marked with an asterisk (*) for K-8.

More Features of the New!





MS CCRS for Science – What is different?

3-5 Grade Band Overview Example

GRADES 3-5 OVERVIEW

Upper elementary is a pivotal time to enhance students' scientific literacy and active engagement in science and engineering practices. Students use their experiences from structured investigations in kindergarten through grade two to begin planning their own investigations to answer scientific questions. Because science foundations created at this level are kex in developing students for college and career readiness, the cultivation of opportunities for inquiry-based activities and experiences that emphasize problem solving and the engineering design process is critical.

The standards for Grades 3-5 have been developed around the following crosscutting concepts or themes:

- Grade 3 Interactions Within an Environment
- Grade 4 Energy and Change
- Grade 5 Interdependence of Systems

Themes for Grades 3-5

In grade three, students are expected to engage in the engineering design process and conduct research and communicate their understanding of each standard in a variety of ways. In grade four, students will observe, research, and conduct investigations to discover patterns related to energy and change in the world around them. In grade five, students will model, provide evidence to support arguments, and obtain and display data about relationships among a variety of systems. As a result of this yearlong study, students will gain content knowledge and tools to provide evidence and support arguments about the ways systems across content areas are interconnected and interdependent.

The seven crosscutting concepts (patterns; cause and effect; scale, proportion, and quantity; systems and system models; energy and matter; structure and function; and stability and change) are strengthened in the appropriate context of the core science content through hands-on instruction in the classroom.

SEPs are in life science, physical science, and Earth and space science. The SEPs are designed so that students may develop skills and apply knowledge to solve real-life problems. While presented as distinct skill sets, the eight practices intentionally overlap and interconnect as students explore the science concepts. Some examples of specific skills students should develop in grades 3-5 are listed below.

- Ask questions to predict how natural or man-made changes in a habitat cause plants and animals to respond in different ways, including hibernating, migrating, responding to light, death, or extinction (e.g., sea turtles, the dodo bird, or nocturnal species).
- Develop and use models to explain the unique and diverse life cycles of organisms other than



MS CCRS for Science – What is different?

9-12 Grade Band Overview Example GRADES 9-12 OVERVIEW

The high school curriculum provides essential preparation for all students in Grades 9-12. This experience should promote the development of adequate scientific knowledge to allow students to make informed, critical choices and to succeed in both the workplace and in postsecondary courses.

Content standards are integrated with scientific and engineering practices (SEPs), cross-cutting concepts, and the use of technology to connect information gathered through scientific investigations with real-world applications and engineering solutions to human problems. The nature of science and historical perspectives are critical to understanding the foundation and processes of science, regardless of the scientific discipline.

The eight SEPs should not be considered a stand-alone set of practices, as previously presented, but rather incorporated throughout the set of content objectives. The SEPs are designed so that students may develop skills and apply knowledge to solve real-life problems. While presented as distinct skill sets, the eight practices intentionally overlap and interconnect as students explore the science concepts.

The core science content utilizes hands-on classroom instruction to reinforce the seven crosscutting concepts (i.e., patterns; cause and effect; scale, portion, and quantity; systems and system models; energy and matter; structure and function; and stability and change).

The National Academies' (2012) research-based findings state that "the actual doing of science or engineering can pique students' curiosity, capture their interest and motivate their continued study..." (p. 42). Science curricula should actively engage students in learning through scientific investigations. At least 30% of the course should be dedicated to laboratory experiences, including, but not limited to:

- field studies and field trips
- manipulatives and model
- guided experimentation

MS CCRS for Science – What is different?

9-12 Statement about SEPs for Inquiry and Laboratory Extensions

Overarching (start to finish) SEPs for Inquiry Extension of Labs

Ask questions to generate hypotheses for scientific investigations based on empirical evidence and observations and/or ask questions to **clarify or refine** models, explanations, or designs.

Plan and conduct controlled scientific investigations to produce data to answer questions, test hypotheses and predictions, and develop explanations or evaluate design solutions, which require the following:

- o Identify dependent and independent variables and appropriate controls.
- Select and use appropriate tools or instruments to collect data, and represent data in an appropriate form.
- O Analyze and interpret various types of data sets, using appropriate mathematics, in order to verify or refute the hypothesis or determine an optimal design solution.
- o Construct an explanation of observed relationships between variables.
- o Communicate scientific and/or technical information in various formats.

The Three Dimensions – Very Important Info!



Major Dimensions of the MS CCRS for Science

Science and **Engineering Practices**

(These represent a more complete, holistic and accurate view of scientific activity.)

- Ask questions and define problems
- Develop and use models
- Plan and conduct investigations
- Analyze, interpret, graph, and present data
- Using mathematical and computational thinking
- Construct explanations and design solutions
- Engage in scientific argument from evidence
- Obtain, evaluate, and communicate information

Disciplinary Core Ideas

(This is the organization of the three content strands for Grades K-8.)

Life Sciences

- 1. Hierarchical Organization
- 2. Reproduction and Heredity
- Ecology and Interdependence
- 4. Adaptations and Diversity

Physical Sciences

- Organization of Matter and Chemical Interactions
- 6. Motions, Forces, and Energy

Earth and Space Science

- Earth's Structure and History
- 8. Earth and the Universe
- 9. Earth Systems and Cycles
- 10. Earth's Resources

OMDE - Office of Secondary Education

Crosscutting Concepts

(These are the unifying concepts across all science content strands.)

- Patterns
- Cause and effect:
 Mechanism and explanation
- Scale, proportion, and quantity
- Systems and system models
- Energy and matter: Flows, cycles, and conservation
- Structure and function
- Stability and change



Example of SEP from a Performance Objective

Grade 5: Physical Science
DCI: P.5.5 Organization of Matter
and Chemical Interactions

P.5.5A.4 Make and test predictions about how the density of an object affects whether the object sinks or floats when placed in a liquid.

Science and Engineering Practices

(These represent a more complete, holistic and accurate view of scientific activity.)

- Ask questions and define problems
- Develop and use models
- Plan and conduct investigations
- Analyze, interpret, graph, and present data
- Using mathematical and computational thinking
- Construct explanations and design solutions
- Engage in scientific argument from evidence
- Obtain, evaluate, and communicate information



©MDE - Office of Secondary Education



MS CCRS for Science – Crosscutting Concepts

Density of Objects – Sink or Float

- Addresses the "fragmented" approach to science lessons especially in K-8 (i.e., unit on ecosystems, then motion, then weather – What are the connections?)
- Helps the students see connections between ideas within a discipline and between different disciplines
- For the previous objective of whether objects would sink or float, students should see Patterns (below), and also Cause and Effect crosscutting concepts (there may be others).

K-2	3-5	6-8	9-12
Patterns: Observed patter Patterns in the natural and human designed world can be observed, used to describe phenomena, and used as evidence.	Similarities and differences in patterns can be used to sort, classify, communicate and analyze simple rates of change for natural phenomena and designed products. Patterns of change can be used to make predictions. Patterns can be used as	Classification and prompt questions about relationship Macroscopic patterns are related to the nature of microscopic and atomic-level structure. Patterns in rates of change and other numerical relationships can provide information about natural and human designed systems. Patterns can be used to identify cause and effect relationships. Graphs, charts, and images can be used to identify patterns in data.	Different patterns may be observed at each of the scales at which a system is studied and can provide evidence for causality in explanations of phenomena. Classifications or explanations used at one scale may fall or need revision when information from smaller or larger scales is introduced; thus requiring improved investigations and experiments. Patterns of performance of designed systems can be analyzed and interpreted to reengineer and improve the system. Mathematical representations are needed to identify some patterns.
evidence to support an explanation.	patierns in data.	Empirical evidence is needed to identify patterns.	



Challenge: Rework your lessons using SEPs

To begin piloting the new standards – we have to do several things.

- (1) Take inventory of what lessons you currently have. Investigate how to rewrite or tweak to fit the new standards and objectives.
- (2) Embed science and engineering practices (SEPs) into your lessons as a means of building an understanding of key concepts.
- (3) Build inquiry skills into lessons especially safety rules! Safety is first Always!
- (4) Don't forget experimental design processes! (hypothesis, controls, independent and dependent variables). Allow students to design and conduct investigations.



Challenge: Rework your lessons using CCCs

As you look critically at your current lessons, don't forget the crosscutting concepts!

- Support students in making connections to the Cross Cutting Concepts.
- Put descriptions of Crosscutting Concepts on bulletin boards in grade friendly language.
- Encourage students to reflect at the end of class in notebooks.
- Exit Slip "My connection today"
 Ask students to provide evidence of a Crosscutting Concept that they used in the day's lesson (does not have to be every day but you get the idea...)

Science and Engineering Practices Quiz






Science and Engineering Practices An Activity

Directions:


- Each person has a handout with the eight (8) science and engineering practices (SEPs).
- You will be shown a picture and given a brief description (if needed).
- Select one practice that immediately comes to mind.
- Remember: More than one SEP may go with a picture.




















Write a statement summarizing the relationship between temperature and germination of pumpkin seeds. Predict the rate of germination of pumpkin seeds at 50 degrees Celsius.

Effect of Soil Temperature on the Germination Rate of Pumpkin Seeds

Soil Temperature	Germination Rate (%)			Average Germination
(°C)	X	X	X	X Rate (%)
20	60	64	70	65
24	75	78	82	78
28	86	84	83	84
32	69	65	63	66





Engineering Design Process

The asterisk* performance objectives

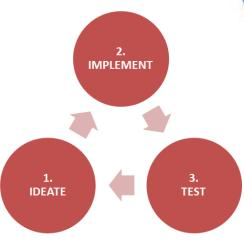




Engineering Design Process

 A series of steps that engineers use to guide them as they solve problems.









Engineering Design Process

Engineering Design Process

 A series of steps that engineers use to guide them as they solve problems.

Ask nagine Improve Plan Create Make it! Try it out.

Writing Process

 A series of steps that authors use to guide them as they create pieces of writing.





Example of Engineering Design

Example:

E.K.8B.3 Develop a device (i.e., umbrella, shade structure, or hat) which would reduce heat from the sun (temperature) using an engineering design process to define the problem, design, construct, evaluate, and improve the device.*



Planning



Building Model



Example of Engineering Design





Testing Structure and Collecting Data



Communicating Results



Example of Engineering Design

Video clip:

https://betterlesson.com/lesson/resource/ e/3292580/a-place-in-the-shade-3mp4?from=resource_title

Physical Science Activities K-2, 3-5, 6-8, Biology





Our focus today will be physical sciences.

- You will play the role of the students and will conduct simple investigations that matches at least one objective in the grade-band.
- (Sorry we don't have an activity for every grade/course! You can get ideas (we hope) by working with your group. Think about how you can adapt the teaching strategies for your own lessons/topics.)



For the K-2 Group:

P.K.5A Students will demonstrate an understanding of the solid and liquid states of matter.

P.K.5A.2 Describe and compare the properties of different materials (e.g., wood, plastic, metal, cloth, paper) and classify these materials by their observable characteristics (visual, aural, or natural textural) and by their physical properties (weight, volume, solid or liquid, and sink or float).



Physical Science Activity K-2 Group

For the K-2 Group:

P.2.5 Students will demonstrate an understanding of the properties of matter.

- **P.2.5.1** Conduct a structured investigation to collect, represent, and analyze categorical data to classify matter as solid, liquid, or gas. Report findings and describe a variety of materials according to observable physical properties (e.g., size, color, texture, opacity, solubility).
- **P.2.5.2** Compare and measure the length of solid objects using technology and mathematical representations. Analyze and communicate findings.
- **P.2.5.3** Compare the weight of solid objects and the volume of liquid objects. Analyze and communicate findings.




Physical Science Activity K – 2 Group


K-2 could start the lesson with something like:

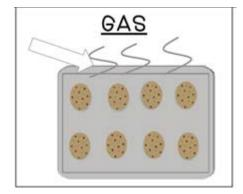
Look around the room and write down 5 items that take up space and have mass.

What is matter?

What are our three states of matter?









Physical Science Activity 3-5 Group

For the 3-5 Group:

P.3.5 Students will demonstrate an understanding of the physical properties of matter to explain why matter can change states between a solid, liquid, or gas dependent upon the addition or removal of heat.

P.3.5.2 Develop and use models to communicate the concept that matter is made of particles too small to be seen that move freely around in space (e.g., inflation and shape of a balloon, wind blowing leaves, or dust suspended in the air).



Physical Science Activity 3-5 Group

P.5.5A Students will demonstrate an understanding of the physical properties of matter.

P.5.5A.2 Collect, analyze, and interpret data from measurements of the physical properties of solids, liquids, and gases (e.g., volume, shape, movement, and spacing of particles).

P.5.5CStudents will demonstrate an understanding of the difference between physical and chemical changes.

- **P.5.5C.1** Analyze and communicate the results of chemical changes that result in the formation of new materials (e.g., decaying, burning, rusting, or cooking).
- **P.5.5C.2** Analyze and communicate the results of physical changes to a substance that results in a reversible change (e.g., changes in states of matter with the addition or removal of energy, changes in size or shape, or combining/separating mixtures or solutions).



Physical Science Activity 3-5 Group; 6-8 Group

After students learn physical properties of matter, they began to explore chemical properties of matter.

The following video was made by a student.

Maybe engage students with something like...

Video link:

https://www.youtube.com/watch?v=WGYJWhj7ePU



Physical Science Activity 3-5 Group; 6-8 Group

Is it Physical or Chemical?



























Physical Science Activity 6-8 Group

For the 6-8 Group:

P.7.5A Students will demonstrate an understanding of the physical and chemical properties of matter.

P.7.5A.3 Compare and contrast chemical and physical properties (e.g., combustion, oxidation, pH, solubility, reaction with water).



Physical Science Activity 6-8 Group

For the 6-8 Group:

P.7.5D Students will demonstrate an understanding of chemical formulas and common chemical substances to predict the types of reactions and possible outcomes of the reactions.

- **P.7.5D.1** Analyze evidence from scientific investigations to predict likely outcomes of chemical reactions.
- P.7.5D.2 Design and conduct scientific investigations to support evidence that chemical reactions (e.g., cooking, combustion, rusting, decomposition, photosynthesis, and cellular respiration) have occurred.
- **P.7.5D.3** Collect, organize, and interpret data using various tools (e.g., litmus paper, pH paper, cabbage juice) regarding neutralization of acids and bases using common substances.



Physical Science Activity 3-5 Group; 6-8 Group

Student will begin to study chemical reactions by Grade 7.

Maybe introduce these lessons with something like this...

Video link:

https://www.youtube.com/watch?v=aKPoQYevoLs



Physical Science Activity Biology

For the Biology Group:

BIO.1B Students will analyze the structure and function of the macromolecules that make up cells.

- **BIO.1B.1** Develop and use models to compare and contrast the structure and function of carbohydrates, lipids, proteins, and nucleic acids (DNA and RNA) in organisms.
- **BIO.1B.2** Design and conduct an experiment to determine how enzymes react given various environmental conditions (i.e., pH, temperature, and concentration). Analyze, interpret, graph, and present data to explain how those changing conditions affect the enzyme activity and the rate of the reactions that take place in biological organisms.



Physical Science Activity Biology

Biomolecules from Amoeba Sisters

https://www.youtube.com/watch?v=YO244P1e9QM

A short video made by a student about enzyme activity.

Video link:

https://www.youtube.com/watch?v=9mr1g7xhlLc

Physical Science Activities





K-2 Group – Physical Properties

Bag of Matter, Cup of Water, Bag of Tools to Investigate the matter on the table by using the bag of tools; Record observations on your sheet.

 How could you change this activity to better teach your grade lessons?





3-5 Group – 3 activities:

- (1) Matter and Tool bags Investigate physical properties; 3 states of matter; find volume of a solid and irregular solid
- (2) Investigate physical properties of unknown substances
- (3) Investigate chemical properties gas production [Unknowns: 1 = cane sugar; 2 = baking powder; 3 = sand; 4 = sea salt]
- How could you change this activity to better teach your grade lessons?



What SEP would this represent?







Gases take up space and have mass!







Can you find three phases of matter?





Is this physical or chemical?





Physical Science Activity Grades 6-8

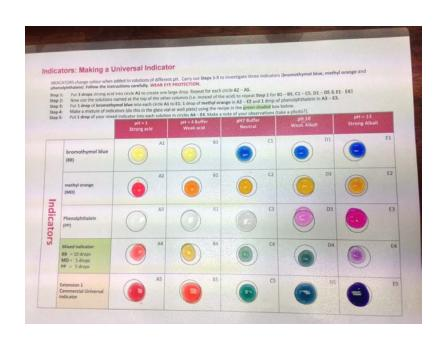
6-8, HS Physical Science Group: 2 Activities

- (1) Chemical and physical changes Physical dissolving only; Chemical color change, bubbles
- (2) Neutralization— Red cabbage indicator was the control add cream of tartar to one plate and detergent to another
- How are acid, base, and pH concepts used in this activity?
- How could you change this activity to better teach your grade lessons?



Physical Science Activity Group Reports

6-8 and High School Chemistry, Physics Group







Physical Science Activity Biology

Biology – 2 Activities:


- (1) Organic molecules Construct simple models and answer questions about 4 types (proteins, carbohydrates, nucleic acids, lipids)
- (2) Enzyme activity Pineapple (raw, canned) with Jello; Liver (cooked, raw) with hydrogen peroxide (H₂O₂) plus water Purpose of raw + water? Purpose of repeating cups 1 and 4?

What is the enzyme and substrate in each?



Physical Science Activity Group Reports

High School Biology Group







Reflection for ALL Groups:

- Did the activity match the objective?
- What SEP(s) did you use while performing the activities?
 - What would students need to know prior to the activity (tools, content, safety)?
- Brainstorm! What other ideas did you come up with?

Science and Engineering Practices

(These represent a more complete, holistic and accurate view of scientific activity.)

- Ask questions and define problems
- Develop and use models
- Plan and conduct investigations
- Analyze, interpret, graph, and present data
- Using mathematical and computational thinking
- Construct explanations and design solutions
- Engage in scientific argument from evidence
- Obtain, evaluate, and communicate information



MS CCRS for Science—Progression from K-12 Physical Science

Progression for Disciplinary Core Idea: Organization of Matter

Ideas build through the grade levels to become successively more sophisticated.

Highest level

By the end of Physical Science or Chemistry

By the end of 7th grade

By the end of 5th grade

By the end of 2nd grade

Atomic Structure Model – investigate atomic structure using periodic table and predict bonding through reactions

Atomic/Molecular Model – explore the physical and chemical properties through changes using reactions

Particle Model –investigate physical properties of matter (volume, shape, movement, spacing of particles)

Macroscopic Model – classify matter as solid, liquid, or gas



MS CCRS for Science— What is different?

Progression for Life Science – Grades 6, 7, 8

Topics in Grade 6 Life Science

Cell Structure and Function
Interactions of Organisms with Environment
Classification tools/Characteristics of major kingdoms

Topics in Grade 7 Life Science

Cycling of matter through living systems

Photosynthesis and aerobic and anaerobic respiration

Topics in Grade 8 Life Science

Mitosis and Meiosis
Genetics and principles of heredity
DNA and Chromosomes

©MDE - Office of Secondary Education

Ideas for Lesson Planning K-12





Ideas for Lesson Planning

Content:

Which is more effective – provide information (notes) prior to activity or after?

Does it make a difference?

Student take and make notes during activity – report out and clarify misunderstandings



Ideas for Lesson Planning

What is a 5E Lesson Plan?

- Supports inquiry/SEP-based instruction
- Allows students to make discoveries and to process new skills in an engaging way
- Students are learning and more knowledgeable about their own metacognition because they are coached along and not just listening to teachers lecturing.
- Teacher's role is to facilitate and support students as they build new knowledge.



Ideas for Lesson Planning

Let's watch a clip explaining using 5E lesson planning techniques.

https://www.youtube.com/watch?v=IQzQumJmJv8

The information in this video is copyrighted and has restrictions – you can use lessons in your classroom or teacher training but can't be used, posted, or used in money making ventures!



How to plan innovative lessons

Let's watch a clip with younger students showing the teacher checking for understanding, a 5E concept – Explain.

https://betterlesson.com/lesson/resource/3256830/conferencing-with-students-mov

The information in this video is copyrighted and has restrictions – you can use lessons in your classroom or teacher training but can't be used, posted, or used in money making ventures!



Ideas for Lesson Planning

The Five E's are:

- Engage
- Explore
- Explain
- Elaborate
- Evaluate

Challenge: Research science lessons that utilize 5Es.

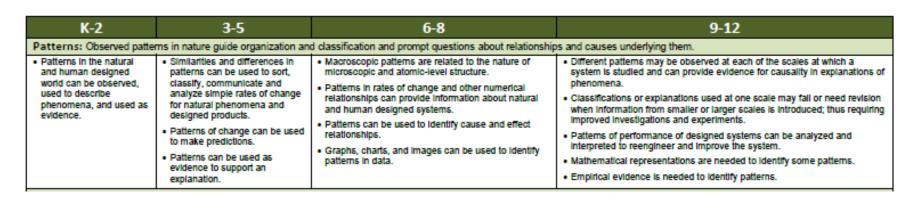
Try to begin incorporating these proven techniques when you plan for next year.



MS CCRS for Science – Crosscutting Concepts

Physical Properties

- Addresses the "fragmented" approach to science lessons especially in K-8 (i.e., unit on ecosystems, then matter, then types of rocks – What are the connections?)
- Helps the students see connections between ideas within a discipline and between different disciplines

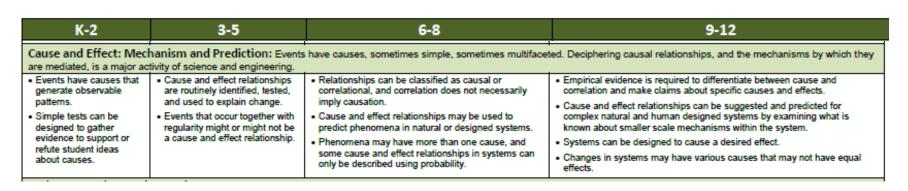




MS CCRS for Science – Crosscutting Concepts

Physical and Chemical Changes

- Cause and Effect relationships may be used to predict phenomena in natural or designed systems.
- A change to the molecular or compound structure has a cause that could effect the substance by forming a new substance.





MS CCRS for Science – Crosscutting Concepts

Organic Molecules and Enzymes

Structure and Function and Stability and Change

K-2	3-5	6-8	9-12
Structure and Function	: The way an object is shaped or s	tructured determines many of its properties and function	ns.
different substructures, which can sometimes be observed. substructures have shapes and parts that serve functions		Complex and microscopic structures and systems can be visualized, modeled, and used to describe how their function depends on the shapes, composition, and relationships among its parts; therefore, complex natural and designed structures/systems can be analyzed to determine how they function. Structures can be designed to serve particular functions by taking into account properties of different materials, and how materials can be shaped and used.	 Investigating or designing new systems or structures requires a detailed examination of the properties of different materials, the structures of different components, and connections of components to reveal its function and/or solve a problem. The functions and properties of natural and designed objects and systems can be inferred from their overall structure, the way their components are shaped and used, and the molecular substructures of its various materials.
Stability and Change:	For both designed and natural syst	ems, conditions that affect stability and factors that cont	rol rates of change are critical elements to consider and understand.
Some things stay the same while other things change. Things may change slowly or rapidly.	Change is measured in terms of differences over time and may occur at different rates. Some systems appear stable, but over long periods of time will eventually change.	Explanations of stability and change in natural or designed systems can be constructed by examining the changes over time and forces at different scales, including the atomic scale. Small changes in one part of a system might cause large changes in another part. Stability might be disturbed either by sudden events or gradual changes that accumulate over time. Systems in dynamic equilibrium are stable due to a balance of feedback mechanisms.	Much of science deals with constructing explanations of how things change and how they remain stable. Change and rates of change can be quantified and modeled over very short or very long periods of time. Some system changes are irreversible. Feedback (negative or positive) can stabilize or destabilize a system. Systems can be designed for greater or lesser stability.



Physical Science Activity

Name:					86
Why Does Matter Matter?					
solids	volume	container	matter	ice	juice
gases	mass	atoms	chair	oxygen	melting
liquids	shape	space	milk	helium	
choose a	word from the box	to complete each	sentence.		
The three basic properties of matter are					
		, and			
. All I	matter is made up o				
. Vol	ume is the amount	of	tr	nat matter takes u	р.
. Ma	ss is the amount of		an o	bject has.	
5. Liquids take the shape of their					
		do not hav	e a definite sha	pe or volume.	
<u> </u>		do not have	a definite shape	e, but they do hav	e a definite volume.
. –		have a def	Inito chano and	luelues e	
. A_		and		are examp	iles of solids.
0		and		are example:	of liquids.
1		and		are example:	of gas.
2. Soli	d ice is	w	nen it is changin	g into a liquid.	



OR





A marshmallow is cut in half.

Physical Science Activity

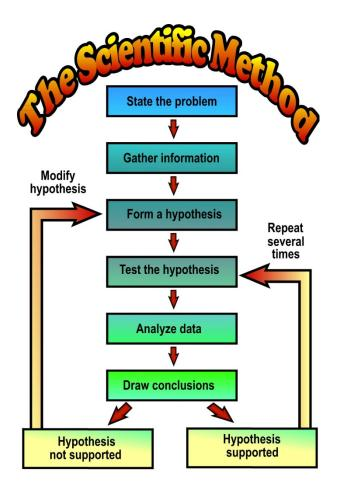
F	PHYSICAL AND CHEMICAL PROPERTIES AND CHANGES				
Name Key Key					
1. obse	SICAL PROPERTY served with seases armined without destroying matter	CHEMICAL PROPERTY 1. indicates how a substance reacts with something else 2. matter will be changed into a new substance after the reaction			
Identi	Identify the following as a chemical (C) or physical property (P):				
	blue color density	8. melting point 9. reacts with water 10. hardness 11. boiling point 12. Inster 13. odor 14. reacts with air			
1. a	YSICAL CHANGE a change in size, shape, or state no new substance is formed	CHEMICAL CHANGE 1. a change in the physical and chemical properties 2. a new substance is formed			
Part A	fify the following as physical (P) or chemical (1. NaCl (Table Salt) dissolves in water. 2. Ag (Silves) armitises. 3. An apple is cut. 4. Heat changes H ₀ to steam. 5. Baking so do reacts to vinger. 6. Fe (Irou) rusts. 7. Alcohol evaporates . 8. Ice melts. Physical and Chemic A va recognize the chemical and physical changes that hap	9. Milk sours. 10. Sugar dissolves in water. 11. Wood rots. 12. Pancalses cook. 13. Grass grows. 14. A tire is inflated. 15. Food is digested. 16. Paper towal absorbs water. cal Changes			
someth	hing looks, but haven't made a new substance, a physics en changes into another substance, a chemical change (l change (P) has occurred. If the substance			
1.	An ice cube is placed in the sun. Later there is a pudd	le of water. Later still the puddle is gone.			
2.	Two chemical are mixed together and a gas is produce	h.			
3.	A bicycle changes color as it rusts.				
4.	A solid is crushed to a powder.				
5.	Two substances are mixed and light is produced.				
6.	A piece of ice melts and reacts with sodium.				
7.	Mixing salt and pepper.				
8.	Chocolate syrup is dissolved in milk.				
9.	A marshmallow is toasted over a campfire.				



OR



New Approaches to Scientific Methods



Science and Engineering Practices Planning and **Developing and Carrying Out Using Models** Investigations Asking and Analyzing and **Answering** Interpreting Data Questions Obtaining, Using Evaluating, and Mathematics and Communicating Computational **Thinking** Information Constructing **Engaging in Explanations and Argument from** Designing **Evidence** Solutions



Mississippi CCRS for Science An Analogy

An Analogy MS CCR for Science: Making a Cake



Final Cake (Student Knowledge and Understanding)



Tools & Techniques (Science & Engineering Practices)



Ingredients (Core Ideas - Content)



Frosting (Icing)
(Crosscutting
Concepts) 83

Work in Grade Bands Planning by Using the Crosswalks





Crosswalk Inquiry Strand

Crosswalk 2010 MS Science - 2018 MS CCRS for Science Inquiry Strand Grade 5

2010 MS Framework G5 - Inquiry	2018 MS CCRS for Science - all grades and courses
Competency 1. 1. Develop and demonstrate an understanding of scientific inquiry using process skills.	All Inquiry skills will be taught in the appropriate performance objectives in the new standards. Students will use various Science
1a.Form a hypothesis, predict outcomes, and conduct a fair investigation that includes manipulating variables and using experimental controls. 1b.Distinguish between observations and inferences. 1c. Use precise measurement in conjunction with simple.	and Engineering Practices (SEPs) to learn the content. All science skills should be included as needed.
tools and technology to perform tests and collect data. • Tools (English rulers [to the nearest one-sixteenth of an inch], metric rulers [to the nearest millimeter], thermometers, scales, hand lenses, microscopes, balances, clocks, calculators, anemometers, rain gauges, barometers, hygrometers) • Types of data (height, mass, volume, temperature, length, time, distance, volume, perimeter, area)	
1d. Organize and interpret data in tables and graphs to construct explanations and draw conclusions.	
1e.Use drawings, tables, graphs, and written and oral language to describe objects and explain ideas and actions.	
1f.Make and compare different proposals when designing a solution or product.	
1g.Evaluate results of different data (whether trivial or significant).	
1h. Infer and describe alternate explanations and predictions.	

Grade 5 Science Crosswalk 1 of 9



Crosswalks – K-8, Biology

Crosswalk 2010 MS Science - 2018 MS CCRS for Science Physical Science Grade 5

2010 MS Framework G5 – Physical Science	2018 MS CCRS for Science G5 – Physical Science Topics
Competency 2. Understand relationships of the	
properties of objects and materials, position and	
motion of objects, and transfer of energy to	Standard statements are in bold font below.
explain the physical world.	
2a. Determine how the properties of an object	See P.5.5A below
affect how it acts and interacts.	
2b. Differentiate between elements, compounds,	P.5.5C Students will demonstrate an understanding of the difference between physical and
and mixtures and between chemical and physical	chemical changes.
changes (e.g., gas evolves, color, and/or	P.5.5C.1 Analyze and communicate the results of chemical changes that result in the formation of
temperature changes).	new materials (e.g., decaying, burning, rusting, or cooking).
	P.5.5C.2 Analyze and communicate the results of physical changes to a substance that results in a
	reversible change (e.g., changes in states of matter with the addition or removal of energy, changes
	in size or shape, or combining/separating mixtures or solutions).
	P.5.5C.3 Analyze and interpret data to support claims that when two substances are mixed, the total
	weight of matter is conserved.
2c. Investigate the motion of an object in terms of	P.5.6 Students will demonstrate an understanding of the factors that affect the motion of an
its position, direction of motion, and speed.	object through a study of Newton's Laws of Motion.
• The relative positions and movements of objects	P.5.6.1 Obtain and communicate information describing gravity's effect on an object.
using points of reference (distance vs. time of	P.5.6.2 Predict the future motion of various objects based on past observation and measurement of
moving objects)	position, direction, and speed.
Force required to move an object using	P.5.6.3 Develop and use models to explain how the amount or type of force, both contact and non-
appropriate devices (e.g., spring scale)	contact, affects the motion of an object.
 Variables that affect speed (e.g., ramp 	P. 5.6.4 Plan and conduct scientific investigations to test the effects of balanced and unbalanced
height/length/surface, mass of object)	forces on the speed and/or direction of objects in motion.
Effects of an unbalanced force on an object's	P. 5.6.5 Predict how a change of force, mass, and/or friction affects the motion of an object to
motion in terms of speed and direction)	convert potential energy into kinetic energy.
	P. 5.6.6 Design a system to increase the effects of friction on the motion of an object (e.g., non-slip
	surfaces or vehicle braking systems or flaps on aircraft wings). Use an engineering design process to
	define the problem, design, construct, evaluate, and improve the system.*

86



Crosswalk for Inquiry Strand

Challenge 1:

- Students' science skills are very important [e.g., use of tools, experimental design (variables of experiments), collecting and organizing data, graphing, reading data and graphs]
- How do we incorporate the concepts into the K-12 lessons for the new standards?



Crosswalk Challenge

K-12

Challenge 2:

- Spend time with fellow grade band teachers and discuss the crosswalks
- Write down major changes for your grade/courses
- Brainstorm with others ideas on how to teach at least one standard (or at least a couple of performance objectives).
- Share Ideas with entire group



Contact Information

For more Information:

Jackie Sampsell, Ed.D. K-12 Science Specialist Office of Secondary Education jsampsell@mdek12.org 601-359-2605

Tanjanikia McKinney
Professional Development Coordinator
Office of Professional Development, Science
tanjanikia.mckinney@mdek12.org
601-421-7585

