# 2022-2023 School Improvement Overview

#### Sonja J. Robertson, Ph.D.

**Executive Director, School Improvement** 





mdek12.org

Date: October 31, 2022

## VISION

To create a world-class educational system that gives students the knowledge and skills to be successful in college and the workforce, and to flourish as parents and citizens

## MISSION

To provide leadership through the development of policy and accountability systems so that all students are prepared to compete in the global community



**ALL** Students Proficient and Showing Growth in All Assessed Areas

**EVERY** School Has Effective Teachers and Leaders

4

**EVERY** Student Graduates from High School and is Ready for College and Career

**EVERY** Community Effectively Uses a World-Class Data System to Improve Student Outcomes

**5** 00

**EVERY** Child Has Access to a High-Quality Early Childhood Program

**EVERY** School and District is Rated "C" or Higher





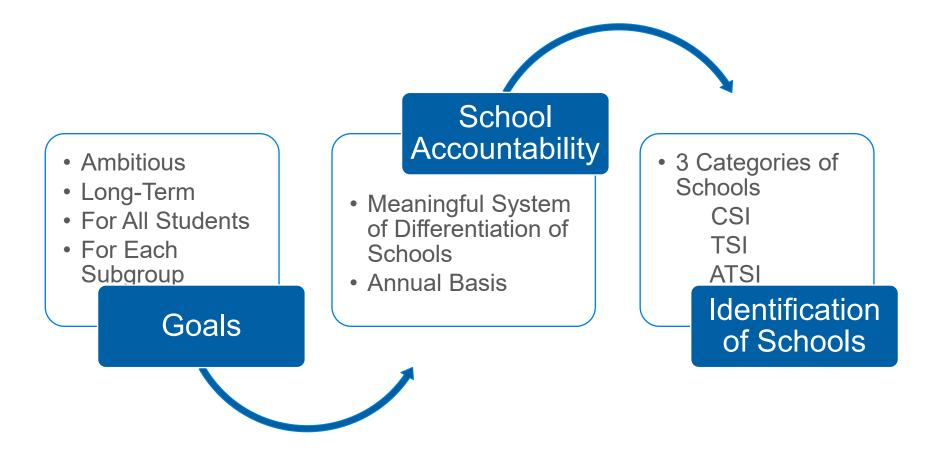
- Review of School Improvement Context
- Review of Identification and Exit Criteria
- Overview of 2022-2023 Identification and Exit Information
- Next Steps







#### Intersection of School Improvement & Accountability





#### **Communication Timeline**

- September. 29: 2021-22 district and school grades became <u>official</u> upon approval from the Mississippi State Board of Education
- October 27: 2022 Accountability Heat Map shared with Mississippi State Board of Education
- October 27: MDE Plan of Support for Failing Districts Shared with the Mississippi State Board of Education



- October 28: 2022-2023 School Identifications Released to School Districts
- October 31: Overview of School Improvement Identification and Exit Webinar



- Consistent with the recommendation of the Accountability Task
  Force
- Data Years for School Improvement identification in Fall 2022 were 2017-18, 2018-19, and 2021-22 for CSI and ATSI schools
- Delayed the requirement for more rigorous options (MROs) for CSI schools and the ATSI to CSI escalation for at least 1 year this will affect schools re-identified in the Fall of 2023.
- Identifications will be back "on-cycle" Fall 2023



- ED requires the SEA, in accordance with section 1111(d)(2)(C) of ESEA, to identify any subgroup that is performing as poorly as the schools identified for CSI, as ATSI using the same methodology.
- The MDE will now use 3 years of data to identify CSI schools including schools identified in the fall of the 2022-2023 school year which aligns with the way ATSI schools are currently identified.



## Identification/Exit



#### **Identification of Schools**

#### **CSI-** Comprehensive Support and Improvement

- Grad Rate 67% or below
- Lowest 5% Title I Schools (based on 3 years of data)
- Non-exiting ATSI Schools (Fall 2023)

#### **TSI - Targeted Support and Improvement**

Consistently Underperforming Subgroup

#### **ATSI – Additional Targeted Support and Improvement**

• Lowest Performing Subgroup (subgroup performing like the lowest 5% of Title I schools)

#### SAR – Schools At Risk

Failing School



#### **Exit Criteria for Schools - MDE Approved ESEA Addendum**

#### **CSI-** Comprehensive Support and Improvement

- Grad rate above 67%
- Performance above lowest 5% of Title I Schools, and
- Any increase in accountability score
- (Non-Exiting ATSI) Average subgroup performance (3-year avg) above the bottom 5% Title I schools (Beginning Fall 2023)

#### **TSI - Targeted Support and Improvement**

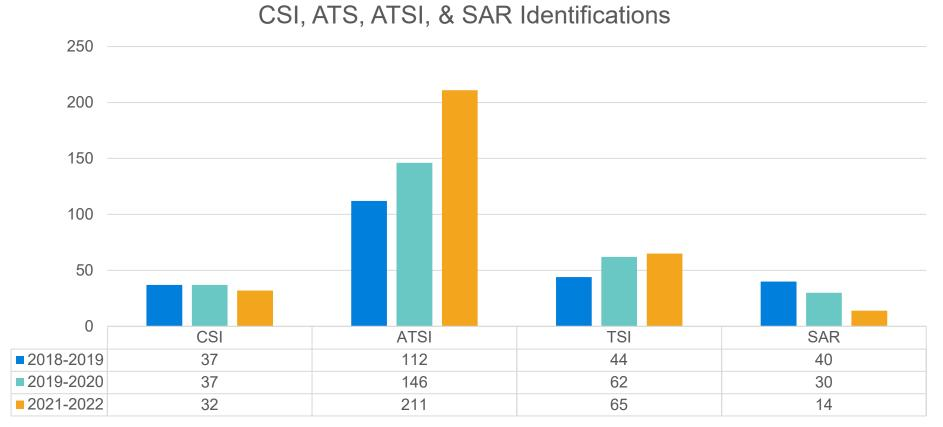
- Does not meet identification criteria
- 3-year average growth in subgroup proficiency exceeds target proficiency growth rate projected for the same statewide subgroup

#### **ATSI – Additional Targeted Support and Improvement**

- Subgroup performance above all students' subgroup in Title I schools
- Any increase in accountability score subgroup comparison against prior year
- SAR Schools At Risk
  - No longer failing



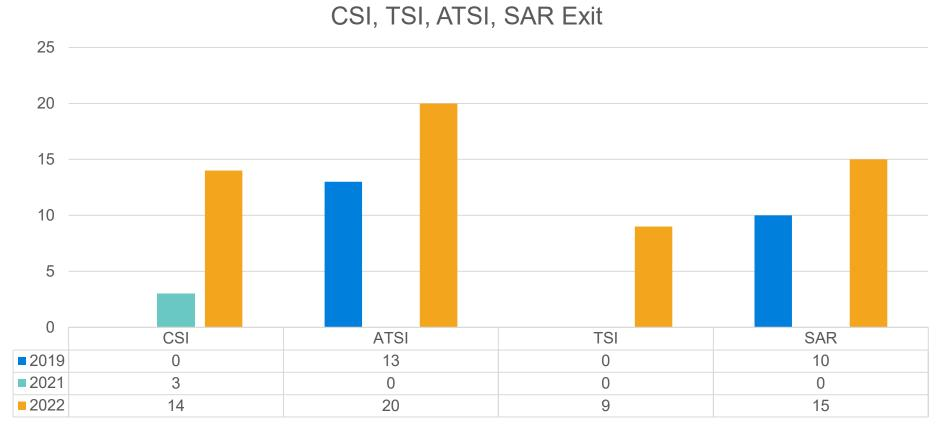
#### Year by Year Identification Comparison



■ 2018-2019 ■ 2019-2020 **■** 2021-2022



#### Year by Year Exit Comparison



**2019 2021 2022** 



#### CSI TSI ATSI Summary Data

• contains information for each identified school (CSI, TSI, and ATSI)

#### ATSI Data

- contains information about each school/subgroup and the criteria for ATSI identification
  - The ATSI Cut-score is 264 for 600/700-point schools
  - The ATSI Cut-score is 503 for 1000-point schools

#### TSI Ranking and Exiting Data

Contains information about each school/subgroup and the criteria for TSI identification and Exit

#### District Detail Data

Specific to individual districts – Contains data for subgroups (2017-18, 2018-19, and 2021-2022)



#### Subgroups





- Title IA Schools
- 3-year Average (2017-18, 2018-19, and 2021-2022 Accountability Data)
- Bottom 5% Identified as CSI
- No Graduation Rate Schools Were Identified This Year



#### **TSI Calculations**

- Schools that meet the n-count for each component of the 700 and 1000-point scale are determined (600-point schools are included)
- The bottom 50% of those schools are identified based on subgroup scores
- The bottom 25% referenced are then flagged for both gap and improvement for each subject and for each subgroup
- The schools that flag for gap and improvement in at least one subject and in at least one subgroup get put together in one list and rank ordered
- The bottom 5% are identified as TSI based on overall subgroup performance (subgroup accountability score)



- For each of the 3 years, schools that meet the n-count for each component of the 700 and 1000-point scale are determined (600-point schools are included)
- For schools that meet the minimum n-size criteria, the 3-year average overall score for subgroups is calculated
- The 3-year overall average for the "All students" subgroup is calculated for Title IA schools and the bottom 5% are identified to determine the cut-score (the top of the bottom 5% of Title IA schools)
- Any school that has one or more subgroups with a 3-year average at or below the cut-score is identified for ATSI



20

• CRITERIA 1: Subgroup performance is above the "All Students" subgroup for Title I Schools

• CRITERIA 2: <u>Any</u> increase in accountability score – (*subgroup comparison* against *prior year*)

 Subgroup score is calculated since subgroups do not receive accountability scores and ratings.



#### 2022 Subgroup Cut-Score for All Subgroup

21

- 600/700 Point Schools 264
- 1000 Point Schools 503

3-Yr. Subgroup Avg is Above Cut Score – Criteria 1 Met

3-Yr. Subgroup Avg is at or Below Cut Score-Criteria 1 not Met



#### 2022 Subgroup Cut Score for All Subgroup

22

- 600/700 Point Schools 264
- 1000 Point Schools 503

Current Yr. Subgroup Score Above Prior Year – Criteria 2 Met

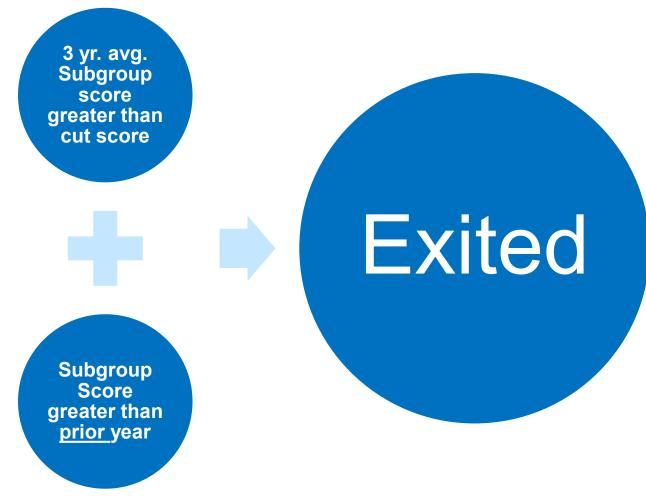
> Current Yr. Subgroup Score Below Prior Year Criteria 2 not Met



#### 2022 Subgroup Cut Score for All Subgroup

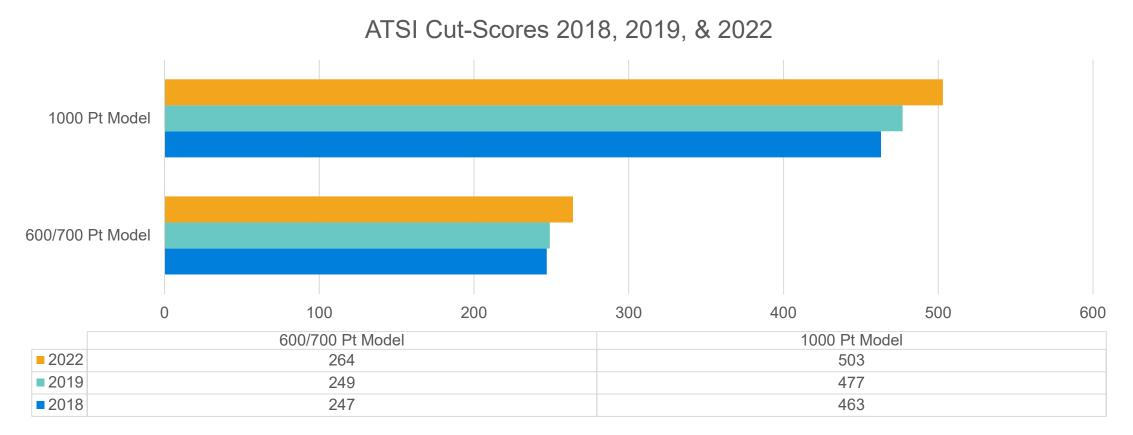


• 1000 Point Schools - 503





#### **3 Years of Subgroup Scores**



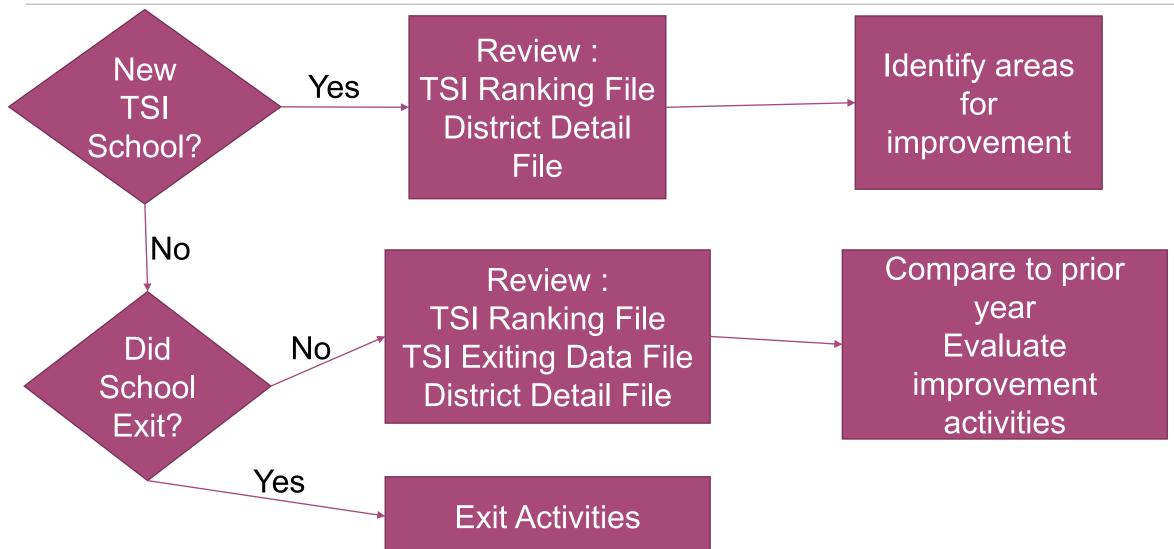
■2022 ■2019 ■2018



# Next Steps

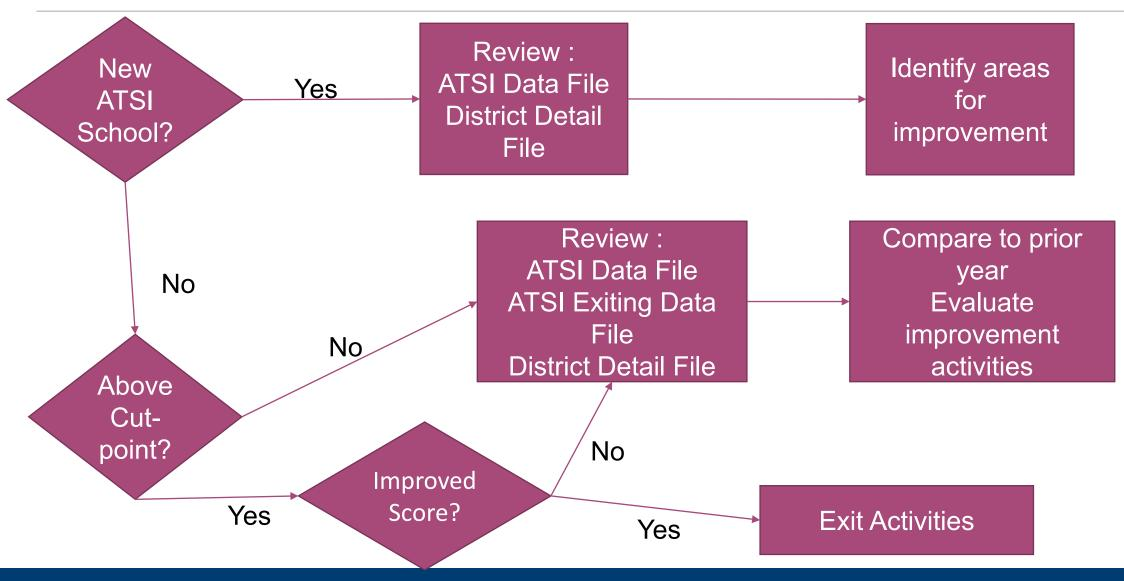


#### **TSI Schools**





#### **ATSI Schools**



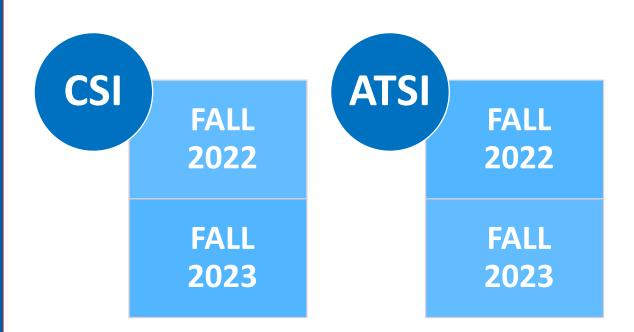


#### What Happens in Fall 2023?

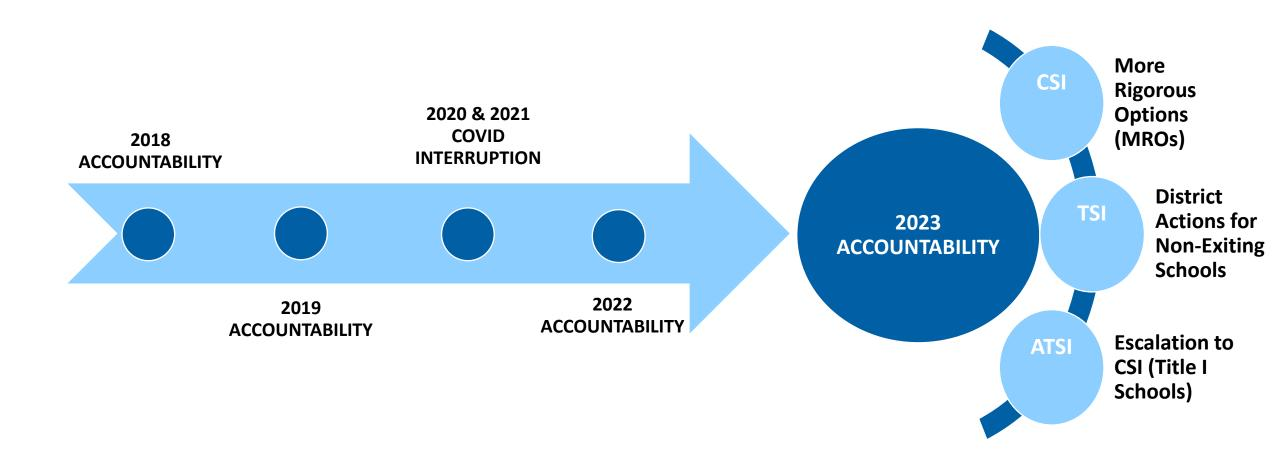
- Schools reidentified in the Fall of 2023
  - CSI Back on Cycle for 3-year identification
  - CSI Required to implement MDE determined More Rigorous Options
  - ATSI Will be identified <u>once</u> every 3 years, but will still be able to exit annually
    - 2022 ATSI Title I schools identified in 2018 and 2019 for the same subgroup(s) will escalate to CSI
    - Newly identified ATSI Title I schools identified in 2022 must exit during the next cycle or will escalate to CSI
  - TSI Will continue to be identified annually



OPPORTUNITIES TO EXIT SCHOOL IMPROVEMENT STATUS









CSI		ATSI	
INITIAL ID YEAR(S)	IMPLEMENT MORE RIGOROUS OPTIONS	INITIAL ID YEAR(S)	IMPLEMENT ATSI TO CSI ESCALATION
2018-2019	2023-2024	2018-2019 & 2019-2020	2023-2024
2022-2023 & 2023-2024	2026-2027	2022-2023 & 2023-2024	2026-2027



# Support, Resources, & Professional Learning



#### School Improvement Roadshows – Revised

November 9, 2022	November 14, 2022	November 16, 2022
Delta State University	MSU Riley Center	Thad Cochran Center – USM
1002 East Bolivar	2200 Fifth Street	Campus (Ballroom 1)
Broom Hall / Baioni	Meridian, MS 39301	118 College Drive #5067
Conference Center		Hattiesburg, MS 39406
Cleveland, MS 38733		
North MS School	Central MS School	South MS School
Improvement Roadshow –	Improvement Roadshow –	Improvement Roadshow –
Cleveland, MS November 9,	Meridian, MS November 14,	Hattiesburg, MS November
2022	2022	<u>16, 2022</u>





#### **Support for Identified Schools**

#### **CSI-** Comprehensive Support and Improvement

- Leadership Coaching (School Leadership)
- Virtual Touchpoints (District School Improvement Facilitator)
- Professional Learning Opportunities
- Funding

#### **TSI & ATSI – Targeted/Additional Targeted Support and Improvement**

- Professional Learning Opportunities
- Funding
- SAR Schools At Risk
  - Professional Learning Opportunities



CSI Schools - Base Allocation Of \$100,000;

*If funding remains:* 

#### TSI and ATSI Schools - A Base Allocation Of \$40,000;

*If funding remains:* 

Funds are Awarded on a Per Pupil Allocation based on Enrollment to All Identified Schools.



#### **Coming Soon**

#### Virtual Data Sessions

- November 29<sup>th</sup> @ 9:00 a.m. ATSI Data Session
- December 6<sup>th</sup> @ 9:00 a.m. TSI Data Session
- December 7<sup>th</sup> @ 9:00 a.m. CSI Data Session

#### • 2023 Winter Mass Conference Session (SI and Accountability)

 January 25, 2023 @ 8:00 a.m. (Office of School Improvement and Accountability) Hilton Hotel,

Jackson, MS





Learn, Lead, Launch - Share your Continuous Improvement Journey at the 2022-2023 MDE School Improvement Convening!



The Mill Conference Center at MS State University 600 Russell Street

Starkville, MS



#### Resources

Supporting Students in Poverty with High-Impact Instructional Strategies





- For educators at ALL levels
- Strategies are program and cost neutral
- Student-centered
- Resources for all teachers regardless
  of experience
- Toolkit
- Toolkit available electronically and printable PDF
- Easy to access and navigate



Specially Designed Anstruction

- GUIDANCE DOCUMENT -----



Exemplary Practices That Benefit Children With Disabilities





#### Resources

• <u>Specially Designed Instruction</u> Guidance Document

• <u>High-Leverage Practices | High-Leverage Practices</u> (highleveragepractices.org)







### Sonja J. Robertson, Ph.D.

Executive Director of School Improvement srobertson@mdek12.org



