Comprehension Is an Outcome, Not a Strategy



Miriam Comans MDE Literacy Coach Katie Williamson MDE Literacy Coach







Mississippi Department of Education

VISION

To create a world-class educational system that gives students the knowledge and skills to be successful in college and the workforce and to flourish as parents and citizens

MISSION

To provide leadership through the development of policy and accountability systems so that all students are prepared to compete in the global community





State Board of Education STRATEGIC PLAN GOALS



ALL Students Proficient and Showing Growth in All Assessed Areas

EVERY School Has Effective Teachers and Leaders





EVERY Student Graduates from High School and is Ready for College and Career

Uses a World-Class Data System to Improve Student Outcomes





EVERY Child Has Access to a High-Quality Early Childhood Program

EVERY School and District is Rated "C" or Higher







Session Norms

Silence your cell phones.

 Please check and/or reply to emails during the scheduled breaks.

Be an active participant.

Do not hesitate to ask questions.





Session Goals

- Affirm knowledge about comprehension.
- Review explicit vocabulary instructional routine.
- Ensure that accuracy and fluency are mastered.
- Support comprehension by building necessary background knowledge.
- Focus attention on critical content.



Activity: Ice Breaker





Comprehension is an OUTCOME



Research

The Simple View of Reading

Word Recognition

The ability to transform print into spoken language



Language Comprehension

The ability to understand spoken language




Reading Comprehension

Figure 6. The Simple View of Reading (Gough & Tunmer, 1986)



Research





Activity: Comprehension

- What is comprehension?
- Go to https://www.menti.com and enter the code 6311 8374.







Comprehension is:



- Comprehension is the ability to understand and critically think about a text.
- It is the purpose of skilled reading.



Comprehending a Passage

A student must be able to read words accurately and fluently to comprehend a passage.

A student must understand the meanings of embedded words to comprehend a passage.

A student must have necessary background knowledge to comprehend a passage.

A student must focus on critical content to comprehend a passage.



Accuracy and Fluency





Research

"Cognitive science has shown beyond doubt that fluent, accurate word recognition is a hallmark of skilled reading along with comprehension."

(Adams, 1990; Rayner et al., 2001) "Poor readers are almost always limited by their inability to use lettersound skills (e.g., phonics skills) to identify unfamiliar words."

(Ehri, 1998, Rack, Snowling, & Olson, 1992) "Many students have little sight vocabulary and fluency.

(Ehri, 2014, Miles & Ehri, 2019; Moats, 2019, Reading Development and Difficulties, 2019)





Read Words Accurately and Fluently

Checklist:



- ✓ Teach foundational skills to ALL students to MASTERY.
- ✓ Teach advanced decoding of multisyllabic words.
- ✓ Provide systematic interventions on foundational skills for struggling students.
- ✓ Pre-teach the pronunciation of unfamiliar words before passage reading (as necessary).

Preteaching Pronunciation of Words























Word Meaning





Research

"Indeed, one of the most enduring findings in reading research is the extent to which students' vocabulary knowledge relates to their reading comprehension." (Osborn & Hiebert, 2004)

"Direct vocabulary instruction has an impressive track record of improving students' background knowledge and comprehension of academic content."

(Marzano, 2001)

"Vocabulary development and reading comprehension are reciprocal."

(Seigneuric & Ehrlich, 2005; Oakhill, Cain, & Elbro, 2019)





Understand the Meaning of Words

Checklist:

- ✓ Use high quality classroom language.
- ✓ Consistently use academic vocabulary.
- ✓ Read narrative and informative read-alouds in the primary grades.
- ✓ Promote wide independent reading.
- ✓ Teach word learning strategies.
- ✓ Explicitly teach critical vocabulary terms.





Effective Vocabulary Instruction

Deliberate word selection

Carefully explained word meanings



McKeown and Beck, 2019 in Reading Development Difficulties



Introduce the word's pronunciation.

Introduce the word's meaning.

- Illustrate the word with examples. (and non-examples when helpful)
- Check students' understanding.



Step 1. Introduce the word's pronunciation.

- Display the word on chart, board, or screen.
- Read the word and have students repeat the word.

If the word is difficult to pronounce or unfamiliar have the students repeat the word multiple times, read the word by parts, or tap and say the parts of the word.



Step 1 Example



- The word is **scowl**. What is the word?
- Tap out the syllables in the word.
- Say the word scowl again.
- Scowl is a noun: a person, place, or thing.



Step 2. Introduce the word's meaning.

 Tell students the explanation or have them read the explanation with you.








Step 2 Example


- A **scowl** is a frown of anger or disapproval on your face.
- > Synonyms: frown, grimace
- > Antonyms: grin, beam



Step 3. Illustrate the word with examples.




- Concrete examples-share an object and/or add a gesture.
- Visual examples-share clip art or draw a picture example.
- Verbal examples-give a sentence or have students share sentences using the new word.





Step 3 Example



 Charlie was told to complete his homework.
 Seeing Mom's scowl,
 Charlie knew he'd done something wrong.



Step 4. Check students' understanding.





Why might a teacher scowl?

Sentence starter:

A teacher might scowl because...



Step 4. Check students' understanding.

Option #2. Have students discern between examples and non-examples.

Tell me scowl or not scowl.

The emperor slammed the door and glanced back with a glare.

scowl



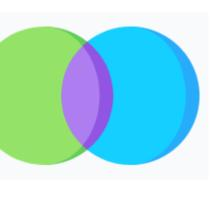
The emperor slammed the door and glanced back with a twinkle in his eye.

not scowl



Step 4. Check students' understanding.

Option #3. Have students compare and contrast vocabulary terms.



Last week we learned the word grimace.

Ones, think how **grimace** and **scowl** are similar.

Twos, think how grimace and scowl are different.



31

Introduce Word Relatives

scowl scowled scowling

- With a **scowl**, the emperor looked at Ma Liang.
- Ma Liang snickered as the emperor scowled furiously at him.
- The emperor's **scowling** face promised ill for Ma Liang's future.



Background Knowledge





Research

"Background knowledge of text has a major impact on whether a reader can comprehend text."

(Anderson & Pearson, 1984, Bransford, Et.al, 1984; Wilson & Anderson, 1986.)

"Across grade levels and reading ability, prior knowledge of subject area and key vocabulary results in higher scores on reading comprehension measures."

(Langer, 1984;Long, et. al, 1989;Stevens,

"The more you know about a topic, the easier it is to read a text, understand it, and retain the information."

(Alexander, Kulikowich, & Schulze, 1994; Shapiro, 2004)





Background Knowledge

General word knowledge

Domain specific knowledge

Broad knowledge in many domains





Activity: Background Knowledge

- Why is background knowledge important?
- Go to http://www.menti.com and enter the code 4986 6544.








Obtaining Critical Background Knowledge

Checklist:

- ✓ Read informative read-alouds in the primary grade including books on the same topic to build knowledge networks.
- ✓ Directly teach science, social studies, and health.
- ✓ Promote wide independent reading.
- ✓ Directly teach critical background knowledge before reading the passage.



Background Knowledge

The Magic Paintbrush

Genre: Fiction - Folktale

Characters

Ma Ling


The teacher

The old man

The emperor

Setting

Ancient China















Background Knowledge: Setting -China












Emperor



- The emperor in China was considered the ruler of China.
- Emperors of China had tremendous power and responsibility.
- The emperor's role is very ceremonial.



Dragon



- Dragons are legendary creatures in Chinese mythology, folklore, and culture.
- Dragons are mostly associated with snake-like forms.
- Dragons represent prosperity, good fortune, good harvest, and abundance to Chinese people.
- The colors on the dragon hold unique symbolism. For example, red represents good fortune.



Gold Coins



- The Chinese gold coin is called the panda.
- These gold coins are issued by the People's Republic of China.
- Chinese gold coins are a symbol of wealth and luck.
- Years ago, the Chinese gold coin was produced with a square hole in the center, which allowed the coins to be threaded on strings for ease of handling.



Activity: Retrieval Practice

 What are some things that you have learned about ancient Chinese culture?

Start by saying:

Here are some things I learned about ancient Chinese culture.

OR

I learned _____ about ancient Chinese culture.





Critical Content





Research

"Executive function is required for comprehending oral and written language." (Cain & Bigrell, 2014)

"Understanding that reading is a complex cognitive activity, dependent on a range of knowledge bases and skills working in coordination with each other to achieve understanding, is foundational to effective instruction." (Oakhill, Cain, & Elbro, 2015)

"Comprehension is the process of simultaneously extracting and constructing meaning through interaction and involvement with written language." (Snow, 2002)





Focus Attention on Critical Content

Checklist:



- ✓ Ask questions on critical content as we read books to students.
- ✓ Ask text-dependent questions as students are reading text.
- ✓ Have students generate questions on passages.
- ✓ Teach text features, both narrative and informative.
- ✓ Use retrieval practices procedures to review content.
- ✓ Have students write in response to passages.

Ask Questions

- Ask questions that are text dependent.
- The text should be the focus.

 Ask questions throughout the reading to guide students to focus on critical content.



Questioning

 Questioning helps students in the moment as well as with future text.

- Stop at natural breaks within the text.
- Question to check for word meaning.
- Utilize scaffolding questions to prepare.





Text Dependent Questions

- The text must be read to create and/or answer questions.
- Text dependent questions are answered from the text.



 Keeps the readers focused within the text instead of outside the text.

 Asking questions outside of the text can reduce concentration and comprehension.



Text Dependent Questions (Cont.)

Once upon a time, long ago in the land of China, there lived a poor boy named Ma Liang. To help earn money for his family, Ma Liang gathered bundles of firewood to sell. But what he really wanted to do, more than anything else in the world, was paint. Ma Liang was so poor, however, that he could not even buy a single paintbrush.(1)

One day, as Ma Liang passed by the village school, he saw the children busily painting pictures. "Please, sir," said Ma Liang to the teacher, "I would like to paint, but I have no brush. Will you loan me one?"

"What!" cried the teacher. "You are only a little beggar boy. Go away!" "I may be poor," said Ma Liang, "but I will learn to paint!" (2)

1. What did Ma Liang really want to do and why could he not do it?

Scaffolding question for #2
Why did the teacher call Ma
Liang a beggar?

2. How did the teacher feel about Ma Liang?



Text Dependent Questions (Cont.)

The next time he went to gather firewood, Ma Liang used a twig to draw birds on the ground. When he came to a stream, he dipped his hand in the water and used his wet finger to draw a fish on the rocks. That night, he used a piece of burned wood to draw animals and flowers.

Everyday Ma Liang found time to make more pictures. People began to notice. "How lifelike the boy's pictures look!" they said. "That bird he has drawn looks as though it's ready to fly away. You can almost hear it sing!" (3)

Ma Liang enjoyed hearing the people's **praise**, but still he thought, "If only I had a paintbrush!" (4)

One night, after Ma Liang had worked hard all day, he fell into a deep sleep. In a dream, he saw an old man with a long, white beard and a kind face. The old man held something in his hand. "Take this," he said to Ma Liang. "It is a magic paintbrush. Use it with care." (5)

- 3. Do people think Ma Liang's pictures are well done? How do you know?
- 4. What does Ma Liang still want?
- 5. What did the old man give to Ma Liang in his dream?



Activity: Text Dependent Questions

When Ma Liang awoke, he found his fingers wrapped around a paintbrush. "Am I still dreaming?" he wondered. Quickly he got up and painted a bird. The picture flapped its wings and flew away! He painted a deer. As soon as he had put the last spot on the animal's coat, it brushed its nose against Ma Liang then ran into the woods.

"It is a magic brush!" said Ma Liang. He ran to where his friends lived. He painted toys for the children. He painted cows and tools for the farmers. He painted bowls full of delicious food for everyone.

Scaffolding question for #6 Is the paintbrush like other paintbrushes, Why not? How is it different? Is Ma Liang drawing good or bad things?

6. Is Ma Liang using his paintbrush for kindness?



Generated Questions

 Teacher and student generated questions should be focused on the narrative or informative components of the text.

Narrative Components	Informative Components	
Title	Topic	
Setting	Details	
Main Character	Sequence	
Problem	Cause and Effect	
Solution	Compare	
Plot	Contrast	



Story Grammar

- Teach students elements of story grammar.
- Story grammar can be used for....
 - Teacher generated questions
 - Student generated questions
 - Retell
 - Summaries
 - Writing Narratives



Story Grammar (Cont.)

- What is the setting of the narrative?
- Who is the main character of the narrative?
- What is the character's problem/conflict/goal?
- What did the character do to resolve the problem?
- What happened in the end?
- What is the theme of the narrative?





Student Generated Questions and Answers 57

Scaffolding with Story Grammar

Question	Answer
Who were the main characters?	Ma Liang
What was the setting of the story?	long ago, in China
What was Ma Liang's problem?	Ma Liang has a magic paintbrush that caused whatever he painted to come to life, but the greedy emperor wanted to use the magic to make himself wealthy



Student Generated Questions

Scaffolding with Story Grammar

Question	Answer
How was the problem solved?	Ma Liang drew what the emperor wanted but also made sure the emperor was trapped on the island with the tree of gold and could not return.
What happened in the end?	Ma Liang was able to use his magic paintbrush to help others.



Summary Writing

- The title of this story is....
- The setting of the story is....
-was the main character of the story.
- In the story, we learned that was....
- His/her main problem/conflict/goal was....
- At first, tried to resolve the problem/conflict/goal by....
- Later, he/she tried to resolve the problem/conflict/goal by....
- In the end, the following happened....





Summary Writing

The title of this story is The Magic Paintbrush. The setting of the story was long ago in the land of China. Ma Liang a young poor boy was the main character of the story. In the story, we learned that Ma Liang wants to paint, but he does not have a paintbrush, and no one will give him a paintbrush. One night Ma Liang dreams that an old man gives him a magical paintbrush. Ma Liang uses his magic paintbrush to draw good things that will help people. Ma Liang's main problem is the emperor who is greedy and wants Ma Liang to draw things that will make him wealthy. At first, Ma Liang tries to resolve the problem by not drawing what the emperor request. However, Ma Liang's paintbrush is taken away and he is placed in jail. The emperor learns that the magic paintbrush only works for Ma Liang so he tells Ma Liang that if he draws what he request, then Ma Liang could have all the wealth and food he wanted. Later, Ma Liang tried to resolve the problem by drawing an island and then drew the emperor in a boat in a stormy ocean. In the end, the following happened the greedy emperor is stranded on the island and Ma Liang continues to use his paintbrush to draw good things that will help people.



Activity: Sentence Expansion

Kernel Sentence: He received a magic paintbrush.

Who: Ma Liang

When: one night

Why: to help others by painting good things that would become real

Expanded Sentence: One night, Ma Liang received a magic paintbrush to help others by painting good things that would become real.



Because But So

because	Tell the reason why	Key words
but	Shows change of direction	Although, while, even though, however, on the other hand
SO	Indicates cause and effect	Consequently, as a result, thus, therefore



Because But So

- Ma Liang wanted a paintbrush because....
- Ma Liang wanted to use his magic paintbrush to help others, but....

Ma Liang decided to use his magic paintbrush for good so....





Because But So

- Ma Liang wanted a paintbrush because he wanted to paint beautiful things. He was given a magic paintbrush that allowed whatever he painted to become real.
- Ma Liang wanted to use his magic paintbrush to help others, but the greedy emperor wants Ma Liang to paint gold to make him wealthy.
- Ma Liang decided to use his magic paintbrush for good so he could help others.



Comprehension Is an Outcome

- Remember comprehension is the outcome, it is not a strategy.
- It takes all parts of the reading rope to reach the ultimate goal of comprehension.
- We want our students to be able to read and comprehend text.



Activity: Start-Stop-Keep






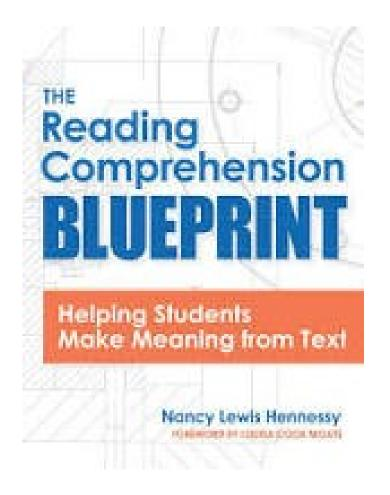
Questions?

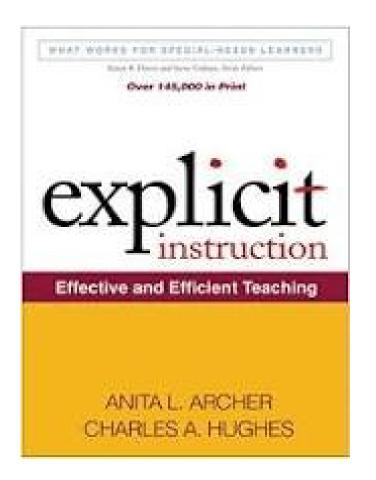




Resources









Resources

- Archer, A., & Hughes, C. (2011). Explicit Instruction: <u>Effective and Efficient Teaching</u>. NY: Guilford Publications.
- CKLA Lessons https://www.coreknowledge.org/curriculum/download-curriculum/
- MPB Classroom TV https://education.mpbonline.org/mpb-classroom-tv/
- The Magic Paintbrush: A Chinese Folktale https://docs.google.com/document/d/1rVo0hK4map35uzxP1AjxhZY-YdGwhlQWTByspwJK6FE/copy



Strong Readers = Strong Leaders



- •Statewide public awareness campaign promotes literacy, particularly among Kindergarten through 5th grade students
- •Campaign aims to equip parents and community members with information and resources to help children become strong readers
- Visit https://strongreadersms.com
 for more information



Miriam Comans

mcomans@mdek12.org

Katie Williamson

kwilliamson@mdek12.org

mdek12.org



