Social Studies 2018 Standards

Social Studies Curriculum

December 6, 2018



Masha Laney, Sally Quong, Ashley Kazery

PDC

Mississippi Department of Education

VISION

To create a world-class educational system that gives students the knowledge and skills to be successful in college and the workforce, and to flourish as parents and citizens

MISSION

To provide leadership through the development of policy and accountability systems so that all students are prepared to compete in the global community



State Board of Education Goals FIVE-YEAR STRATEGIC PLAN FOR 2016-2020

- 1. All Students Proficient and Showing Growth in All Assessed Areas
- Every Student Graduates from High School and is Ready for College and Career
- 3. Every Child Has Access to a High-Quality Early Childhood Program
- 4. Every School Has Effective Teachers and Leaders
- 5. Every Community Effectively Uses a World-Class Data System to Improve Student Outcomes
- 6. Every School and District is Rated "C" or Higher



Session Goals

During this morning session, participants will –

- Review the new social studies curriculum
- Compare the new curriculum to the previous curriculum
- Review best practices for blending the social studies and reading standards.



Session Norms

- Silence your cell phones.
- Do not hesitate to ask questions.
- Be willing to participate with your table group.






Welcome

Identity Map

Discussion Line

https://www.youtube.com/watch?v=jyCMkay9XRY

U.S. History





Welcome



What do you want from the session?



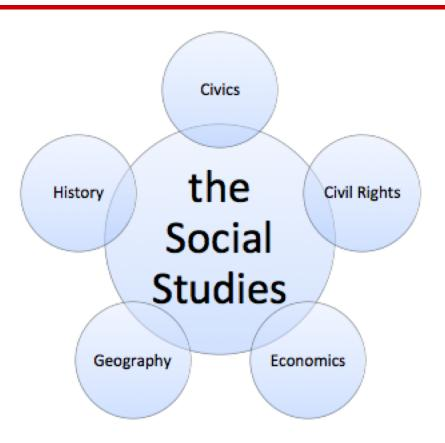


Implementation

- 2018-2019 preview or transition year for new Social Studies curriculum
- SATP assessment will be the same in 2018-2019
- 2019-2020 new curriculum goes live
- 2019-2020 assessment will reflect the new curriculum

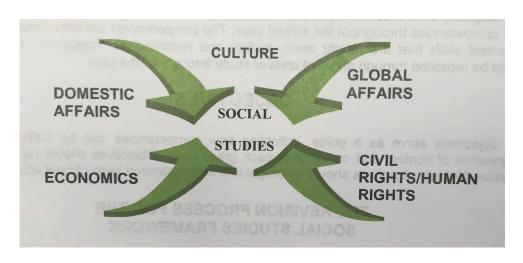


New Curriculum Strands





Old v. New Strands







Sequencing and Organization

Sequencing

Kindergarten First Grade Second Grade Third Grade Fourth Grade Fifth Grade

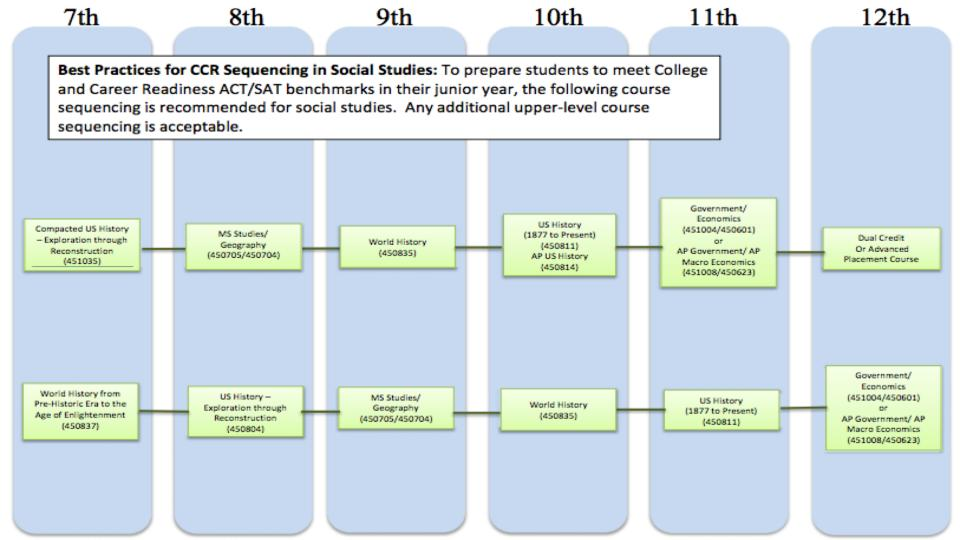
Citizenship at Home and School
Citizenship at School
School and the Community
Local Government
Mississippi Studies and Regions
United States History from Pre-Columbian Era to
American Revolution



Options for Grades 6-9

| Grade Level | OPTION 1 (Course Code) | OPTION 2 (Course Code) | OPTION 3 (Course Code) |
|----------------|--|--|---|
| 6 | Civics and the World | World History from Pre- Historic Era to Age of Enlightenment (450837) | Civics and the World |
| 7 | World History from Pre- Historic Era to Age of Enlightenment (450837) | *Compacted 7 th Grade U.S. History from Exploration to Reconstruction and Citizenship (451035) | World History from Pre-Historic Era to Age of Enlightenment (450837) |
| 8 | U.S. History from Exploration to Reconstruction (450804) | Mississippi Studies (One semester .5 Carnegie Unit) (450705) / *Compacted Introduction to World Geography (451030) (One semester .5 Carnegie Unit) | U.S. History from Exploration to Reconstruction (450804) Option to add Mississippi Studies (450705) (One semester .5 Carnegie Unit) and/or World Geography (One semester .5 Carnegie Unit) |
| 9 | Mississippi Studies (450705) / Introduction to World Geography (450704)/ AP Human Geography (450715) | World History from Age of Enlightenment to Present (450835) | World History from Age of Enlightenment to Present (450835) |





Organization of Document

Grade Level KINDERGARTEN or Course THEME: CITIZENSHIP AT HOME AND SCHOOL Theme or CIVICS Description STANDARD OBJECTIVE(5) CLK.1 Identify characteristics of a good citizen. Examine how individuals play different roles Propose ways on how to be a good citizen at home and in the classroom. and exercise good citizenship. Standards 1. Define citizen, citizenship, rights, and responsibilities. CLK.2 Demonstrate knowledge of how to be a good Name rights and responsibilities of individuals. citizen. Distinguish the difference between rights and responsibilities. identify the role of rules. Explain the role of consequences when rules are not followed. CLK.3 Identify authority figures. Describe the role and responsibilities of Explain the role of an authority figure. authority figures. Determine the responsibilities of authority figures. Explain how all people can play important roles in a community. Strand **ECONOMICS** OBJECTIVE(S) STANDARD

Ensuring a bright future for every child

4 Corners Activity

Read the statement in the left column. Decide if you strongly agree (SA), agree (A), disagree (D), or strongly disagree (SD) with the statement. Circle your response and provide a one or two sentence explanation of your opinion.

| н | М | ۲ | |
|---|---|---|--|
| | | | |
| | | | |

| Stateme | ents | Your Opini | on | | | |
|------------|--|----------------|----|---|----|--|
| Statements | | | | | | |
| 1 | I will have to change my entire way of teaching based on the new curriculum. | SA Explain: | A | D | SD | |
| 1 | Every teacher is a reading/writing teacher. | SA Explain: | Α | D | SD | |
| 1 | l feel confident in my ability to teach my students to analyze primary sources. | SA Explain: | A | D | SD | |
| 1 | The old curriculum does not provide adequate guidance for a novice teacher. | SA Explain: | A | D | SD | |
| | I will need a new textbook to teach this curriculum . | SA Explain: | A | D | SD | |



15 Minute Break





Comparing 2nd grade and 3rd Grade Standards

| | Citizenship at School and in the Community | Citizenship in Local Government |
|----|--|--|
| | CI.2.1 Examine how individuals play different roles and exercise good citizenship in the local community | CI.3.1 Explain how an individual exercises rights and responsibilities within community and local government |
| ** | Objective: Identify different community members and the roles they play. | Objective: Compare and contrast figures of authority and their positions pertaining to upholding civic responsibilities. |

Ensuring a bright future for every child

1

4th-5th Grade

| 4 th Grade | 5 th Grade |
|---------------------------------|--|
| Mississippi Studies and Regions | US History: Pre-Columbian to American Revolution |



6th Grade



| SIXTH GRADE | | | | |
|--|---|--|--|--|
| CIVICS AND THE WORLD | | | | |
| CIVICS | | | | |
| STANDARD | OBJECTIVE(S) | | | |
| CI.6.1 Understand the various roles and expectations of citizens throughout the world and apply that understanding to their role as a citizen of their community, state, and nation. | Determine how citizenship roles vary within different political structures including but not limited to democratic, totalitarian, and monarchical systems. Explore how citizenship roles vary based on the population, size, and geographic position of a state including but not limited to federal, confederate, and unitary systems. Compare and contrast the many forms of citizenship including, but not limited to: responsible financial activity, active and passive participation in government, being aware of important issues and challenges, and the responsible use of resources. Examine basic human rights and liberties that are at the core of American culture and compare those rights to those listed in the Universal Declaration of Human Rights. | | | |
| CI.6.2 Examine the challenges of civic engagement in the contemporary world. | Compare the positive and negative impacts of changing technologies on expanding the role of citizens throughout the world and the challenges posed by new media sources to obtaining reliable information upon which to make decisions. Evaluate how globalization has changed the rights and responsibilities of citizens in relation to economic disparity and equity. Assess how growing concerns about security have impacted civil liberty protections. | | | |
| ECONOMICS | | | | |
| STANDARD | OBJECTIVE(S) | | | |
| E.6.1 Explain the concept of natural resources and how people use and value them. | Explain the difference between a "substance" that occurs in the natural environment and a "resource" that has valuable. Identify and explain the characteristics of renewable and non-renewable resources. Identify the locations and uses of important resources in the contemporary world. | | | |



7th Grade



| SEVENTH GRADE EARLY WORLD HISTORY | | | |
|---|---|--|--|
| | | | |
| STANDARD | OBJECTIVE(S) | | |
| 7.1 Illustrate an understanding of the development of civilization in the Nile River Valley. (Strands: Civics, Civil Rights, Geography, History, Economics) | Inspect how the physical features of Egypt Influenced the development of civilization. Investigate how religion affected the lives of the ancient Egyptians including such aspects as architecture, the afterlife, and mummification. Describe the unique features of ancient Egyptian culture and social class structure. Explain the power structure of the ancient Egyptian government. Determine the significance of the discovery of the Rosetta Stone. Trace the influence of trade on the development of Egypt. | | |
| 7.2 Examine an understanding of the development of civilization in the river valleys of China. (Strands: Civics, Civil Rights, Geography, History, Economics) | Summarize the Influence of geographical features on the development of Ancient China. Compare and contrast the origins, foundational beliefs and spread of Confucianism and Taoism. Describe various aspects of culture, including language, art, architecture, and social class. Explain the evolution of imperial government of China. Discuss the development of the Great Wall. Trace the influence of trade on the development of China. | | |
| 7.3 Demonstrate an understanding of the development of civilization in Indus Valley. (Strands: Civics, Civil Rights, Geography, History, Economics) | Explain the influence of geographical features on the development of Ancient Indus River Valley. Analyze the influence of Hinduism on the Indian culture and social practices. Describe various aspects of culture, including language, art, architecture. Analyze the power held by each class of the Indian caste system. Trace the influence of trade on the development of Indus River Valley. | | |



Comparison of Old and New Curriculum

| Update current pacing guide | Create a pacing guide |
|--|--|
| Look at textbook chaptersfocus on topic and time period. Incorporate new standards and objectives. Divide units according to your school schedule. | Look at textbook chaptersfocus on topic and time period. Implement new standards and objectives. Divide units according to your school schedule. |

Pacing Guide Outline Example

| Chapter or Topic | Standards and Objectives | Approximate Times |
|--------------------------------------|----------------------------|-------------------|
| Chapter 4: Triumph of Industry | US 2.1 US 2.3 US 2.4 | 1 Week |



Troubleshooting

- Questions?
- Problems?
- Concerns?



Door Prizes





Resources

- Resources for Social Studies teachers
- Hope for the future...

On-line resource guide linked to the standards



Summary

This morning we have:

- Reviewed the new social studies curriculum
- Compared the new curriculum to the previous curriculum
- Revised or created pacing guide to represent the new standards



What to Expect

Now that you have explored the new curriculum,

we will...

Examine strategies for cross curricular collaboration.

Work beyond your textbook.

Analyze primary sources.





Masha Laney

U.S. History and Dual Credit U.S. History mlaney@amoryschools.com



Angela Sanders

Retired/ MSE contract worker madisonrocks@cableone.net



Jennifer Nance

Office Director, Career and Technical Ed., Social Studies jennifer.nance@mdek12.org