Toolbox for Literacy Success



mdek12.org

Summeral Newman and Sherry Barnes

MDE Literacy Coaches





State Board of Education STRATEGIC PLAN GOALS



ALL Students Proficient and Showing Growth in All Assessed Areas

EVERY School Has Effective Teachers and Leaders





EVERY Student Graduates from High School and is Ready for College and Career

Uses a World-Class Data System to Improve Student Outcomes





EVERY Child Has Access to a High-Quality Early Childhood Program

EVERY School and District is Rated "C" or Higher







VISION

To create a world-class educational system that gives students the knowledge and skills to be successful in college and the workforce, and to flourish as parents and citizens

MISSION

To provide leadership through the development of policy and accountability systems so that all students are prepared to compete in the global community





- Discuss the components of the literacy kit
- Analyze how the literacy toolbox connects to the Mississippi College and Career Readiness Standards (MSCCRS)
- View kindergarten through 3rd grade standards for reading foundations and language
- Discuss activities/centers that can be conducted utilizing the literacy toolbox
- View resources





Session Norms

- Silence your cell phone.
- Please check and/or reply to emails during the scheduled breaks.
- Be an active participant.
- Do not hesitate to ask questions.
- During hands on activities, please use the gloves available on each of the tables.
- As always, please keep masks pulled up over mouth and nose for safety purposes.



How comfortable are you with using or creating classroom centers?

You can type to access

https://www.menti.com/hicpz4hynr

or use the QR code with your phone camera






Literacy Toolbox





A literacy toolbox can be developed by exploring different ways to enhance a students' literacy skills.



- Practical instructional tools are materials and resources needed to teach.
- Creative teaching ideas are opportunities to improve students' literacy.



Purpose

- Participation- students can apply new skills in centers, small groups, and/or at the teacher-led table
- Communication- students can talk about each task with peers to build knowledge and social skills
- Multi-sensory experience- every activity or task provides a handson approach to student learning





Literacy Toolbox Materials



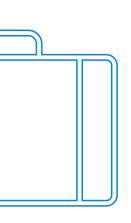


Materials Included:




- Sand timers can be used for various activities among students (sight word fluency, reading fluency, etc.).
- Magnetic Sentence Building Set can be used to build sentences.
- Magnetic Letters or Stamps can help spell and build words.

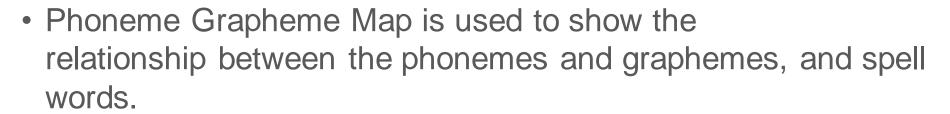




Literacy Toolbox Content

Other Helpful Materials:



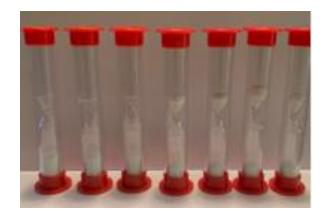


- Rice, Sand, or Dirt are multisensory materials to help promote development and explore students' senses.
- Construction Paper can be used to create books and cut and paste activities.
- Post-It Notes can be used for quick responses to questions.







Literacy Toolbox Materials















Helpful Tips for Organization



 Bins can hold items such as letter tiles, construction paper, card stock, or white boards.



•Jars and containers can be used for magnetic pieces and items needed for sorting and classifying objects.



File folders
 are used to
 file handouts
 or activities
 based on
 standards or
 components.



 Ziploc bags can store paper, center directions, and small or large materials.



• Plastic sleeves/sheet protectors to keep handouts protected.





Standards:



- Ensure that center activities are aligned with Mississippi College and Career Readiness Standards
- Outline expectations for each learning goal and describe ways for students to reach those goals



Kindergarten	1st Grade	2nd Grade	3rd Grade
 RF.K.1b- Recognize that spoken words are represented in written language by specific sequences of letters 	 RF.1.3g- Recognize and read grade- appropriate irregularly spelled words 	 RF.2.3f- Recognize and read grade- appropriate irregu larly spelled words 	 RF.3.3d- Read grade- appropriate irregularly spelled words



Kindergarten	1st Grade	2nd Grade	3rd Grade
L.K.2a- Capitalize the first word in sentence and the pronoun I	grade-appropriate	L.2.2a- Capitalize holidays, product names, and geographic names	L.3.2a- Capitalize appropriate words in titles





- Say it, Build it, Write it- RF.K.1b, RF.1.3g, RF.2.3f, RF.3.3d
- Stamp a Word- RF.K.1, RF.1.3
- Fix it- L.K.2a, L.1.1b, L.1.2a, RF.1.1a, L.2.2a, L.3.2a
- Digging for Letters- RF.K1.d,L.1.1a
- Mix it up- L.K.1j, L.1.1j, L.2.1.f, L.3.1i
- Family Tree- RF.1.3



- I Can Hear You- RF K.3
- Phoneme Grapheme Mapping- RF.K.1b, RF.1.2
- Minute to Win It- RF.___.4b (Can be adapted to any grade level)
- Person, Place, or Thing- L.K.5a, L.1.5a
- Switch- L.2.1a and c
- Does It Agree and Wrap it up- L.1.1c, L.3.1f





Routine

- Read the word on the board.
- Build the word with magnetic letters.
- Write the word.
- Read the word to a partner.

Materials: Magnetic Letters, White board, Dry Erase Marker

Standards Addressed: RF.K.1b, RF.1.3g, RF.2.3f, RF.3.3d



Stamp a Word

Name:	Date:
-------	-------

Write the word	Stamp the word
	I .

Routine


- Read a word.
- Write the word.
- Stamp the word.

Materials: Stamp set, lowercase alphabet

Standards Addressed: RF.K.1, RF.1.3



Fix It



Routine

- Read the sentence.
- Identify the mistakes.
- Use letter stamps to edit mistakes.

Material: Capital Letter Stamps, Sentence Strips

Standards Addressed:

L.K.2a,L.1.1b,L.1.2a,RF.1.1a,L.2.2a,L .3.2a



Digging for Letters

Routine

- Dig for the letter____.
- Say the letter_.
- Place letter on magnetic board.
- Write the letter.

Materials:

- Magnetic Letters or Stamps, White Board, Dry Erase Markers
- Rice, Sand, or Dirt

Standard Addresed: RF.K1.d, L.1.1a







Activity: Table Talk

 How would you adapt the "Digging for Letters" activity in your classroom?

Create an anchor chart outlining the steps to implement your

adapted routine.







Mix it Up

Routine

- Unscramble the sentence with your partner.
- Write the correct sentence on the white board.

Materials: Magnetic Sentence Building Set, White Board, Dry Erase Marker

Standards Addressed: L.k.1j,L.1.1j,L.2.1.f,L.3.1i





Family Tree



- Choose a word family cube.
- Change the initial cube to create words using the reading rods.
- Draw a tree on construction paper and create leaves based on words created.

Materials:

 Reading Rods, Construction Paper, Markers

Standard Addressed: RF.1.3






I Can Hear You



- Choose three to four felt squares.
- Tap the felt squares every time you hear a sound.
- One square represents one sound.
- Glide your finger under the felt squares after tapping out the sounds and then say the whole word.

Materials: felt squares

Standard Addressed: RF K.2





Phoneme- Grapheme Mapping


Routine:

- Say a word out loud.
- Segment each phoneme in each box using a post-it note.
- Replace the post-it note with the letter(s) for the grapheme.
- Write the word and then read it.

Materials:

 Sheet Protector, Phoneme Grapheme Mapping Handout, Post-it Notes, Dry Erase Marker


Standard Addressed: RF.K.1,RF.1.2/3





Activity: Phoneme Grapheme Mapping

 Using the Phoneme Grapheme Map and materials at your table, complete the Phoneme Grapheme Map with guidance from your presenter.





Minute to Win It

Routine

 Name each letter of the alphabet, match upper and lowercase letters, say sight words, or read fluency phrases before the timer runs out.

Materials: Timers, reading material Standards Addressed: RF.__.4b (Can be adapted to any grade level)





Person, Place, or Thing



Routine

- Choose a green noun tile.
- Sort each tile under person, place, or thing on the handout.
- Produce a sentence with each type of noun.

Materials:

 Magnetic Sentence Building Set, Noun Sort Handout

Standards Addressed:

L.K.5a,L.1.5a



Wrap It Up



Routine

- Read each sentence.
- Use magnetic punctation to complete each sentence.
- Create one declarative, interrogative, imperative and exclamatory sentence.


Materials:

 White punctuation from the Magnetic Sentence Building Set

Standards Addressed: L.1.2b and c, RF.1.1, L.2.2a,b,c,L.3.2b,c,d



• Look at each sentence strip on your table. Work with your table partner and use the white magnetic punctuation to complete each sentence.





Switch


Routine

- Read the sentence.
- Replace the nouns (green) with the correct pronouns (light green) in the sentence.
- Create your own sentence using nouns.
- Have your partner replace nouns with pronouns.

Materials:

 Magnetic Sentence Building Set (nouns green and pronouns light green)

Standards Addressed: L.2.1a and c





Does It Agree?


Routine

- With your partner, build sentence(s) with singular and plural nouns.
- Discuss if the verb agrees with each noun.
- Write the correct sentence(s).

Materials:

 Magnetic Sentence Building Set (nounsgreen, pronouns-light green, verbs-yellow, adjectives and articles red, and punctuation white)

Standards Addressed: L.1.1c,L.3.1f






• Using the sentence building cards at your table, create sentences where the subject and verbs agree.





Key Takeaways



- Be organized
- Supplement material as needed
- Engage the learner
- Connect activities to MSCCRS







 All activities above were either taken directly from or adapted from the sites and books below.

www.momto2poshlildivas.com

- Moats, L., & Tolman, C. A. (2019). *LETRS 3rd Edition: Language essentials for teachers of reading and spelling*. Boston, MA: Sopris West.
- Learning with Magnetic Sentence Building Tiles
- Great website for downloadable phonics activities - https://www.havefunteaching.com/resources/browse/product_c at/phonics+activities/





Statewide public awareness campaign promotes literacy, particularly among PreK-3 students Campaign aims to equip parents and community members with information and resources to help children become strong readers

Visit strongreadersms.com for more information!





Sherry Barnes Summeral Newman

MDE Literacy Coaches

sbarnes@mdek12.org

summeral.newman@mdek12.org



mdek12.org



