

Mississippi Department of Education

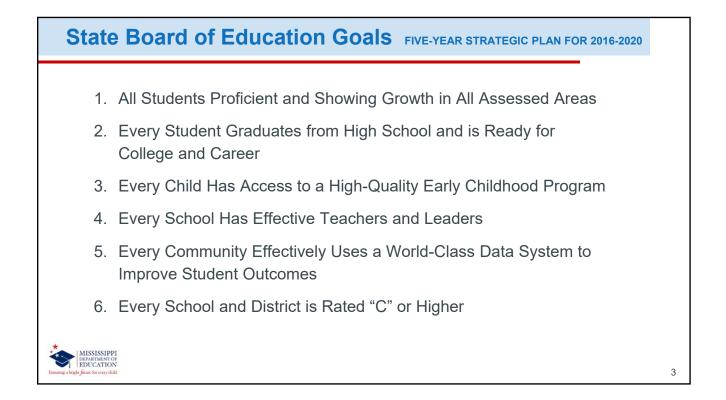
VISION-

To create a world-class educational system that gives students the knowledge and skills to be successful in college and the workforce, and to flourish as parents and citizens

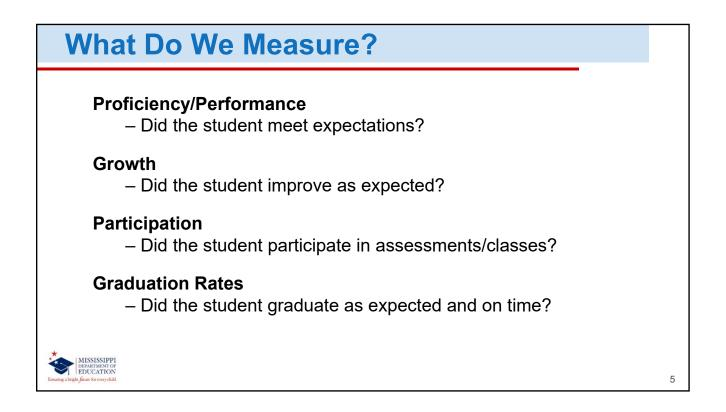
MISSION

To provide leadership through the development of policy and accountability systems so that all students are prepared to compete in the global community









Annual Subject Area Assessments

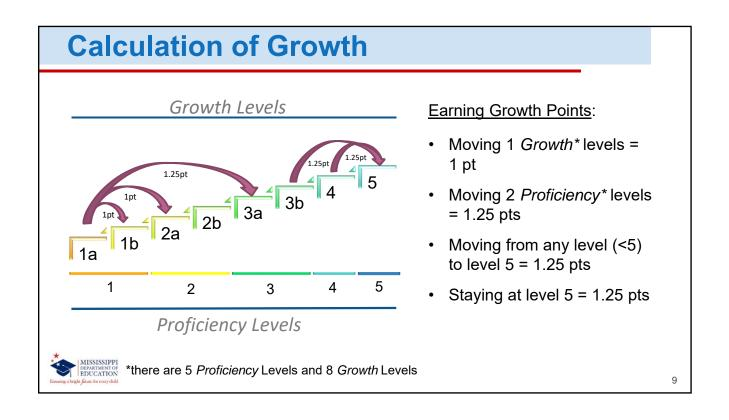
- Assessments used to measure proficiency and growth include:
 - Grade-level (3-8) assessments in Reading/Language Arts
 - Grade-level (3-8) assessments in Mathematics
 - High School-level assessment in English II
 - High School-level assessments in Algebra I
 - Alternate Assessment (3-8 and High School) in Reading
 - Alternate Assessment (3-8 and High School) in Mathematics
- Proficiency (not growth) is measured in Grades 5 and 8 Science, Biology I and U.S. History assessments.



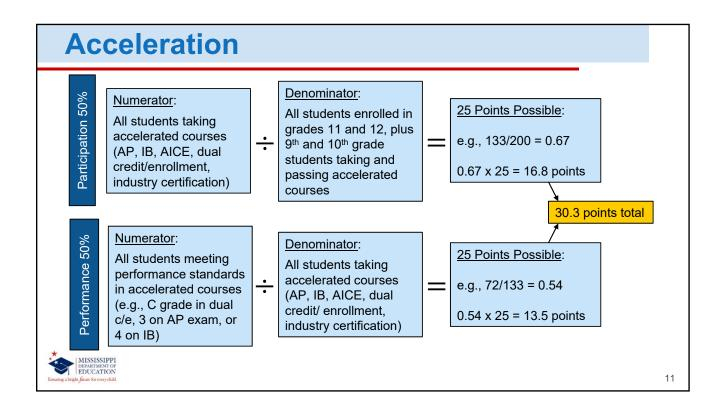
6

Accounta	bility Points fo	or Elementary	/Middle – 700	Points	
	Reading	Math	Science		
	Proficiency (100 pts.)	Proficiency (100 pts.)	Proficiency (100 pts.)		
	Growth All Students (100 pts.)	Growth All Students (100 pts.)			
	Growth Lowest 25% (100 pts.)	Growth Lowest 25% (100 pts.)			
	Participation is measured in all components				
MISSISSIPPI DEPARTMENT OF EDUCATION Ensuring a bright, fature for every child					

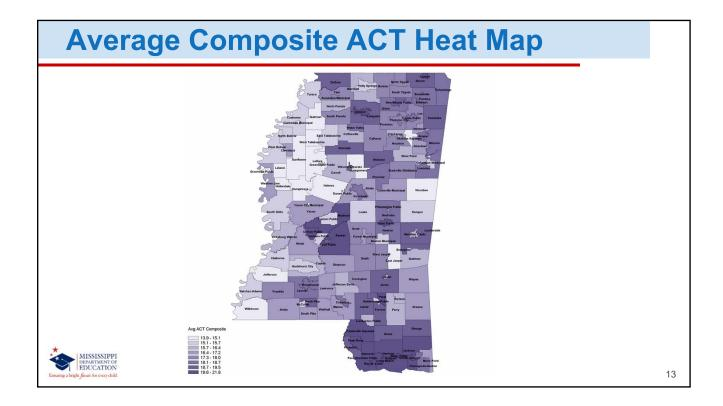
Reading	Math	Other Subjects	Graduation 4 year	Acceleration	College & Career Readiness
Proficiency (100 pts.)	Proficiency (100 pts.)	Science Proficiency (50 pts.)	4-Year Cohort Rate (200 pts.)	Performance (25 pts.)	ACT Math Performance (25 pts.)
Growth All Students (100 pts.)	Growth All Students (100 pts.)	U.S. History Proficiency (50 pts.)		Participation (25 pts.)	ACT Reading or English Performance (25 pts.)
Growth Lowest 25% (100 pts.)	Growth Lowest 25% (100 pts.)				



Growth	Weightin	g		
	First Year Proficiency Level	Level Needed in Year Two to Earn Growth	Level Needed to Earn Weighted Growth	
	Advanced		Advanced 1.25 (<i>new</i>)	
	Proficient	Proficient (1.0)	Advanced (1.25)	
	Top Half of Pass	Proficient (1.0)	Advanced (1.25)	
	Bottom of Pass	Top Half of Pass or Proficient (1.0)	Advanced (1.25)	
	Top Half of Basic	Pass (1.0)	Proficient or Advanced (1.25)	
	Bottom Half of Basic	Top Half of Basic <u>or</u> Pass (1.0)	Proficient or Advanced (1.25)	
	Top Half of Minimal	Basic (top <u>or</u> bottom) (1.0)	Pass, Proficient, or Advanced (1.25)	
MISSISSIPPI DEPARTMENT OF	Bottom Half of Minimal	Top Half of Minimal or Basic (top <u>or</u> bottom) (1.0)	Pass, Proficient, or Advanced (1.25)	
MISSISSIPPI DEPARTMENT OF EDUCATION nsuring a bright future for every child		bottom) (1.0)	Advanced (1.20)	



CCR (from ACT) includes: 50% English or Reading; + 50% Math	Numerator: All students meeting ACT benchmarks (18 in English or 22 in Reading; 22 in Math)	 <u>Denominator</u>: All students from Senior Snapshot who participated in ACT (both statewide and non-state administration) 	Example: School A has 40 students who participated in ACT; 34 met English/ Reading and 30 met Math benchmarks. English/Reading (25 points): $34/40 = 0.85 \times 25 = 21.25$ Math (25 points): $30/40 = 0.75 \times 25 = 18.75$ 21.3 + 18.8 = 40 points total
---	--	--	--



Graduation and Completion Rates


In accordance with 34 C.F.R. 200.19(b) and MS Code Ann. 37-17-6, graduation rates are calculated following the four-year adjusted cohort method.

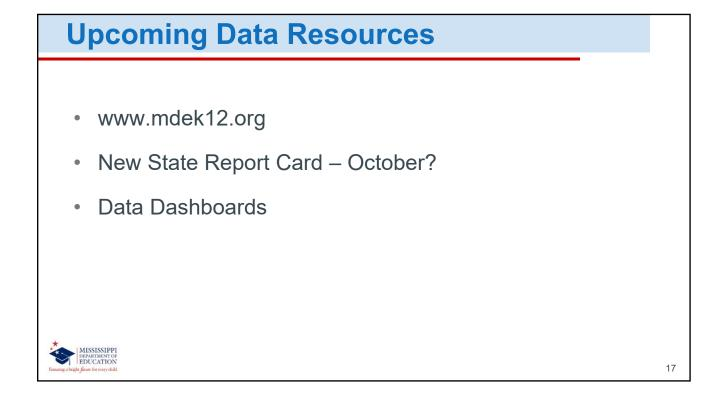
- Four-Year Cohort: a group of students who enter 9th grade in MS for the first time, adjusted for students transferring into and out of the cohort, and are expected to graduate within four years
- Graduate: a student receiving a standard high school diploma in four years
- **Completer**: a student receiving an occupational diploma, certificate of attendance, or GED within the district
- **Still Enrolled**: a student still enrolled as September 1 of the year after the cohort's expected completion date
- **Dropout**: a student who leaves school during the cohort period without a diploma or certificate from the district

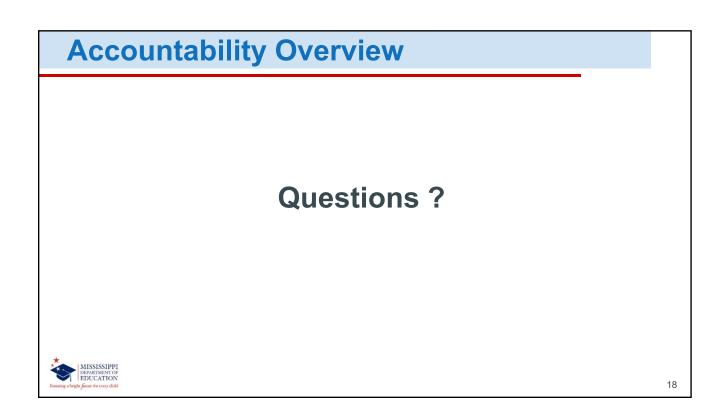


14

Performance Level Cut Scores for 2016-2017 and Forward				
Grade	Districts	700 Point Schools	1,000 Point Schools	
А	668	442	787	
В	599	377	679	
С	536	328	612	
D	489	269	547	
F	< 489	< 269	< 547	
MISSISSIPPI DEDURTMENT OF EDUCATION ag a leigh funct for every dial				







Contact Information

C. Alan Burrow, Director Office of District and School Performance (601) 359-3514 <u>aburrow@mdek12.org</u>

Anna Furniss, Director of Data Analytics Office of District and School Performance (601) 359-1060 afurniss@mdek12.org

