Professional Growth System Training

Administrator Training for Principal Observers

Summer/Fall 2018



Office of Teaching and Leading

Division of Educator Effectiveness

VISION

To create a world-class educational system that gives students the knowledge and skills to be successful in college and the workforce, and to flourish as parents and citizens

MISSION-

To provide leadership through the development of policy and accountability systems so that all students are prepared to compete in the global community



State Board of Education Goals FIVE-YEAR STRATEGIC PLAN FOR 2016-2020

- 1. All Students Proficient and Showing Growth in All Assessed Areas
- 2. Every Student Graduates from High School and Is Ready for College and Career
- 3. Every Child Has Access to a High-Quality Early Childhood Program
- 4. Every School Has Effective Teachers and Leaders
- 5. Every Community Effectively Uses a World-Class Data System to Improve Student Outcomes
- 6. Every School and District Is Rated "C" or Higher





Share a piece of feedback you received <u>as a teacher</u> <u>and as a new leader</u> that helped shape your practice.





Administrator Professional Growth System











Administrator

Growth Rubric



Overview – Administrator Growth Rubric



Focusing Feedback Planning and Delivering Feedback



A minimum of <u>two</u> site visits (<u>three</u> or more preferred) during the school year is required.

Principals and assistant principals will be observed using the Administrator Growth Rubric.

Based on their roles, assistant principals can be exempt from up to 5 standards.



Theory of Action





Administrator Growth Rubric



The Administrator Growth Rubric was adapted from New Leaders.



Members of the Steering Committee who Adapted the Rubric



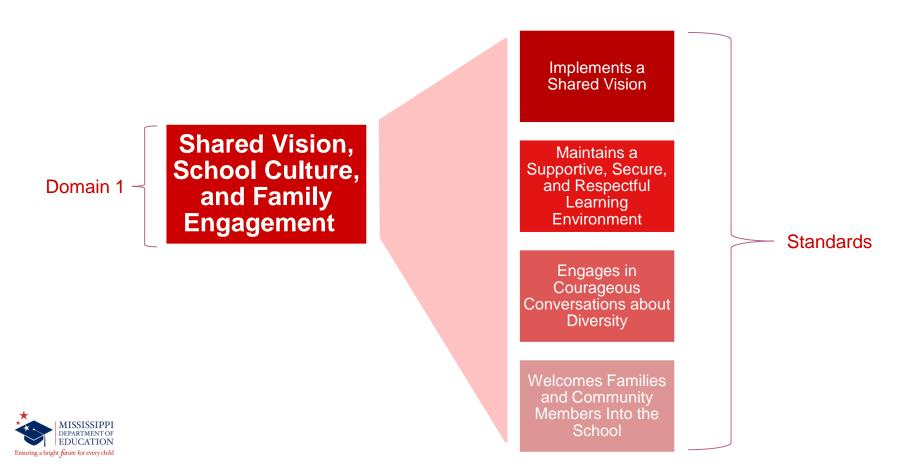
Domains of the Administrator Growth Rubric



Strategic Planning & Systems Personal Leadership & Growth



Standards of the Administrator Growth Rubric



Examples of Evidence

Domain I: Shared Vision, School Culture, and Family Engagement

Administrator Growth Rubric

	4	3	2	1	Examples of Evidence
1. Implements a shared vision	Fully develops and implements a schoolwide vision that is adopted and embraced by the school and community	Immements a schoolwide vision that is adopted and embraced by some of the members of the school and community	Communicates vision to the school and community but implementation is not clearly evident	Does not or ineffectively communicates and implements the vision	Documentation of vision and efforts to communicate vision are evident Written values and beliefs reflecting high expectations for all students are publically visible
	Builds the capacity of the staff to ensure all instructional strategies and decisions support the vision	Works with the leadership team to implement effective instructional strategies to achieve the vision	Adequately implements instructional strategies that align to the vision	Makes little or no connection between instructional strategies and the vision	 School vision includes a focus on student academic achievement and the social, intellectual, and emotional development School vision is clearly articulated and understood by all staff
	Documents processes that ensure all decisions are aligned to and support the vision	Makes decisions aligned to and in support of the vision	Demonstrates some consideration of vision in decision-making	Makes decisions without consideration of the vision	 Documentation of decision-making processes is available that aligns to the vision Alignment of school goals, instructional program, and vision is visible
		Indicators			



Levels of Practice

Level 4

- Empowering Staff & Leadership Team
- Implements systems to get results



- Effective Leadership
- Demonstrates a skilled level of performance



Level 2

• Attempts at effective practices, but inconsistent or limited results



Digging Into the Rubric

Domain I: Shared Vision, School Culture, and Family Engagement

Administrator Growth Rubric

	4	3	2	1	Examples of Evidence
1. Implements a shared vision	Fully develops and implements a schoolwide vision that is adopted and embraced by the school and community	Implements a schoolwide vision that is adopted and embraced by some of the members of the school and community	Communicates vision to the school and community but implementation is not clearly evident	Does not or ineffectively communicates and implements the vision	Documentation of vision and efforts to communicate vision are evident Written values and beliefs reflecting high expectations for all students are publically visible
Indicators	Builds the capacity of the staff to ensure all instructional strategies and decisions support the vision	Works with the leadership team to implement effective instructional strategies to achieve the vision	Adequately implements instructional strategies that align to the vision	Makes little or no connection between instructional strategies and the vision	 School vision includes a focus on student academic achievement and the social, intellectual, and emotional development School vision is clearly articulated and understood by all staff
	Documents processes that ensure all decisions are aligned to and support the vision	Makes decisions aligned to and in support of the vision	Demonstrates some consideration of vision in decision-making	Makes decisions without consideration of the vision	Documentation of decision-making processes is available that aligns to the vision Alignment of school goals, instructional program, and vision is visible

What do Level 3 practices really look and sound like?



Sample Analysis of Standard 1

Level 3

- For Level 3 practice, the vision provides a roadmap for the school's direction and a framework for offering students the best possible education. The vision is obvious to the staff and community because efforts to share it are purposeful. Any actions undertaken by the school leadership team are checked against the statement 'If we take this action, will it contribute to our vision?'
- For Level 3 practice, implementation of the vision actively involves stakeholders. Teachers and students not only know and understand the vision, but they are also committed to its implementation and success.



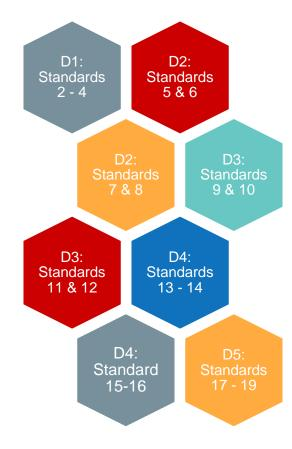
Scoping out the Standards



 What practices are being measured at Level 3? What would you see and hear during a school site visit that is evidence of Level 3 leadership practice?



Unpacking the Standards



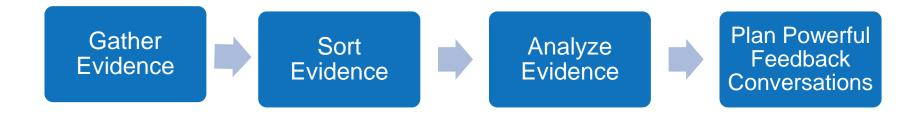


Break





The Administrator Observation Process





Evidence



Gathering Evidence





Evidence Collection Sheet



MISSISSIPPI EDUCATOR & ADMINISTRATOR PROFESSIONAL GROWTH SYSTEM

ADMINISTRATOR GROWTH RUBRIC Evidence Collection Sheet

1-Rarety effective 2=Attempts effective practice, but limited or inconsistent results 3=Effective leadership; demonstrates a skilled level of performance 4=Advanced leadership practices; sustainable systems implemented

LEGEND

Note: Enter the ratings for each standard into the spreadsheet located on your district's <u>Sharepoint</u> folder.

Administrator Name:	Date of Observation:	Date of Post-Observation Meeting:
District & School:	Observer Name or Signature:	

Standard	Collection of Evidence (Description)	Rating (1-4)			
DOMAIN I: SHARED VISION, SCHOOL CULTURE, AND FAMILY ENGAGEMENT					
1. Implements a shared vision					
2. Maintains a supportive, secure, and respectful learning environment					
3. Engages in courageous conversations					

NOTE: PGS submissions are due JUNE 30TH of each year.



Gathering Evidence (Partner Activity)

A new principal at Crocodile Dundee Middle School and her superintendent have a scheduled a 20-minute formal observation.

Upon entering the building, the superintendent is stunned to see that 25 students have been demanding to see the principal, citing that they have several teachers in which they feel are unethical and behaving in an inappropriate way.

Questions to Ponder:

- 1. Should the superintendent proceed with the scheduled observation or reschedule? Explain your answer.
- 2. Is the superintendent able to collect evidence based on the situation with the students? If so, from which domain and standard would the evidence be collected? Explain.





Non-judgmental

- Doesn't represent what we would have done
- Makes no statement of quality

Specific

 Details are unique to a particular classroom or meeting



Evidence Grounds Feedback Conversations

"Evidence is what grounds agreement on the quality of practice, as well as the conversation about how to improve...quality observation depends on quality evidence." (p. 128) Leverage Leadership





Partner Talk: Fix This Evidence

- 1. Most teachers were engaged in the meeting.
- 2. The principal didn't tell the parent to take more responsibility for the situation.
- 3. The AP had high expectations for the teacher.





Conducting Effective Site Visits

Make a Site Plan

 Identify the types of environments you want to observe.

Collect Written Evidence

 Take sufficient and specific notes.

Sort Evidence Immediately

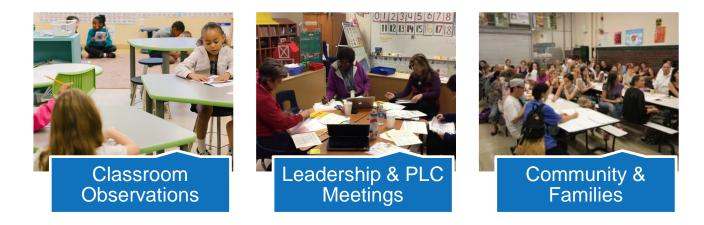
 If possible, sort on same the day.

Share Feedback & Supports

 Prioritize time to share feedback and develop supports for the leader.

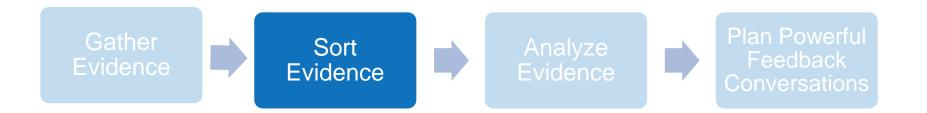


Critical Contexts for Collecting Evidence





Sorting Evidence





Classroom Observations



Sample Rubric Practices You May See:

- Leader's Expectations for Instruction
- Classroom Culture
- Routines & Procedures
- Social & Emotional Supports
- Cultural Responsiveness in Instruction
- Rigor of Instruction
- Personalization of Instruction to Students' Needs
- Quality of Instructional Feedback
- Evidence of Impact of Professional Learning



Best Practices: Classrooms



Best Practices—Classroom Observations:

- Review the leader's observation tracker
- Consider if instruction is at the appropriate level of rigor for standard
- Compare observation to lesson plans
- Analyze student work
- Focus on coaching the leader, not the teacher





Leadership & PLC Meetings



Sample Rubric Practices You May See:

- Communication of School Vision
- Focus on Equity
- Curriculum Supports
- Emphasis on Data to Inform Instruction
- Quality of Feedback & Coaching
- Distribution of Leadership
- Staff Voice in Strategic Planning
- Use of Progress Monitoring
- Alignment of Resources to Vision



Communities & Families



Sample Rubric Practices You May See:

- Communication of School Vision
- Focus on Equity
- Relationships with Families
- Self-Awareness
- Quality of Communication with Stakeholders



Best Practices for Staff & Parent Meetings



Leadership & PLC Meetings



Community & Parent Consider Appendix D for tips on PLCs.

Read your assigned section & share out something that resonates for you. Add one tip of your own.

10 Min




Lunch





Gathering, Sorting, & Analyzing Evidence





Case Study Profile



Welcome to Winfrey Elementary



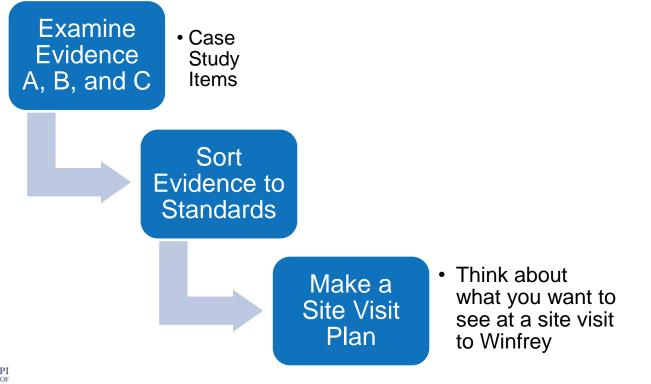
Principal Profile – Ms. Rojas

Ms. Rojas is the principal of Winfrey Elementary School.

Ms. Rojas' principal profile includes the following:

- Evidence A: School Improvement Plan Executive Summary
- Evidence B: School Survey Results
- Evidence C: Email to Superintendent about Problem of Practice
- Evidence D: 4th Grade Team PD Goals: Spring
- Evidence E: Grade Team Leader Meeting Notes
- Evidence F: PTA Meeting Notes



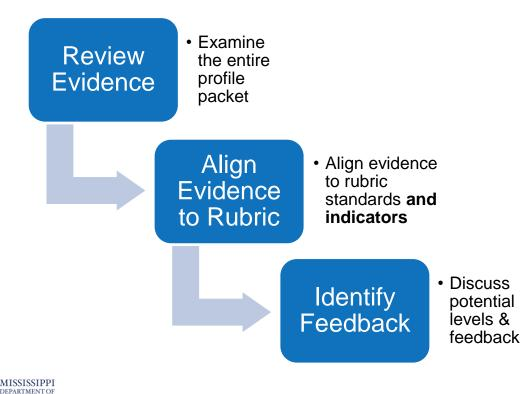






EDUCATION

Ensuring a bright future for every child





Sharing our Reflections

- Which areas did you identify for feedback?
- What evidence supports your choice?





Quick Break



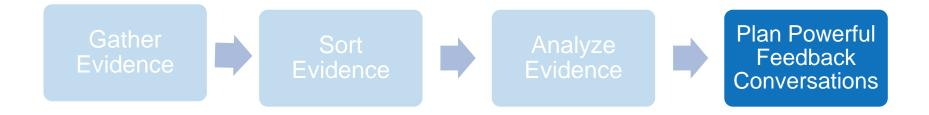




Feedback Conversations



Planning Powerful Feedback Conversations





The Power of Feedback

Goals and feedback are a critical part of improvement.





Let's talk about what we know about effective feedback.

With a partner, **identify five characteristics that make feedback effective.**

Put a star by the ones that you need to strengthen.





Best Practices for Leaders



- Seek an invitation for feedback.
- Compare planned outcomes (intentions) with actual outcomes (actions & results).
- Leaders at different points in their careers need different types of feedback.



Addressing Feedback Misconceptions



The feedback sandwich is confusing.


Feelings aren't a dealbreaker.

Be ready to take the wheel.



Seek the Small Improvement

"When you improve a little each day, eventually big things occur.... Not tomorrow, not the next day, but eventually a big gain is made. Don't look for the big, quick improvement. Seek the small improvement one day at a time. That's the only way it happens —and when it happens, it lasts."





How Do We Focus Our Feedback?









Highest leverage

Clear & Observable

Bite-Sized

Timely

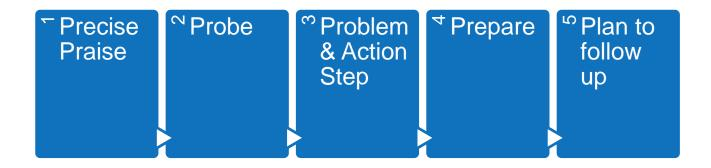


High-Leverage Feedback for Leaders

(1)	Use Data to Drive Instruction	Standard 7
2	Observe and Provide High-Quality Feedback	Standard 9
3	Strengthen Instructional Planning	Standard 6
4	Ensure Effective PD	Standard 10
5	Create a Strong Student Culture	Standard 3
6	Build a Strong Staff	Standard 11
\bigcirc	Develop an Instructional Leadership Team	Standard 12



One Approach to the Feedback Conversation





Practice Developing a Plan



With a partner, develop a plan for a feedback conversation.





Delivering Feedback





End of Training

Question/Comments





Office of Teaching and Leading

Division of Educator Effectiveness 601-359-3631 profgrowth@mdek12.org